IPCC recent findings

on climate change and agriculture

Professor Jean-Pascal van Ypersele IPCC Vice-chair

@JPvanYpersele on Twitter

SBSTA Workshop on the current state of scientific knowledge on how to enhance the adaptation of agriculture to climate change impacts while promoting rural development 12 November 2013 - Warsaw, Poland IDCC Thanks to the Belgian Federal Science Policy INTERGOVERNMENTAL PANEL ON Climate change GM

Recent/Coming IPCC Products

- 2011: Special report on Renewable Energy Sources and Climate Change Mitigation
- 2011: Special Report on Managing the Risks of Extreme Events and Disasters to Advance Climate Change Adaptation
- 2013: AR5 WGI report (physical science)
- 2014: AR5 WGII (Impacts & Adaptation); WGIII (Mitigation), Synthesis Report
- All available on www.ipcc.ch

Impacts from weather and climate events depend on:



nature and severity of event



vulnerability

exposure



INTERGOVERNMENTAL PANEL ON CLIMATE CHANGE

SREX: some key findings on extremes events and agriculture

- Extreme events will have greater impacts on sectors with closer links to climate, such as water, agriculture and food security, forestry, health, and tourism [p.16, 235]
- Agriculture is an economic sector exposed and vulnerable to climate extremes. The economies of many developing countries rely heavily on agriculture, dominated by small-scale and subsistence farming, and livelihoods in this sector are especially exposed to climate extremes. ... [p.235]

IPCC, SREX, 2012



SREX: some key findings on extremes events and agriculture

- Food security is linked to our ability to adapt agricultural systems to extreme events using our understanding of the complex system of production, logistics, utilization of the produce, and the socioeconomic structure of the community.
- The spatial variability and context sensitivity of each of these factors points to the value of downscaled scenarios of climate change and extreme events.



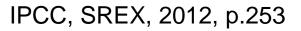
IPCC, SREX, 2012, p.259

SREX: some key findings on extremes events and agriculture in Africa (1)

Climate extremes exert a significant control on the day-to-day economic development of Africa, particularly in traditional rain-fed agriculture and pastoralism, and water resources, at all scales.

Floods and droughts can cause major human and environmental impacts on and disruptions to the economies of African countries, thus exacerbating vulnerability





SREX: some key findings on extremes events and agriculture in Asia

Temperature Extremes \rightarrow Agriculture is affected directly by temperature extremes. For example, rice, the staple food in many parts of Asia, is adversely affected by extremely high temperature, especially prior to or during critical pollination phases

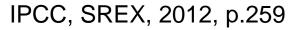


IPCC, SREX, 2012, p.255

SREX: some key findings on extremes events and agriculture in North America

- **Inland Flooding** \rightarrow flooding has important negative impacts on a variety of economic sectors including transportation and agriculture.
- Heavy precipitation and field flooding in agricultural systems delays spring planting, increases soil compaction, and causes crop losses through anoxia and root diseases; variation in precipitation is responsible for the majority of the crop losses



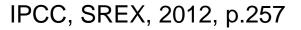


SREX: some key findings on extremes events and agriculture in Oceania

- **Droughts** \rightarrow New Zealand has a high level of economic dependence on agriculture, and drought can cause significant disruption for this industry.
- The 1997-1998 El Niño resulted in severe drought conditions across large areas of New Zealand with losses estimated at NZ\$ 750 million (2006 values) or 0.9% of GDP (OCDESC, 2007).
- Severe drought in two consecutive summers, 2007-2009, affected a large area of New Zealand and caused onfarm net income to drop by NZ\$ 1.9 billion (Butcher and Ford, 2009). IPCC, SREX, 2012, p.261

SREX: Extraordinary Heat Wave in Europe, Summer 2003

- The extraordinarily severe heat wave over large parts of the European continent in the summer of 2003 produced record-breaking temperatures particularly during June and August.
- The (uninsured) economic **losses for the agriculture** sector in the European Union were estimated at \in 13 billion (Sénat, 2004). A record drop in crop yield of 36% occurred in Italy for maize grown in the Po valley, where extremely high temperatures prevailed (Ciais et al., 2005)



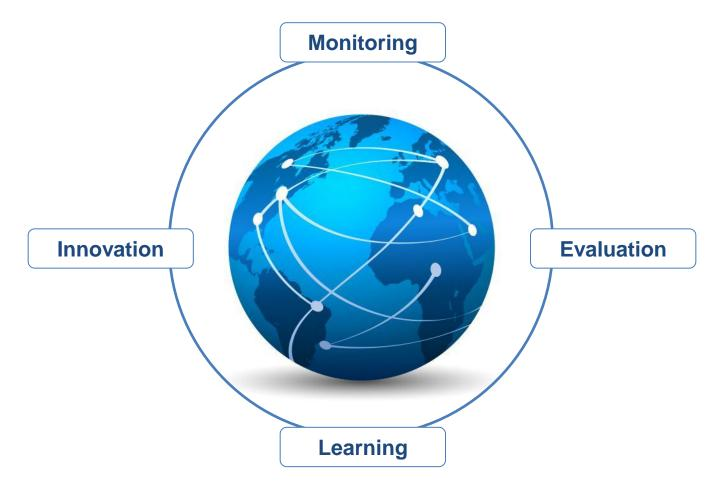


Effective risk management and adaptation are tailored to local and regional needs and circumstances

- changes in climate extremes vary across regions
- each region has unique vulnerabilities and exposure to hazards
- effective risk management and adaptation address the factors contributing to exposure and vulnerability



Managing risks of disasters in a changing climate benefits from an iterative process



Learning-by-doing and low-regrets actions can help reduce risks now and also promote future adaptation There are strategies that can help manage disaster risk now and also help improve people's livelihoods and well-being



The most effective strategies offer development benefits in the relatively near term and reduce vulnerability over the longer term

Managing the risks: drought in the context of food security in West Africa

Risk Factors

- more variable rain
- population growth
- ecosystem degradation
- poor health and education systems



Risk Management/ Adaptation

- improved water management
- sustainable farming practice
- drought-resistant crops
- drought forecasting

Projected: low confidence in drought projections for West Africa



on less than 2 Pages

Summary for Policymakers ~14,000 Words

14 Chapters Atlas of Regional Projections

54,677 Review Comments by 1089 Experts

2010: 259 Authors Selected

2009: WGI Outline Approved

INTERGOVERNMENTAL PANEL ON Climate change

CLIMATE CHANGE 2013

The Physical Science Basis

WORKING GROUP I CONTRIBUTION TO THE FIFTH ASSESSMENT REPORT OF THE INTERGOVERNMENTAL PANEL ON CLIMATE CHANGE

WG I



IOCC

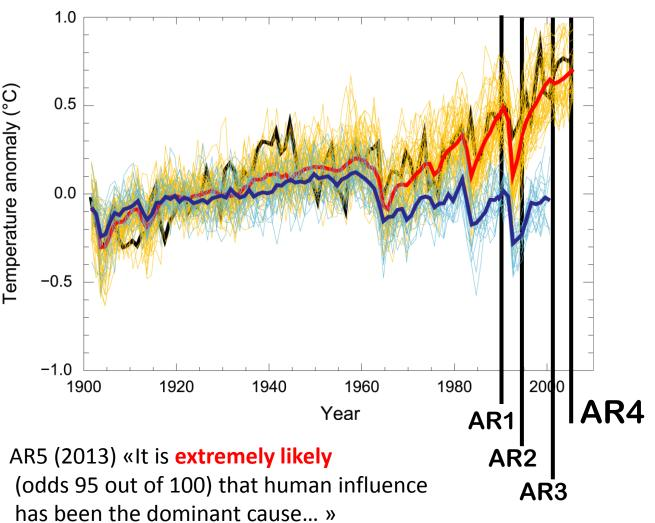
A Progression of Understanding: Greater and Greater Certainty in Attribution

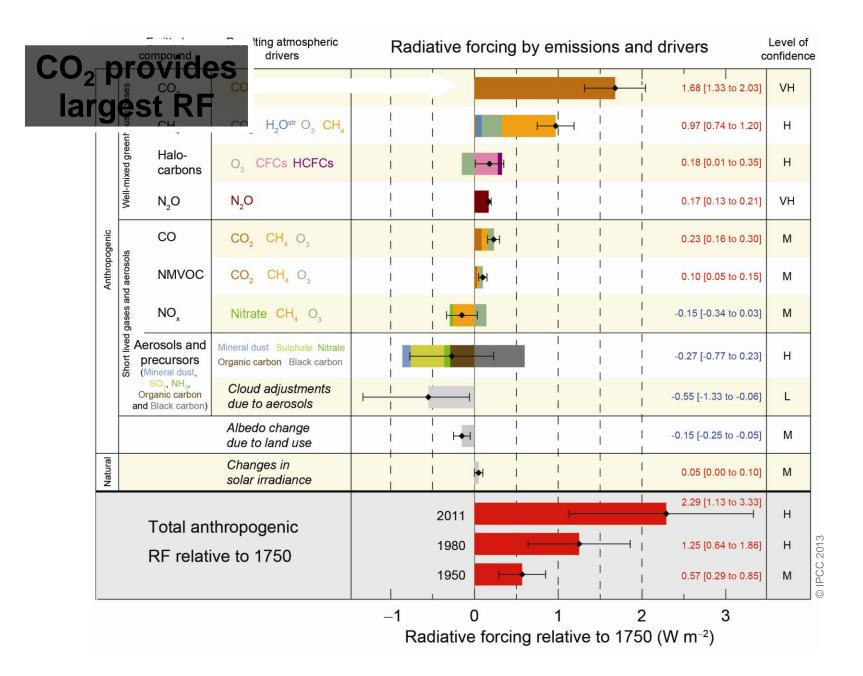
AR1 (1990): "unequivocal detection not likely for a decade"

AR2 (1995): "balance of evidence suggests **discernible** human influence"

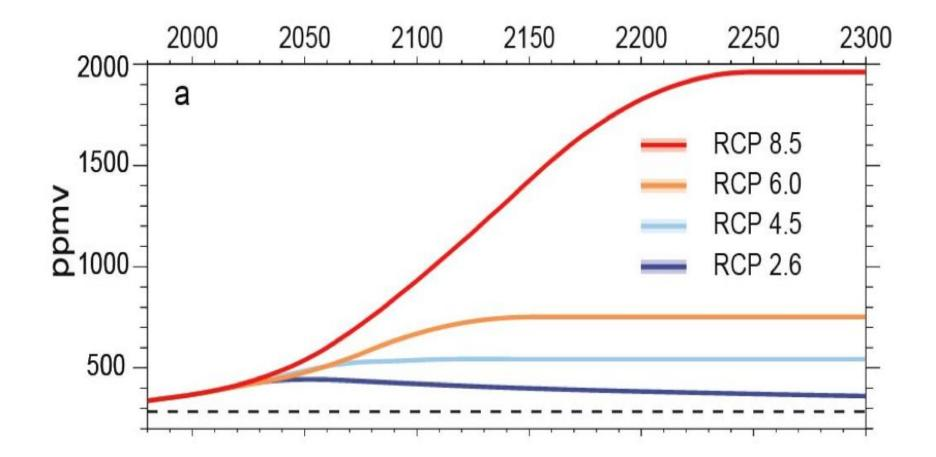
AR3 (2001): "most of the warming of the past 50 years is **likely** (odds 2 out of 3) due to human activities"

AR4 (2007): "most of the warming is **very likely** (odds 9 out of 10) due to greenhouse gases"



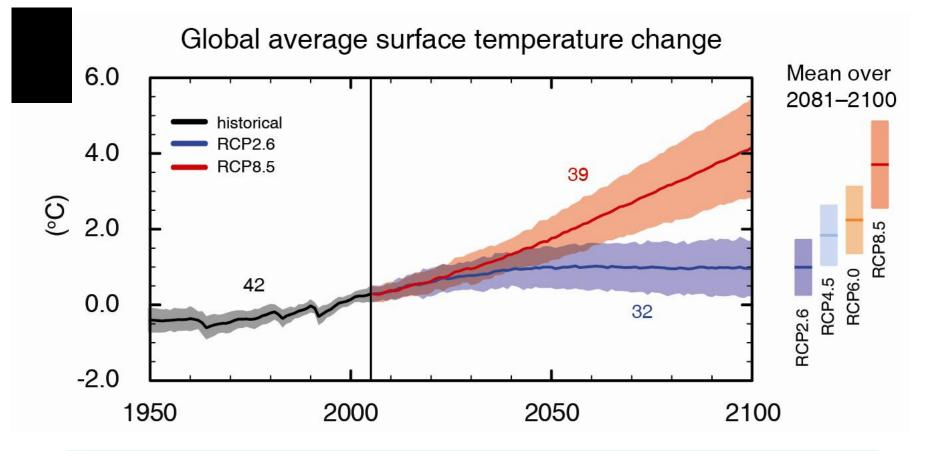


Atmospheric CO₂ concentration



Most CMIP5 runs are based on the concentrations, but emissions-driven runs are available for RCP 8.5

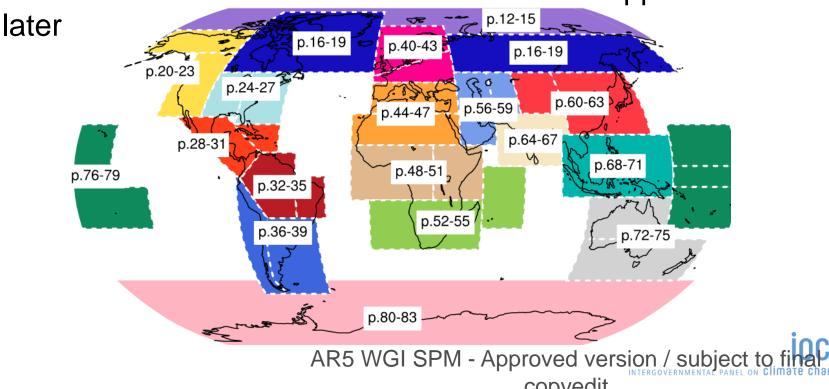
AR5, chapter 12. WGI- Adopted version / subject to final copyedit



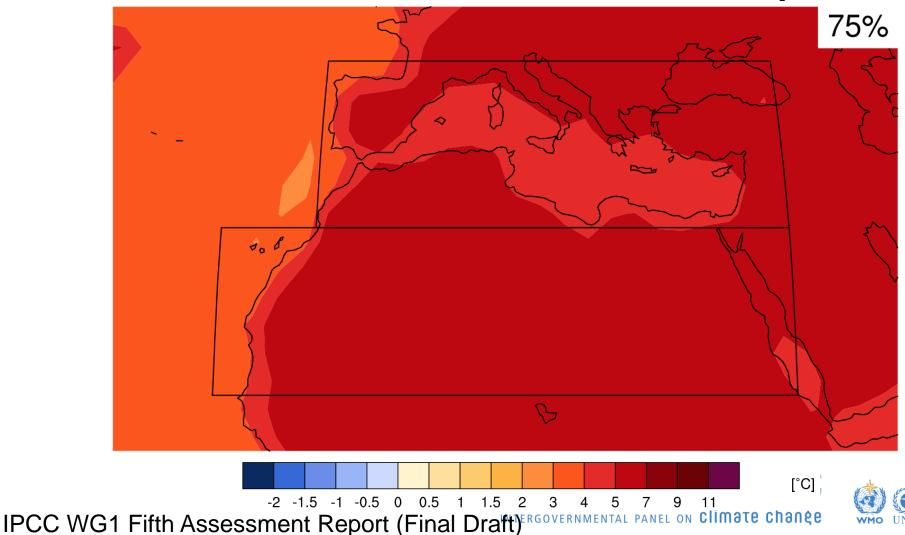
Global surface temperature change for the end of the 21st century is *likely* to exceed 1.5°C relative to 1850 for all scenarios

AR5 WGI Regional Atlas

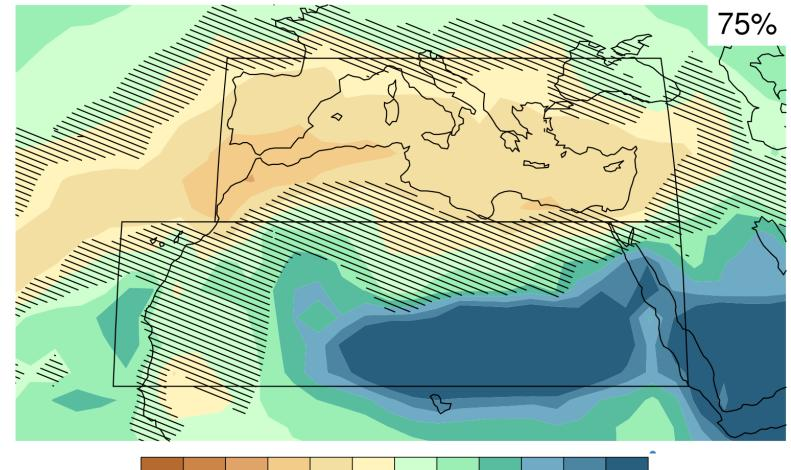
- Addition to previous reports
- > 70 pages of maps, for RCP4.5 only: temperature and precipitation changes (winter & summer average climate, including model uncertainties)
- Other RCPs & seasons will be available as suppl. material



South Europe - Map of temperature changes in 2081–2100 with respect to 1986–2005 in the RCP8.5 scenario (annual)



South Europe - Map of precipitation changes in 2081–2100 with respect to 1986–2005 in the RCP8.5 scenario (annual)

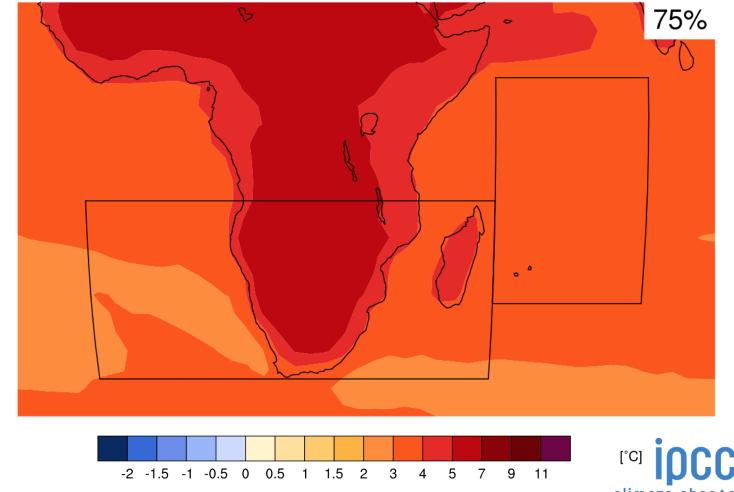


IPCC WG1 Fifth Assessment Report (Final Draft) 0 10 20 30 40 50



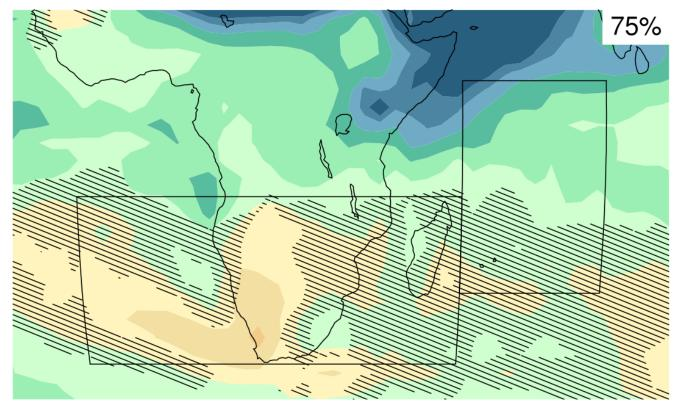
[%]

Southern Africa: Map of temperature changes in 2081–2100 with respect to 1986–2005 in the RCP8.5 scenario (annual)



IPCC WG1 Fifth Assessment Report (Final Draft) ERGOVERNMENTAL PANEL ON Climate change

Southern Africa: Map of precipitation changes in 2081–2100 with respect to 1986–2005 in the RCP8.5 scenario (annual)



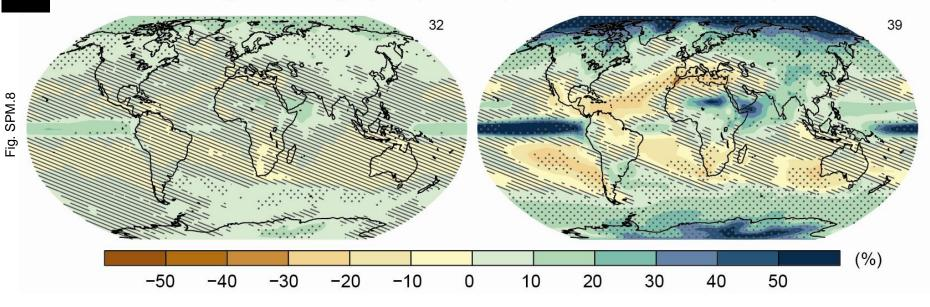


IPCC WG1 Fifth Assessment Report (Final Draft) ERGOVERNMENTAL PANEL ON Climate change





Change in average precipitation (1986–2005 to 2081–2100)

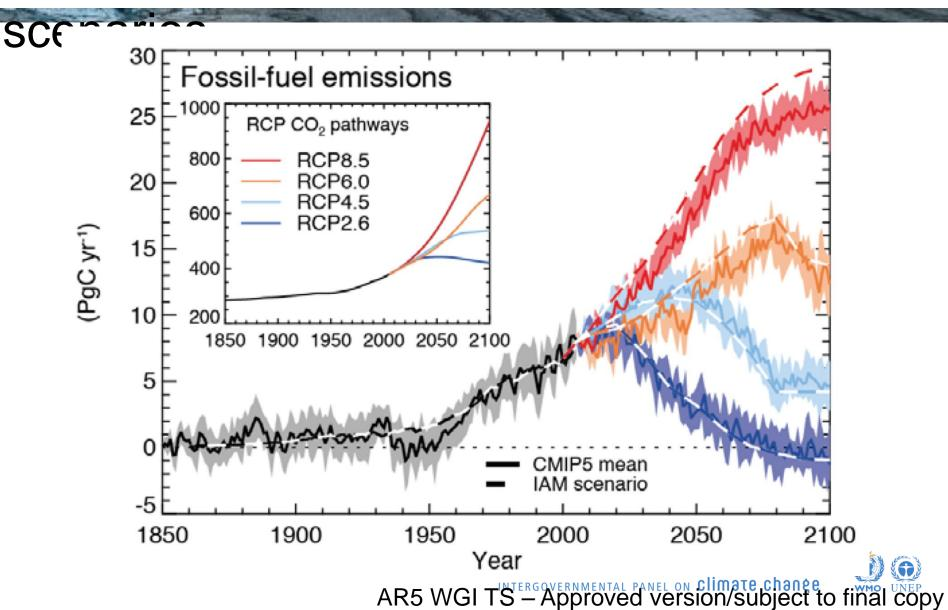


We have a choice.

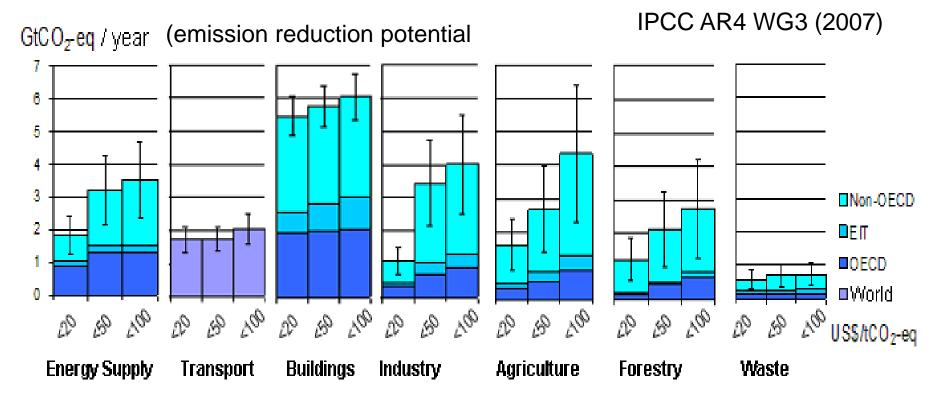




Compatible fossil fuel emissions simulated by the CMIP5 models for the four RCP



All sectors and regions have the potential to contribute by 2030



Note: estimates do not include non-technical options, such as lifestyle changes.

IPCC

Useful links:

- <u>www.ipcc.ch</u> : IPCC
- www.climatechange2013.org: IPCC WGI AR5

