

## **IPCC Fifth Assessment Report** Synthesis Report

**Structured Expert Dialogue** 2<sup>nd</sup> December Lima, Peru





## **Key Messages**

- → Human influence on the climate system is clear
- → The more we disrupt our climate, the more we risk severe, pervasive and irreversible impacts
- → We have the means to limit climate change and build a more prosperous, sustainable future

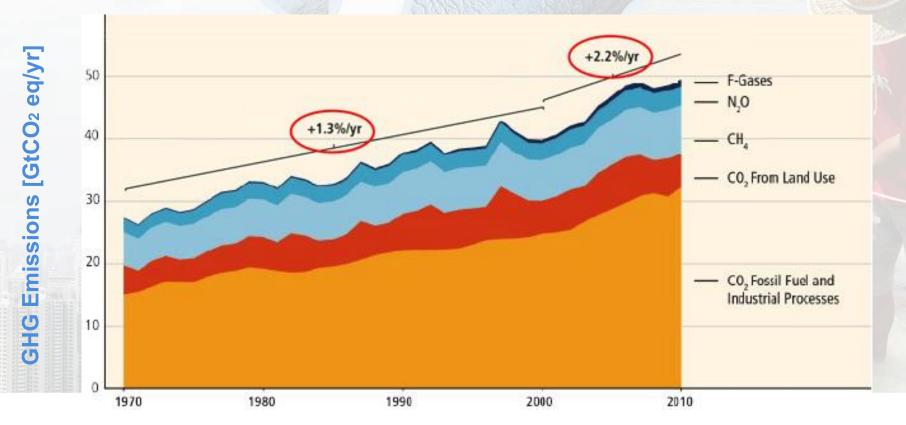
AR5 WGI SPM, AR5 WGII SPM, AR5 WGIII SPM





Anthropogenic GHG emissions have increased since the pre-industrial era, driven largely by economic and population growth, and are now higher than ever.

The atmospheric concentrations of carbon dioxide, methane and nitrous oxide that are unprecedented in at least the last 800,000 years.









# Some of the changes in extreme weather and climate events observed since about 1950 have been linked to human influence



Impacts are already underway in a number of regions:

- decrease in cold temperature extremes
- increase in warm temperature extremes
- increase in extreme high sea levels
- increase in the number of heavy precipitation events







#### Continued emissions of greenhouse gases will cause further warming and changes in the climate system



Continued warming increases the risks of severe, pervasive, and irreversible impacts

Some risks are considerable even at 1° C global temperature increase above pre-industrial levels, and high to very high for increases of 4° C or more.

People who are socially, economically, culturally, politically, institutionally or otherwise marginalized are especially vulnerable to climate change



#### Representative key risks for each region for

#### **Physical Systems**



Rivers, lakes, floods, and/or drought



Coastal erosion and/or sea level effects





ecosystems

#### **Biological Systems**




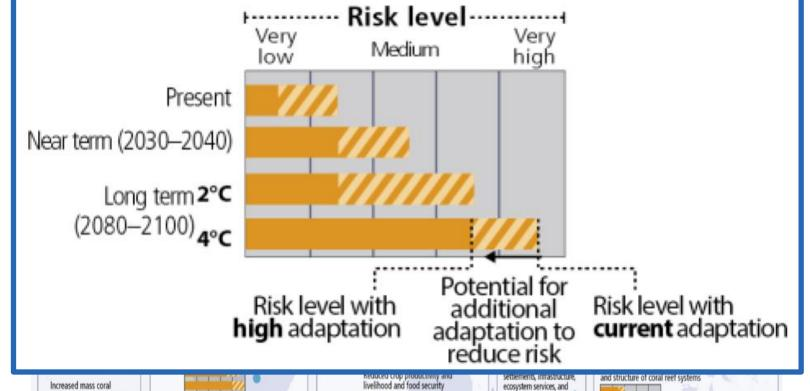


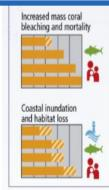




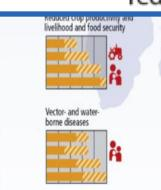
Food production

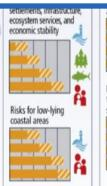


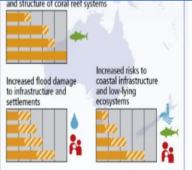
















## Limiting Temperature Increase to 2°C



A combination of adaptation and substantial, sustained reductions in greenhouse gas emissions can limit climate change risks



Measures exist to achieve the substantial emission reductions required to limit likely warming to 2° C (40-70% reduction in GHGs globally by 2050 and near zero or below emissions levels in 2100)



Implementing reductions in greenhouse gas emissions poses substantial technological, economic, social, and institutional challenges



Ambitious mitigation is affordable and translates into delayed but not foregone growth (economic growth reduced by ~ 0.06% / BAU growth 1.6-3%). Estimated costs do not account for the benefits of reduced climate change



But delaying mitigation will substantially increase the challenges associated with limiting warming to 2° C







## **Mitigation Measures**



### More efficient use of energy



#### Greater use of low-carbon and no-carbon energy

- Many of these technologies exist today
- Nearly a quadrupling of zero- and low-carbon energy supply from renewable energy by 2050



## Improved carbon sinks

- Reduced deforestation and improved forest management and planting of new forests
- Bio-energy with carbon capture and storage



## Lifestyle and behavioural changes

AR5 WGIII SPM





## Ethical dimensions, value judgments and risk perceptions

Very likely more intense and frequent extreme precipitation events in many regions.

A likely nearly ice-free Arctic Ocean in September before mid-century (RCP8.5).

Very likely that global sea-level rise will continue in the 21st century (0.26-0.55m in RCP2.6 / 0.45-0.82m in RCP8.5).

Projections of reductions of renewable surface- and groundwater resources in some regions.

Projections of increasing displacement of people, and risks of violent conflicts.

The risk associated with crossing certain thresholds increases with rising temperatures.





## Climate change and equity



Issues of equity, justice, and fairness arise with respect to mitigation and adaptation:

- Different past and future contributions to the accumulation of GHGs in the atmosphere
- Different capacities to address mitigation and adaptation
- Varying challenges and circumstances

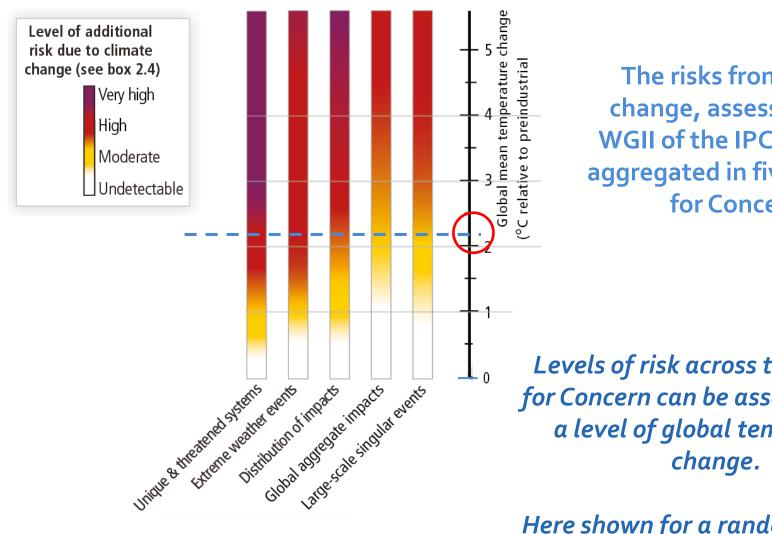
Options for equitable burden-sharing can reduce the potential for the costs of climate action to constrain development.

AR5 WGIII





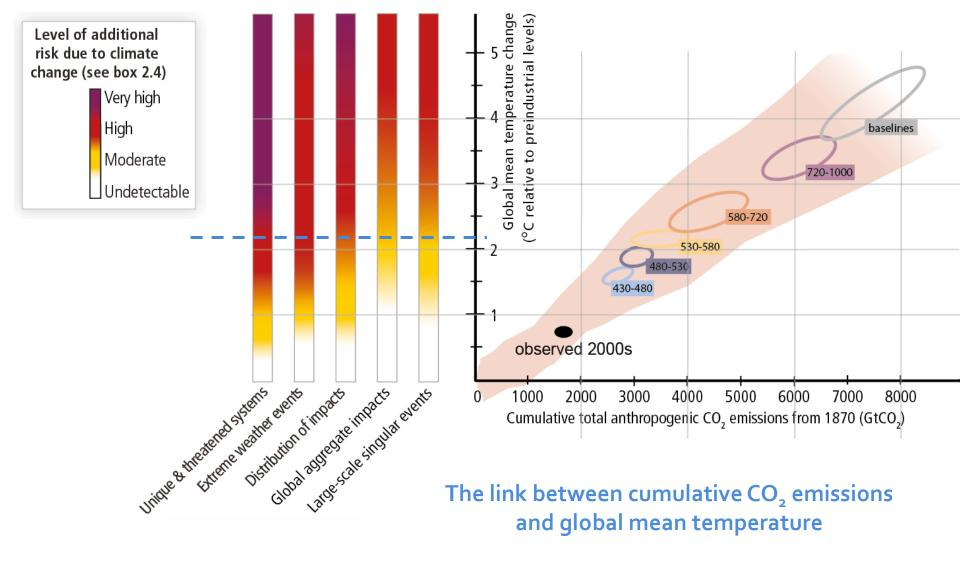




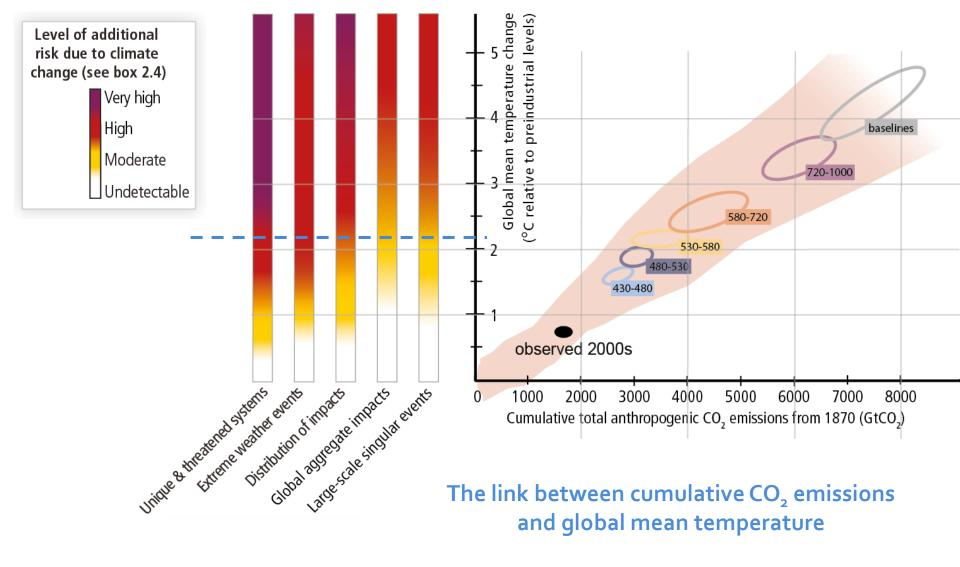
The risks from climate change, assessed by the WGII of the IPCC AR5, and aggregated in five "Reasons for Concerns"

Levels of risk across the Reasons for Concern can be associated with a level of global temperature

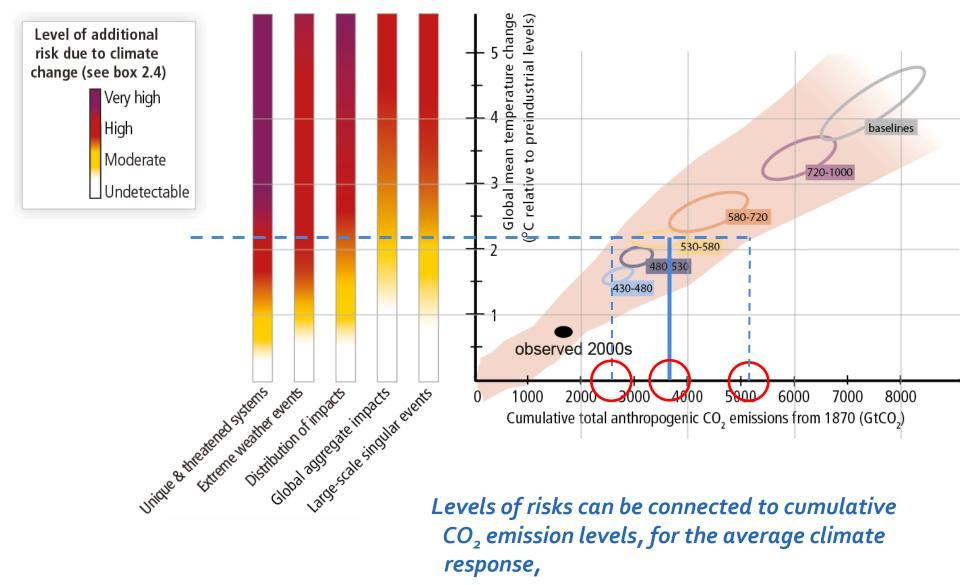
Here shown for a random warming level

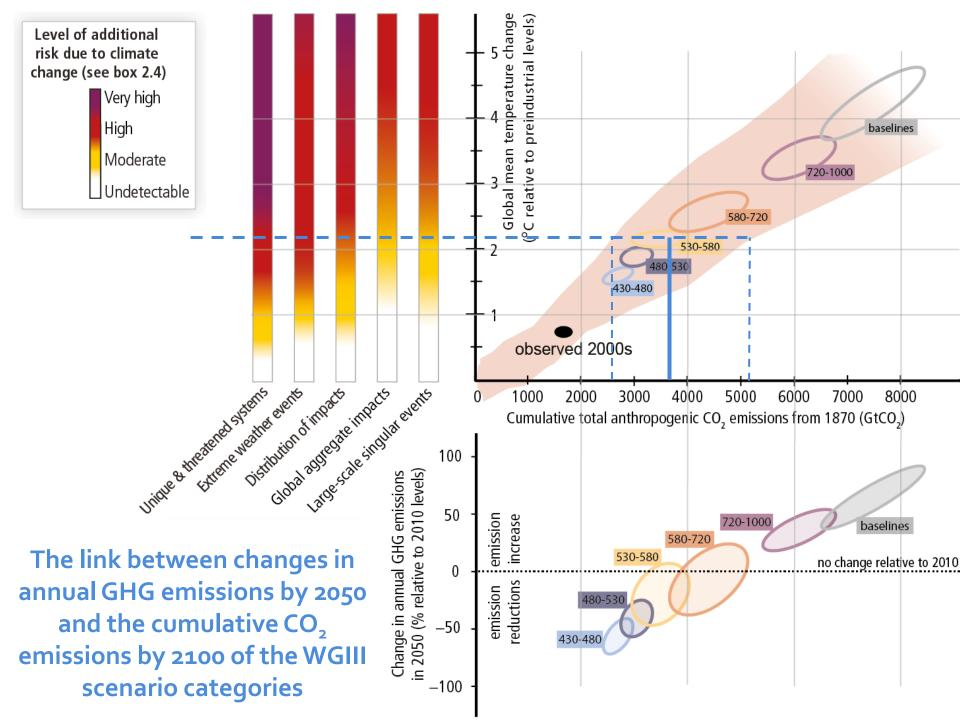


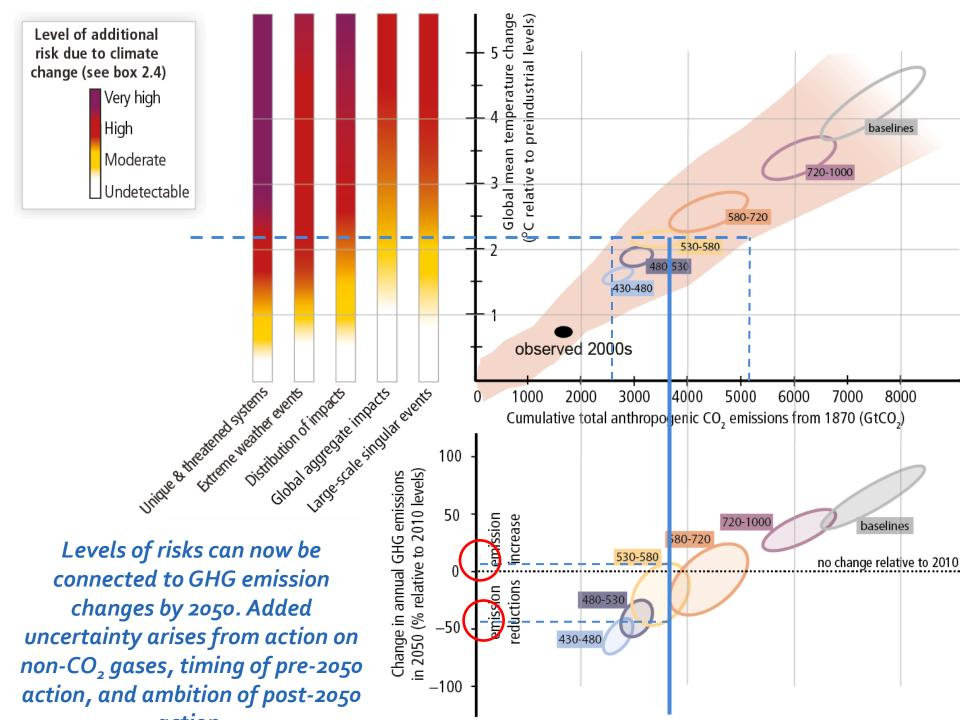
The pink plume is from WGI complex models. It includes the uncertainty from non-CO<sub>2</sub> gases and climate and carbon cycle uncertainty, using the likely range

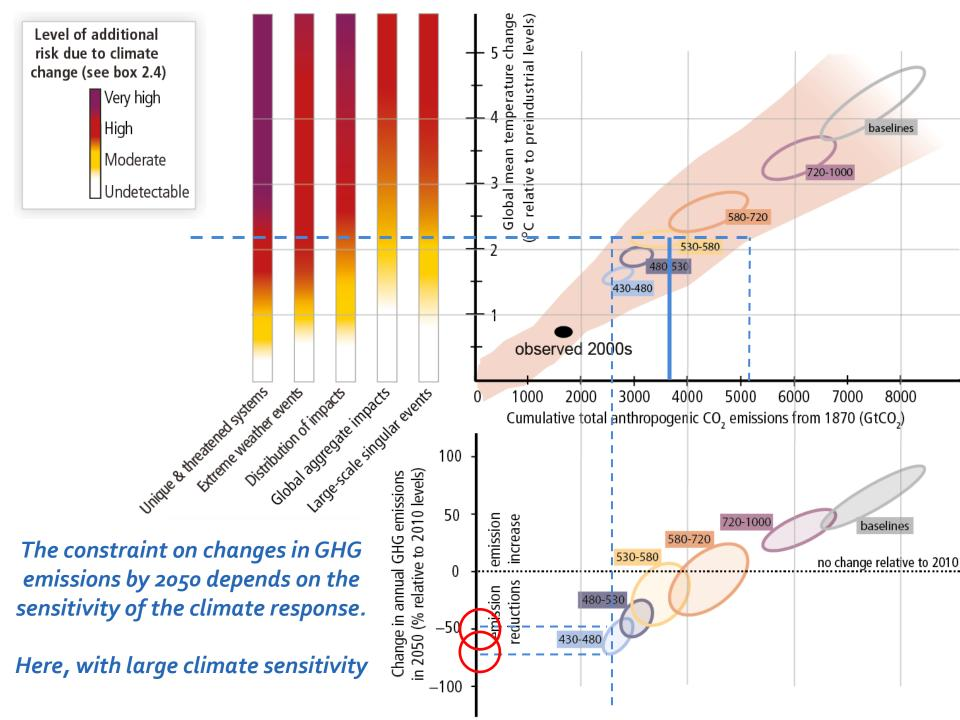


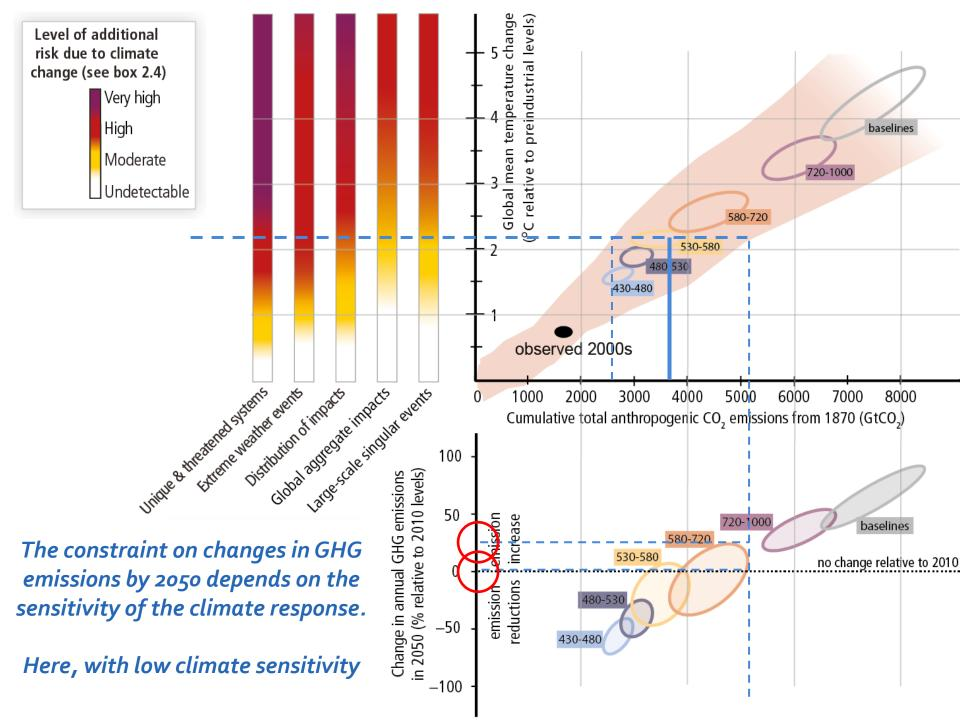
The ellipses show results from the WGIII models, using a simple climate model. It does not include climate and carbon cycle uncertainty, but explores more comprehensively the scenario uncertainty from a range of CO<sub>2</sub> and non-CO<sub>2</sub> pathways

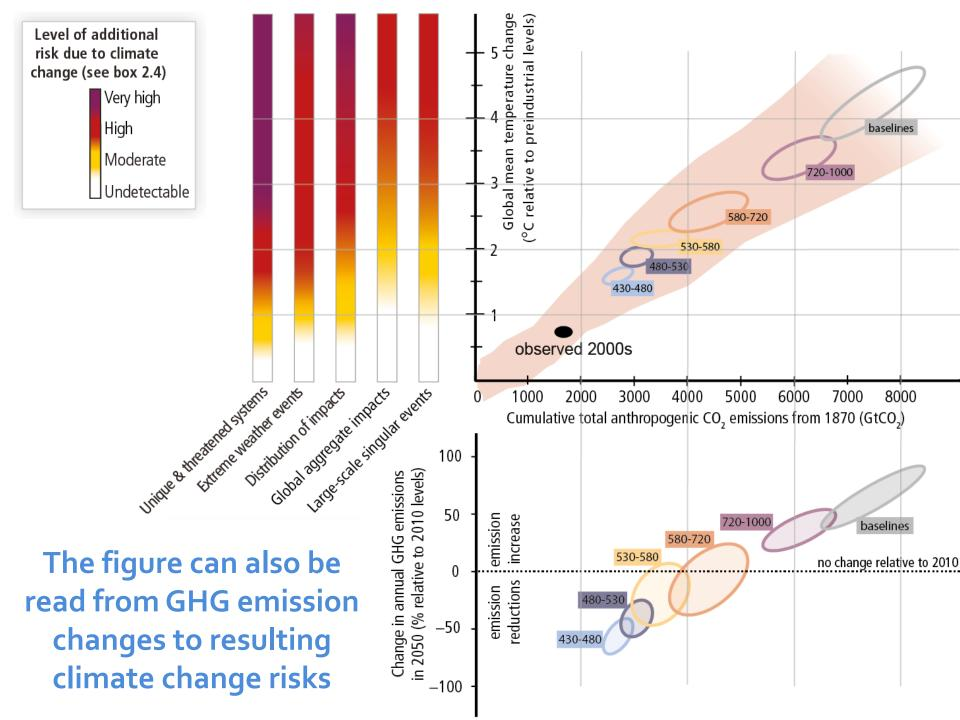


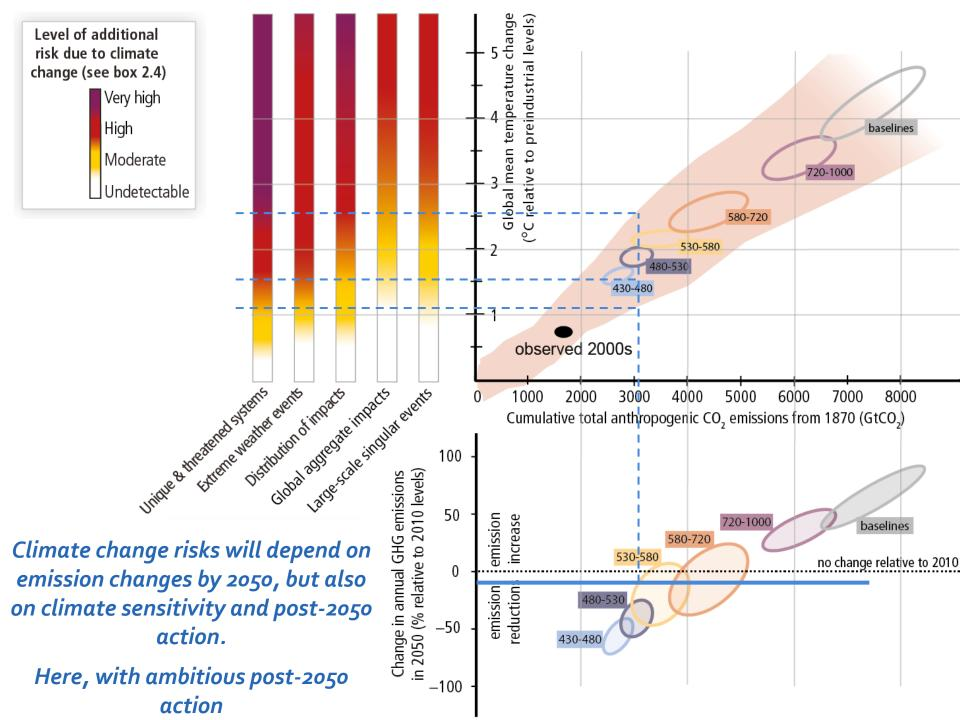


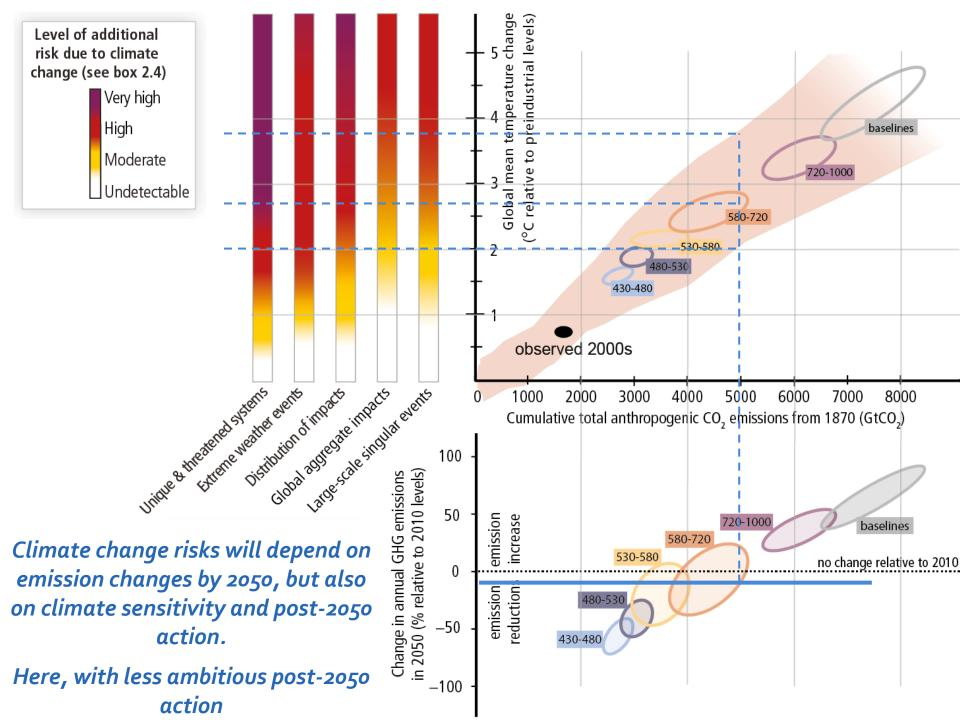


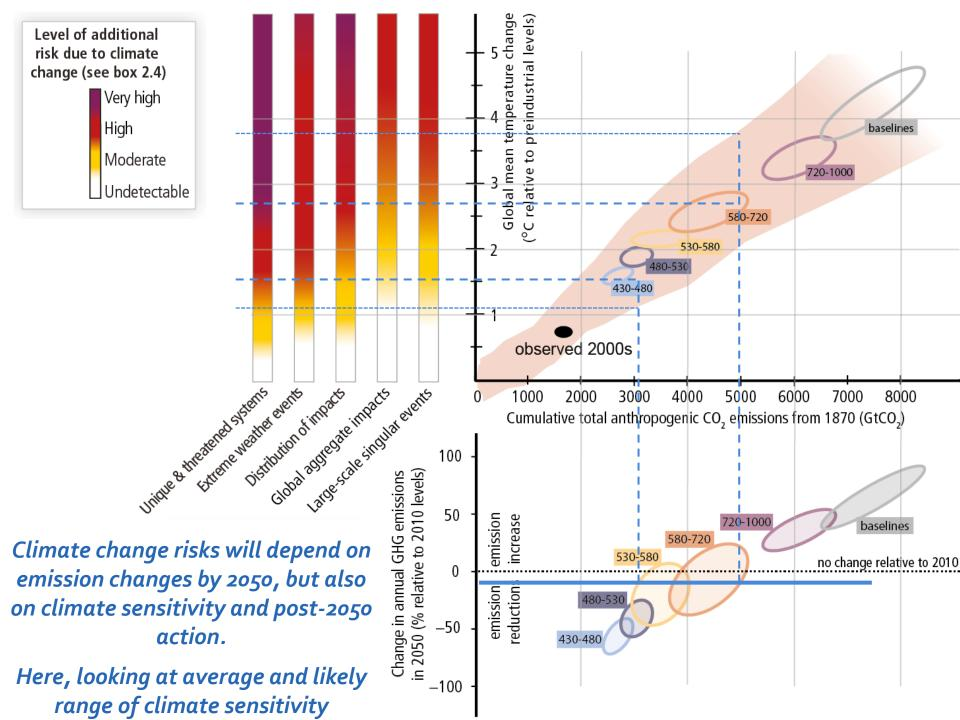












# The figure does not include likelihood information. Table SPM.1 provides this information

CO <sub>2</sub> -eq Concentrations in 2100 (CO <sub>2</sub> -eq) <sup>6</sup>	Subcategories	Relative	Change in CO <sub>2</sub> -eq emissions compared to 2010 (in %) <sup>3</sup>		Likelihood of staying below a specific temperature level over the 21st century (relative to 1850-1900) <sup>4,5</sup>			
Category label (conc. range)		position of the RCPs <sup>4</sup>	2050	2100	1.5°C	2°C	3°C	4°C
< 430	Only a limited number of individual model studies have explored levels below 430 ppm CO <sub>2</sub> -eq <sup>10</sup>							
450 (430 – 480)	Total range <sup>1,,7</sup>	RCP2.6	-72 to -41	-118 to -78	More unlikely than likely	Likely	Likely	Likely
500	No overshoot of 530 ppm CO <sub>2</sub> -eq		-57 to -42	-107 to -73	. Unlikely	More likely than not		
(480 – 530)	Overshoot of 530 ppm CO <sub>2</sub> -eq		-55 to -25	-114 to -90		About as likely as not		
550	No overshoot of 580 ppm CO <sub>2</sub> -eq		-47 to -19	-81 to -59		More unlikely than likely <sup>9</sup>		
(530 – 580)	Overshoot of 580 ppm CO <sub>2</sub> -eq		-16 to 7	-183 to -86				
(580 – 650)	Total range	RCP4.5	-38 to 24	-134 to -50				
(650 – 720)	Total range		-11 to 17	-54 to -21		Unlikely	More likely than not	
$(720 - 1000)^2$	Total range	RCP6.0 RCP8.5	18 to 54	-7 to 72	Unlikely <sup>8</sup>		More unlikely than likely	
>1000 <sup>2</sup>	Total range		52 to 95	74 to 178		Unlikely <sup>8</sup>	Unlikely	More unlikely than likely