Preparing a National Inventory Improvement Plan (NIIP)



Africa Regional Workshop on the Building of Sustainable National Greenhouse Gas Inventory Management Systems, and the Use of the 2006 IPCC Guidelines for National Greenhouse Gas Inventories


Maseru, Lesotho 14-18 March 2016




Mr. Dominique Revet, MDA, UNFCCC (DRevet@unfccc.int)

National Inventory Improvement Plan

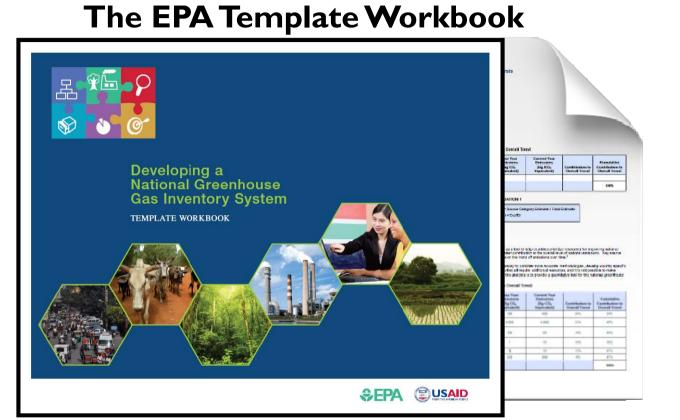
OVERVIEW





Step-by-Step Through the Plan





- Based on inventory systems developed in concert with other countries
- Each template becomes a chapter of the National Inventory System Report
- Each template provides documentation of critical building blocks



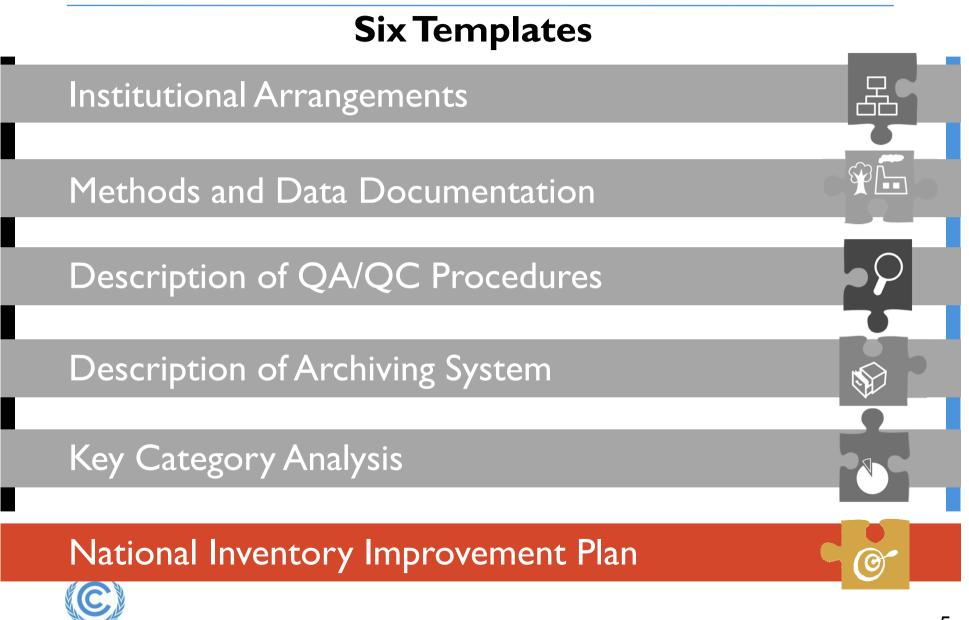
Benefits of the Template Workbook

- Documents critical information, facilitates review
- Ensures roles and responsibilities are understood
- Standardizes tasks
- Accommodates varying levels of national capacity
- Creates transparency and improves credibility
- Provides a clear starting point for future inventories
- Builds a sustainable national system
- Improves inventory quality over time





National Inventory Improvement Plan









How this Template Will Help!

This template gives an inventory team a place to:

- Synthesize findings from other templates
- Identify and prioritize future areas of improvement
- Identify concrete actions to address improvements
- Start thinking about implementation of improvement actions



These steps will help the inventory team:

- Prepare a National Inventory Improvement Plan
- Adhere to internationally accepted inventory principles
- Meet the needs of policy-makers, researchers, and the public
- Identify projects to address the areas of highest priority
- Propose projects for funding to improve emission estimation





Inventory Improvement Areas



Identifying availability of **better quality data** Facilitating coordination among institutions to support data collection efforts

Adopting a **higher Tier** methodology **Training** of current staff members

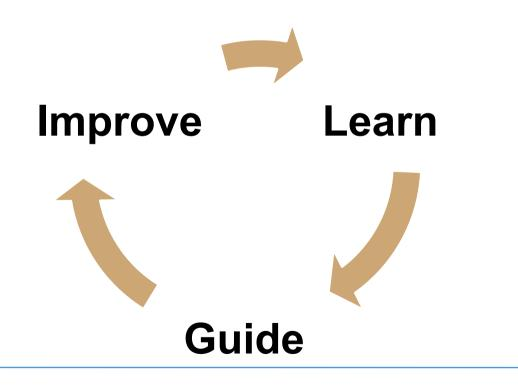
Hiring additional staff





How The National Inventory Improvement Plan (NIIP) Works

This plan will facilitate **continual** inventory improvements







Steps In The NIIP Template

- Step 1. Define objectives for developing a NIIP
- Step 2. Summarize Key Categories
- Step 3. Describe individual Source/Sink Category improvements
- Step 4. Summarize potential improvements to Institutional Arrangements
- Step 5. Prioritize the most important improvements
- **Step 6.** Describe current activities or future plans for outreach, communication, and training *(optional)*
- **Step 7.** Summarize the Inventory Improvement Plan by identifying potential projects to address priorities





Step Define Objectives for Developing a NIIP

- Synthesize findings of previous templates
- Identify areas for improvement
- Propose projects
- Guide and inform future efforts and teams
- Adhere to UNFCCC Inventory Principles

VI.1 Objective

[INSTRUCTIONS: List any additional ways in which you have identified improvements. Describe any further objectives that your country may have in developing this plan.]

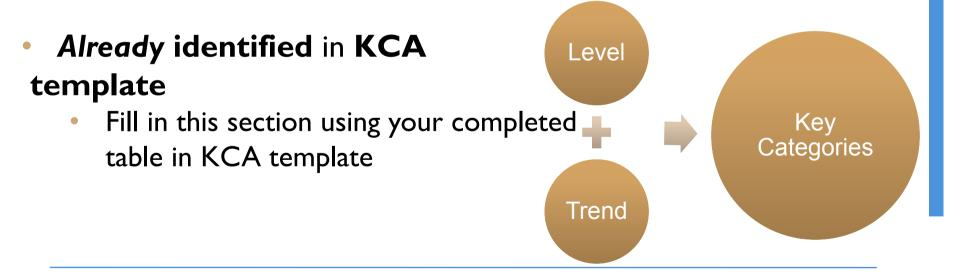
This National Inventory Improvement Plan (NIIP) presents actions that [Country] has identified to improve its national systems. The NIIP will guide future efforts to increase the transparency, consistency, comparability, completeness, and accuracy of future inventories. The plan addresses many of the shortcomings of the previous inventory, and will inform future inventory teams of needed improvements. These improvements have been identified through an assessment of key sources in [Country], methodologies and data used to estimate emissions, and existing institutional arrangements. [List any additional ways that improvements have been identified.]





Step 2 Summarize Key Categories

- Sources with the most significant influence on a country's total emissions
 - Level Analysis, Trend Analysis







VI.2 Summary of Key Sources

The concept of "Key Source Categories" was created by the IPCC as a tool to help countries prioritize resources for improving national greenhouse gas inventories. Key source categories have the greatest contribution to the overall level of national emissions. Key source categories can also be those categories that have a large influence on the trend of emissions over time.¹

To improve the national greenhouse gas inventory, it may be necessary to consider more accurate methodologies, develop country-specific emission factors, or collect more detailed activity data. These activities all require additional resources, and it is not possible to make improvements for every source category. The primary purpose of this analysis is to provide a quantitative tool for the national greenhouse gas inventory team to use to develop an inventory improvement plan. A secondary purpose is to provide more complete and transparent information for the National Communication.

I.1 Level Analysis

[Write a short paragraph to provide context on the key sources for your country. Explain why certain sources represent a large portion of national emissions. If possible, identify which sources have become increasingly important in recent years, or which are likely to be increasingly important in the future.]

Table VI.1: Key Sources for [Country]

Source Category

Changes in forest and other woody biomass stocks





Stepß

Describe Individual Source Category Improvements

- Review completed Source-by-Source documentation
- Determine improvements for improving estimates for source categories
- Describe problem and list improvement
 - Obtain more complete activity data
 - Higher Tier methodology
 - Regional or country-specific emission factors





Examples of Potential Improvements to Source Categories

Activity Data

- Acquire or develop GIS land use maps
- Conduct livestock survey
- Carry out a waste composition study

Methodologies

• Use an agriculture/land use or ecosystem process model

Emission Factors

• Conduct a soil carbon analysis

Other

- Conduct QA/QC measures for fossil fuel combustion and forestland
- Conduct an emission trend analysis over multiple years





Examples of Potential Improvements to Source Categories

Activity Data

- Conduct livestock survey
- Improve waste composition assessments

Table VI.2: Priority Areas of Improvement for Key Source Categories

Sector Source Category		Describe Problem	Potential Improvement	
/ ignountario	CH ₄ & N ₂ O Emissions of enteric fermentation & manure management	Emission estimates are highly uncertain due to poor activity data	Conduct livestock survey to improve activity data.	

Table VI.3: Improvements Planned for Additional Source Categories

Sector	Source Category	Describe Problem	Potential Improvement	
Waste	N ₂ O, CO ₂ Emissions from waste	No current emission estimates for waste incineration.	Conduct waste composition study to improve understanding of the country's waste stream composition	





Step 4

Summarize Improvements to Institutional Arrangements

- Agreements between lead inventory agency, national inventory management team, data providers
- Already identified in Step 3 of the Institutional Arrangements template
- Transfer them in, discuss how identified



Types of Potential Improvements to Institutional Arrangements

- Identify additional institutions to support inventory development
- Improve information sharing among relevant agencies
- Hire additional qualified staff
- Develop better archiving systems





Examples of Potential Improvements to Institutional Arrangements

Table VI.4: Priority Actions for [Country's] National Inventory

Action Number	Priority Action	
1	Work with School of Agronomy and Forestry to develop estimates for LULUCF	
2 Identify expert reviewers for agricultural sources		
3	Establish agreements with institutions to facilitate data collection (e.g. establish MoU with Ministry of Transportation to be the data gatherers for mobile combustion)	
4	Hire one staff member to assist in developing inventory emission estimates	
5	Create a centralized statistical database to automate data sharing	







Prioritize the Most Important Improvements

- Identify up to 10 of the most critical areas for improvements
- Rank (high, medium, low), considering:
 - Significance in Key Category Analysis
 - Confidence in emissions estimate
- Towards a higher quality inventory and a sustainable inventory management system
- Discuss highest priorities





Prioritize Areas of Improvement

Table VI.5: National Inventory Improvement Priorities

Priority Level	Improvement Needed		
High	Work with School of Agronomy and Forestry to develop estimates for the LULUCF sector categories		
High	Conduct livestock survey to improve emission estimates from enteric fermentation and manure management		
Medium	Establish memorandum of understanding with the Ministry of Transportation to be the data gatherers for mobile combustion.		
Low	Carry out a waste composition study		





Step 6 Communication, Outreach, and Training

- Current and future plans
- Raise awareness of inventory efforts
 - Discuss importance and benefits of producing a regular national inventory
 - Identify and invite experts to comment on and improve the inventory
- Train inventory staff on national inventory system





Potential Activities

Communication

- Develop or improve the national inventory website
- Publish soil and land use maps
- Develop brochure on national inventory and circumstances
- Add an annex to the national communications to include more complete methodological explanations, information on sources not estimated, etc.





Potential Activities

Outreach

- Schedule meetings with key stakeholders
- Raise awareness with government, academia, and the public
- Create a process for expert or public review
- Create a national forum or participate in regional forums







Training

- Provide feedback to government and associated institutions
- Train or hire inventory staff
- Improve methods for reporting and documentation
- Develop a quality assurance/ quality control plan







Step /

Summarize the Inventory Improvement Plan

- Summarize country priorities
- Propose projects to address most important improvements needed (identified in Step 5)
 - Specific project
 - Estimated personnel needed
 - Estimated cost
 - Estimated equipment needed (supplies, software)



Examples of Potential Projects

Table VI.6: Potential Projects for Improving the National Inventory System

#	Potential Project	Estimated Personnel Needed	Estimated Cost (\$)	Estimated Capital (equipment) Needed
1	Work with School of Agronomy and Forestry to develop estimates for the LULUCF sector categories	All LULUCF staff, plus one coordinator	\$XXXX	ALU tool, GIS land use maps
2	Conduct a livestock survey	All Ag staff plus several field work interns	\$XXXX	Field supplies and software
3	Develop a system to archive inventory documents and spreadsheets	Current staff and one coordinator (to be identified)	\$XXXX	Filing cabinets; necessary computer software and hardware
4	Carry out waste composition studies	One waste expert plus several field work interns	\$XXXX	Field supplies
5	Hire additional qualified staff to support general inventory development	One new staff member	\$XXXX	None
6	Develop brochures, a website, and other outreach materials	Two staff and one manager	\$XXXX	Computer software and paper supplies





Benefits of Completing the NIIP template

- **Synthesize** findings of previous templates
- *Identify* areas for improvement
- **Propose** projects (can inform project proposals)
- Guide and inform future efforts and teams
- *Adhere* to IPCC inventory principles
 - Transparency, consistency, comparability, completeness, and accuracy





United Nations Framework Convention on Climate Change

