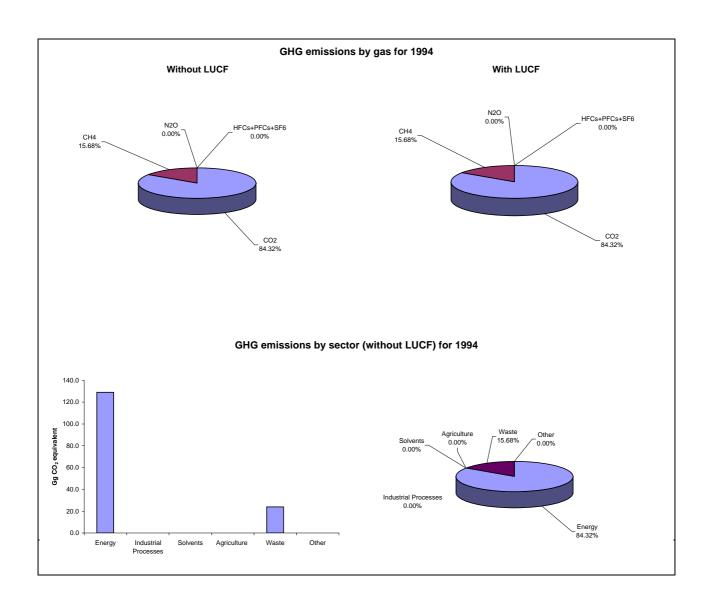
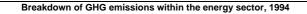
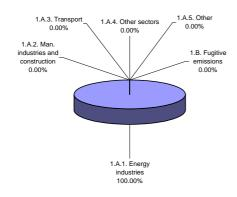
## **Emissions Summary for Maldives**

	Emissions, in	Emissions, in Gg CO <sub>2</sub> equivalent	
	1994	Latest available year (1994)	
CO2 emissions without LUCF	129.0	129.0	
CO2 net emissions/removals by LUCF			
CO2 net emissions/removals with LUCF	129.0	129.0	
GHG emissions without LUCF	153.0	153.0	
GHG net emissions/removals by LUCF			
GHG net emissions/removals with LUCF	153.0	153.0	





Breakdown of GHG emissions within the industrial processes, 1994



NO DATA

Breakdown of GHG emissions in the agriculture sector, 1994

Breakdown of GHG emissions/removals within the LUCF sector, (Gg CO2 equivalent), 1994

NO DATA

NO DATA

## Breakdown of GHG emissions within the waste sector, 1994

