### **Glossary of Key Terms**

### SETTING THE SCENE

**Adaptation** - Adjustment in natural or human systems in response to actual or expected climatic stimuli or their effects, which moderates harm or exploits beneficial opportunities. Various types of adaptation can be distinguished, including anticipatory and reactive adaptation, private and public adaptation, and autonomous and planned adaptation (IPCC TAR, 2001 a)

**Adaptation Benefits** - The avoided damage costs or the accrued benefits following the adoption and implementation of adaptation measures. (IPCC TAR, 2001 a)

**Adaptation Costs** - Costs of planning, preparing for, facilitating, and implementing adaptation measures, including transition costs. (IPCC TAR, 2001 a)

**Adaptive Capacity** - Potential or ability of a system (social, ecological, economic, or an integrated system such as a region or community) to minimise the effects or impacts of climate change or to maximise the benefit from postitive effects of climate change. **Anticipatory Adaptation**—Adaptation that takes place before impacts of climate change are observed. Also referred to as proactive adaptation

**Maladaptation** – Any changes in natural or human systems that inadvertently increase vulnerability to climatic stimuli; an adaptation that does not succeed in reducing vulnerability but increases it instead. (IPCC TAR, 2001)

Climate Change – Refers to any change in climate over time, whether due to natural variability or as a result of human activity. (IPCC TAR, 2001 a)

Climate Variability - Climate variability refers to variations in the mean state and other statistics (such as standard deviations, the occurrence of extremes, etc.) of the climate on all temporal and spatial scales beyond that of individual weather events. Variability may be due to natural internal processes within the climate system (internal variability), or to variations in natural or anthropogenic external forcing (external variability). (IPCC TAR, 2001)

**Resilience -** Amount of change a system can undergo without changing state. (IPCC, TAR, 2001). The capacity of a system, community or society potentially exposed to hazards to adapt, by resisting or changing in order to reach and maintain an acceptable level of functioning and structure. This is determined by the degree to which the social system is capable of organizing itself to increase its capacity for learning from past disasters for better future protection and to improve risk reduction measures. (UN/ISDR, 2004)

**Vulnerability** – The degree to which a system is susceptible to, or unable to cope with, adverse effects of climate change, including climate variability and extremes. Vulnerability is a function of the character, magnitude, and rate of climate variation to which a system is exposed, its sensitivity,

and its adaptive capacity. Therefore adaptation would also include any efforts to address these components (IPCC TAR, 2001)

#### PLANNNING IMPLEMENTATION

**Baseline** 1) "Baseline programming", "baseline financing": Refers to activities that would be implemented in the absence of climate change or in the absence of the project considered, as part of ongoing development efforts. The costs of achieving this development scenario are referred to as baseline costs or baseline financing. (related to co-financing)

- 2) in an RGM context: The baseline (or reference) is any datum against which change is measured. It might be a "current baseline," in which case it represents observable, present-day conditions. It might also be a "future baseline," which is a projected future set of conditions excluding the driving factor of interest. Alternative interpretations of the reference conditions can give rise to multiple baselines. (IPCC TAR, 2001 a)
- 3) The reference point for calculating incremental costs. The GEF funds the difference between the cost of a project undertaken with global environmental objectives in mind and the costs of the same project without global environmental concerns. The baseline is the latter project that yields only national benefits.

**Indicator** – usually a measure of performance in achieving a certain output, outcome or objective. A unit of measurement

**Logical framework = logframe (matrix) -** A matrix that illustrates a summary of project design, emphasizing the results that are expected when a project is successfully completed. These results or outputs are presented in terms of objectively verifiable indicators.

**Outcome** – Mid-term of intermediary level result; could be the sum of outputs.

**Output** – Immediate and direct result of an activity or intervention

**Project** - A temporary endeavor, having a defined beginning and end (time, resources, deliverables) undertaken to meet unique goals and objectives.

**Programme** - A programme consists of several projects that are linked through a common objective/s.

**Programmatic approach -** Programmatic Approaches represent a partnership between a country (or several countries), the GEF and other interested stakeholders, such as the private sector, donors and/or the scientific community. This approach secures larger-scale and sustainable impact on the global environment, than a single full-sized or medium-sized project, through integrating global environmental objectives into national or regional strategies and plans using partnerships.

**Mainstreaming** - The integration of (adaptation) objectives, strategies, policies, measures or operations such that they become part of the national and regional development policies, processes and budgets at all levels and stages (UNDP, 2005).

### QUICK GUIDE TO THE LDCF

**Program Framework Document (PFD)-** Template used for describing, securing approval for, and guiding implementation of, a programmatic approach.

**Project Identification Form (PIF)-** Form describing the project concept and submitted by the GEF Agencies. Used by the GEF Secretariat to review the project concept before CEO's clearance for inclusion in the work program.

**Project Preparation Grant (PPG)** – Grant to support the development of a project beyond concept stage. A country is not obliged to apply for a PPG. However, this grant is useful as it covers the costs related to the development of a fully documented and elaborated project proposal. PPG requests may be approved by the CEO at the PIF (q.v.) clearance stage, based on a funding request for the actual incremental costs of project preparation.

**Co-financing** - Contributions to a project other than from the key source of financing. Co-financing may include utilization of existing resources, in the form of bilateral grants, IDA loans, or other in-cash and in-kind contributions. These co-financing contributions may include existing budget lines of the core development sector under consideration. Baseline financing will normally serve as co-financing for the additional costs of financing adaptation projects provided through the LDCF.

**Incremental costs** - Costs associated with transforming a project with national benefits into one with global environmental benefits. For example, choosing solar energy technology over coal or diesel fuel meets the same national development goal (power generation), but is more costly. The incremental cost is the difference or "increment" between a less costly, more polluting option and a costlier, more environmentally friendly option.

### **Table of Contents**

### 1. Setting the stage (Day 1)

- a. Overview
- b. Setting the stage
- c. Introduction to the Step-by-Step Guide for implementing NAPAs
- d. Introduction to the GEF and LDCF
- e. GEF Agencies and their comparative advantages in relation to NAPAs
- f. Updating and revising the NAPA
- g. Designing an implementation strategy
- h. Guide to the first practical session
- i. Template for the first practical session

### 2. Preparing for Implementation (Day 2)

- a. Formulating funding proposals
- b. Designing a PIF
- c. LDCF.PIF Template
- d. Country case study
- e. Guide to the second practical session
- f. Template for the second practical session

### 3. Designing Projects (Day 3)

- a. The project preparation phase
- b. LDCF.PPG Template
- c. Sample PPG workplan
- d. Moving towards the final project document
- e. Co-financing in NAPA LDCF projects
- f. An example PPG
- g. Guide to the third practical session
- h. Template for the third practical session

### 4. Broadening the Scope (Day 4)

- a. Scaling up adaptation efforts
- b. Other elements of the LDC work programme
- c. Seeking synergies during NAPA implementation
- d. Country team work on implementation strategy and next steps
- e. Agency specific presentations on adaptation
  - i. UNDP
  - ii. UNEP
  - iii. World Bank
- f. Other relevant adaptation programmes
  - i. Background of the Adaptation Fund
  - ii. Africa Adaptation Programme

- iii. Pilot Programme for Climate Resilience
- iv. Global Climate Change Alliance
- v. Special Climate Change Fund
- g. Conclusion and way forward

### 5. Thematic discussions

- a. Key adaptation options in agriculture and food security
  - i. Presentation
  - ii. Fact sheet
- b. Key adaptation options in coastal areas
  - i. Presentation
  - ii. Fact sheet
- c. Key adaptation options in climate risk management and early warning systems
  - i. Presentation
  - ii. Fact sheet
- d. Networks in support of adaptation
  - i. Nairobi Work Programme
  - ii. Adaptation learning mechanism
  - iii. UNEP adaptation initiative??
  - iv. Earth System Science Partnership IAV
- e. Field visit to a local community / area

### 6. Case studies and working session templates

- a. NAPA case study 1
  - i. Mindmaps summarizing NAPA
  - ii. Mindmaps summarizing PRSP
  - iii. Mindmaps on UNDAF
  - iv. Project profiles
  - v. Key vulnerabilities
- b. NAPA case study 2
  - i. Mindmaps summarizing NAPA
  - ii. Mindmaps summarizing PRSP
  - iii. Mindmaps on UNDAF
  - iv. Project profiles
  - v. Key vulnerabilities
- c. NAPA case study 3
  - i. Mindmaps summarizing NAPA
  - ii. Mindmaps summarizing PRSP
  - iii. Mindmaps on UNDAF
  - iv. Project profiles
  - v. Key vulnerabilities

- d. NAPA case study 4
  - i. Mindmaps summarizing NAPA
  - ii. Mindmaps summarizing PRSP
  - iii. Mindmaps on UNDAF
  - iv. Project profiles
  - v. Key vulnerabilities

### 7. Outline, schedule and participants forms

- a. Table of contents
- b. Annotated training schedule
- c. Participants background form
- d. Pre workshop questionaire
- e. List of participants
- f. Evaluation questionnaire

### 8. Extra materials

- a. Weblinks and key resources by agencies
- b. Reference materials e.g. CGIAR
- c. Sample TORs for consultants, log-frames and/or results frameworks, monitoring and evaluations templates
  - i. Sample TORs
  - ii. Monitoring and Evaluation Frameworks
  - iii. Sample Results Framework
- d. Frequently asked questions
- e. Primer on common issues

# **OVERVIEW**

UNFCCC LDC Expert Group (LEG)

Training materials on implementation of NAPAs





UNITED NATIONS FRAMEWORK CONVENTION ON CLIMATE CHANGE

# **Objectives**

- To provide technical support to LDC teams in their decisions regarding the preferred approach for implementing NAPAs
- · To build capacity for managing the process involved in the preparation and submission of project documents (PIF, PPG and FSP document) to the GEF under the LDCF
  - to provide guidance on the development of NAPA implementation strategies
  - to address the main challenges LDCs have experienced in implementing NAPAs
  - to share experience and gather lessons learned





## **Approach**

- Targeted to assist country teams in steering the process towards full NAPA implementation
- · Focused on key strategic decisions and issues faced during the transition to implementation
- Focused on GEF and GEF-related processes
- Organized to provide time for "semi-formal" presentations to be followed by discussions on experiences, as well as some practical sessions
- Case studies and practical work sessions to illustrate specific points based on real examples





UNITED NATIONS FRAMEWORK CONVENTION ON CLIMATE CHANGE

# Day 1 - Setting the Stage

- · Setting the stage overview of LDC work programme, progress updates and synthesis of NAPAs
- · Introduction to the Step-by-Step Guide for implementing NAPAs
- Introduction to the GEF and the LDCF, modalities of access and project cycle and other adaptation funding initiatives
- · GEF agencies and their comparative advantage
- Designing an implementation strategy (rationale, options, and key decisions)

### Practical session 1:

Deciding on the key elements of an implementation strategy





# Day 2 - Preparing for implementation

- Formulating funding proposals key decisions in moving from NAPA to concrete funding packages, early decisions in project design, guiding principles in identifying baseline activities and additional adaptation needs
- Designing a PIF: key decisions and elements in PIF design, costing adaptation, collaboration with agencies, and current PIF format
- · Country case study on preparing and implementing NAPA

### Thematic discussion 1:

key adaptation options in the agriculture and rural development sector

#### **Practical session 2**:

Packaging adaptation goals into PIF concept frameworks





UNITED NATIONS FRAMEWORK CONVENTION ON CLIMATE CHANGE

# Day 3 - Designing projects

- The project preparation phase: key issues and challenges during the PPG
- · Current PPG format and guidance, sample PPG workplan
- · Moving towards final project document: overview of key features of GEF project documents
- · An example PPG (e.g. Mali)

### Thematic discussion 2:

key adaptation options in coastal areas

### Practical session 3:

Mapping adaptation goals to results and resources frameworks





# Day 4 - Broadening the scope

- · Scaling up adaptation efforts
- · Other elements of the LDC work programme
- Synergies between common NAPA themes and MEAs
- · Country Team work: implementation strategy and next steps
- · GEF agencies specific presentations on adaptation
- · Closing and Way forward

### Thematic discussion:

Key adaptation options related to climate monitoring





UNITED NATIONS FRAMEWORK CONVENTION ON CLIMATE CHANGE

### **Field Visit**

- A place to be selected by the hosts
- · The place should be
- An area impacted by climate change
- A NAPA / adaptation project site
- One of the areas / commonalities identified for a NAPA project
- Participants should engage with communities, sense the problems and challenges brought by climate change, and hence propose an intervention.





# SETTING THE STAGE

UNFCCC LDC Expert Group (LEG)

Training materials on implementation of NAPAs





UNITED NATIONS FRAMEWORK CONVENTION ON CLIMATE CHANGE

## **LDC Work Programme**

- Strengthening existing and, where needed, establishing, national climate change secretariats and/or focal points to enable the effective implementation of the Convention and the Kyoto Protocol, in the least developed country Parties;
- ii. Providing training, on an ongoing basis, in negotiating skills and language, where needed, to develop the capacity of negotiators from the least developed countries to participate effectively in the climate change process;
- Supporting preparation and implementation of national adaptation programmes of action (NAPAs);
- iv. Promotion of public awareness programmes to ensure the dissemination of information on climate change issues;;
- Development and transfer of technology, particularly adaptation technology (in accordance with decision 4/CP.7).
- vi. Strengthening of the capacity of meteorological and hydrological services to collect, analyse, interpret and disseminate weather and climate information to support implementation of national adaptation programmes of action.





# The LDC Expert Group (LEG)

#### Established by decision 29/CP.7 to;

- To provide technical guidance and advice on the preparation and implementation strategy of NAPAs, including the identification of possible sources of data and its subsequent application and interpretation, upon request by LDC Parties;
- To develop a work programme that includes the implementation of NAPAs taking into account the Nairobi work programme;
- To serve in an advisory capacity for the preparation and implementation strategy of NAPAs through, inter alia, workshops, upon request by LDC Parties;
- To advise on capacity-building needs for the preparation and implementation of NAPAs and to provide recommendations, as appropriate, taking into account the Capacity Development Initiative of the GEF and other relevant capacity-building initiatives;
- To facilitate the exchange of information and promote regional synergies, and synergies with other multilateral environment conventions, in the preparation and implementation strategy of NAPAs;
- To advise on the mainstreaming of NAPAs into regular development planning in the context of national strategies for sustainable development





UNITED NATIONS FRAMEWORK CONVENTION ON CLIMATE CHANGE

# **Update on NAPAs**

- · 44 NAPAs submitted to the UNFCCC secretariat
- Remaining 4 are expected to be completed by 2010.
- NAPAs identify a total of 450 urgent and immediate adaptation needs with an average of 11 priority projects per country.
- Total funding required to implement these projects is USD 2 billion.
- As of 12 April 2010, 16 projects have been CEO endorsed and 13 others are expected to be CEO endorsed by the end of 2010.
- A total of 7 PIFs have been approved by the CEO of the GEF and the GEF Council, and 6 more PIFs are pending clearance by the CEO and approval by the GEF Council.





# **Key issues in NAPA development and implementation**

- · Lack of human capacity;
- · Long delays;
- · Changing procedures.

#### Other specific issues in relation to the GEF project cycle for LDCF projects include:

- · Choosing or changing an implementing agency;
- · Lack of clarity on number of projects eligible for submission;
- · Eligibility of different sources of funds to meet co-financing requirements;
- Nature and scope of additional assessment work required implementation;
- The degree of access to other funds managed by the GEF (in addition to the LDCF) to support adaptation and NAPA implementation;
- · Coordination of budgeting and implementation of projects.





UNITED NATIONS FRAMEWORK CONVENTION ON CLIMATE CHANGE


# The training workshops

- Following request from Parties, the LEG is conducting training on the design of NAPA implementation strategies and preparation of projects.
- The training is conducted through regional workshops organized in three languages, English, French and Portuguese.
- In total there will be five workshops: for the African Anglophone LDCs, Francophone LDCs, Lusophone LDCs, Asian LDCs and South Pacific LDCs.









UNFCCC LDC Expert Group (LEG)

Training materials on implementation of NAPAs





UNITED NATIONS FRAMEWORK CONVENTION ON CLIMATE CHANGE

## What is the Step-by-Step Guide?

- One of the challenges faced by project developers is how to transform urgent and immediate adaptation needs into sound project proposals for submission to the GEF and other agencies.
- This transition from NAPA preparation to project implementation requires a concerted effort to build the necessary skills in LDCs to ensure successful implementation of adaptation activities.
- The LEG then developed the Step-by-Step Guide for Implementation of NAPAs
  - to assist project developers in LDCs and other stakeholders to prepare financing proposals for NAPAs that will meet the standards of the LDCF and those of other financing windows.
- The guide targets LDC NAPA teams, including officers in government agencies and the non-governmental community, as they plan the implementation of NAPAs, and GEF agency officers working on NAPA projects at the country level





# Key features of the Step-by-Step Guide

- · The Guide is divided into 3 main sessions
  - Introduction:
  - Implementation Planning; and
  - Quick Guide to the LDCF.
- · It contains 6 fundamental steps on NAPA implementation
  - Step 1: Preparation of Implementation
  - Step 2: Designing an Implementation Strategy for the NAPA
  - Step 3A: Option to Implement One Project Project-Based Approach
  - Step 3B: Option to Design the Implementation of the Whole NAPA A Programmatic Approach
  - Step 4: PIF Processing PIF Approval Process
  - Step 5: Project Preparation Grant (PPG)
  - Step 6: GEF CEO Endorsement
- The guide further contains helpful tools for designing projects, a variety of adaptation options and project examples.





UNITED NATIONS FRAMEWORK CONVENTION ON CLIMATE CHANGE

# When and how to use the Step-by-Step Guide?

- · When deciding on an approach to implement the NAPA
- If revisions to the NAPA are found necessary or if NAPA priorities have changed
- Whenever attempting to design an adaptation project from the NAPAs
- The Guide can also be an important tool in designing a larger scope of climate change projects





# Where to find the Step-by-Step Guide?

- NAPA implementation training workshops
- By writing to the UNFCCC secretariat

UNFCCC Secretariat Martin-Luther-King Strasse 8 D-53175 Bonn, Germany

LDC Portal

http://www.unfccc.int/ldc

· LEG outreach events







# INTRODUCTION TO THE GEF AND LDCF

Global Environment Facility (GEF)

Training materials on implementation of NAPAs





UNITED NATIONS FRAMEWORK CONVENTION ON CLIMATE CHANGE

# THE LEAST DEVELOPED COUNTRIES FUND (LDCF)

### • Background:

- Established by the UNFCCC COP 7 in Marrakech, 2001 to support implementation of the LDC Work Programme
- Initial guidance given to GEF on funding for the preparation of NAPAs as a priority
- NAPA preparation operationalized by GEF in April 2002
- Additional COP guidance given to GEF on implementation of NAPAs at COP 8 (December 2005)
- NAPA implementation operationalized by GEF in May 2006.
- Additional COP guidance given to GEF to fund additional elements of the LDC Work Programme in December 2008





# THE LEAST DEVELOPED COUNTRIES FUND (LDCF)

#### · Financial situation:

- USD 221 million pledged by 22 donors (Mai 2010)
- Each eligible country able to access up to USD 5-6 million, based on the principle of equitable access as of June 2009.
- Prior to June 2009, each country to access up to USD 3.6 million.





UNITED NATIONS FRAMEWORK CONVENTION ON CLIMATE CHANGE

### **GEF's ROLE AS MANAGER OF THE LDCF**

### Key role of the GEF in NAPA process is to:

- · Provide financial oversight for the LDCF and its pipeline.
- · Facilitate fund-raising from donors
- · Organize and facilitate LDCF/SCCF Council meetings
- Report to UNFCCC and CMP
- Screen projects to assure consistency with agreed criteria (LDCF programming paper - GEF/C.28/18), COP guidance and NAPA priorities.

#### The role of the GEF is NOT to:

- · Overrule NAPA priorities as stated in the NAPAs.
- Micro-managing project activities, budget or implementation arrangements.
- Deliberately slow or block access to funding by complicating approval. procedures or setting too demanding technical standards.
- Manage country-agency relations.





# LDCF project cycle - Overview



- **PIF**: A brief concept description, including indicative activities, budget and implementation arrangements. <u>PURPOSE: To determine general eligibility for LDCF funding.</u>
- **PPG**: A request for financial support for development of a more comprehensive project proposal (CEO endorsement).
- CEO endorsement: A comprehensive project description, including detailed project argumentation, description of activities, budget, implementation arrangements, etc. <u>PURPOSE: To demonstrate a fully</u> developed project ready for implementation.





UNITED NATIONS FRAMEWORK CONVENTION ON CLIMATE CHANGE

# LDCF project cycle

## Pre PIF activities (GEF not involved)

- Project idea (based in NAPA priorities)
- Identifying implementing partner (among the 10 GEF Agencies)
- · Develop project concept into PIF/PPG submission





# LDCF project cycle - PIF submission – fundamental review criteria

- · Basic project idea (additional cost argument):
  - What is the likely baseline development for the targeted sector without LDCF investment?
  - What are the CC vulnerabilities?
  - What are the <u>specific additional activities</u> to be implemented to make baseline development (more) 'climate resilient'?
- Implementation set up
  - Who will implement project and why (including comparative advantage of implementing agency and executing agency)?
  - Coordination with existing projects and programmes to avoid duplication of activities
- · Indicative budget and 'co-financing'
- · Fit with NAPA priorities (very important)





UNITED NATIONS FRAMEWORK CONVENTION ON CLIMATE CHANGE

# LDCF project cycle – PIF submission and Processing

- → PIFs are reviewed by Secretariat on a rolling basis (max 10 working days)
- → Generally, if the above 4 issues are described in a clear and technically sound way, the PIF will be cleared for work program inclusion and subsequently web posted for Council consideration for 4 weeks. Once approved, funds are reserved for the project (but not paid out), pending the submission of a fully developed project within 18 months (CEO endorsement).
- → If the above 4 issues are <u>not</u> sufficiently described, or if the secretariat find technical or budgetary issues in the PIF, a review sheet will go back to the agency with a clear description of the issues blocking the proposal from being cleared.
- → PIF can be resubmitted at any time (another 10 working days for review)





# LDCF project cycle – PPG submission

- As soon as the PIF is cleared by the CEO (even if not yet approved by Council) the project is eligible for a Project Preparation Grant (PPG)
- Usually PIF and PPG are submitted together to facilitate speedy processing
- The PPG proposal must clearly describe a process toward developing the full project proposal (CEO endorsement), including a budget, and schedule of activities to be implemented.
- PPG's are approved directly by the CEO (no web posting)





UNITED NATIONS FRAMEWORK CONVENTION ON CLIMATE CHANGE

# LDCF project cycle – CEO Endorsement – Key review criteria

- **Detailed description of the 4 issues mentioned above** at this point project components, specific (additional) project activities (based on baseline/adaptation alternative scenario argumentation), budget, and implementation set-up, should be <u>fully established</u>.
- M&E framework including clear 'impact indicators' to measure project impact (as opposed to solely 'process indicators')
- Letters of endorsement for co-financing
- → LDCF projects are endorsed directly by CEO, but web posted for Council information for 4 weeks. Once Endorsed, funds are released to Implementing agency to start implementation.





# **GEF AGENCIES - COMPARATIVE ADVANTAGES**

- · Currently 10 GEF agencies
  - Asian Development Bank (ADB)
  - African Development Bank (AfDB)
  - European Bank for Reconstruction and Development (EBRD)
  - Food and Agriculture Organization (FAO)
  - Inter-American Development Bank (IADB)
  - International Fund for Agricultural Development (IFAD)
  - United Nations Development Programme (UNDP)
  - United Nations Environment Programme (UNEP)
  - United Nations Industrial Development Organization (UNIDO)
  - The World Bank (WB).





UNITED NATIONS FRAMEWORK CONVENTION ON CLIMATE CHANGE

# THANK YOU!



UNFCCC



### Fact Sheet

### GEF Agencies and their comparative advantages in relation to NAPAs

- (a) Asian Development Bank (ADB)'s comparative advantage for LDCs includes investment projects at the country and multi-country level in Asia as well as the ability to incorporate capacity building and technical assistance into its projects. ADB has strong experience in the fields of energy efficiency, renewable energy, adaptation to climate change and natural resources management, including water and sustainable land management.
- (b) African Development Bank (AfDB)'s comparative advantage for LDCs lies in its capacity as a regional development bank. The AfDB is, however, in the initial stages of tackling global environmental issues. Its environmental policy has only recently been approved and is in the process of being integrated into operations. The AfDB will focus on establishing a track record for environmental projects related to the GEF focal areas of Climate Change (adaptation, renewable energy and energy efficiency), Land Degradation (deforestation, desertification) and International Waters (water management and fisheries).
- (c) European Bank for Reconstruction and Development (EBRD)'s comparative advantage for LDCs lies in its experience and track record in market creation and transformation, and ensuring sustainability through private sector (including small- and medium-sized enterprises) and municipal environmental infrastructure projects at the country and regional level in the countries of eastern and central Europe and central Asia, especially in the fields of energy efficiency, mainstreaming of biodiversity and water management.
- (d) Food and Agriculture Organization (FAO)'s comparative advantage for LDCs is its technical capacity and experience in fisheries, forestry, agriculture, and natural resources management. The FAO has strong experience in sustainable use of agricultural biodiversity, bioenergy, biosafety, sustainable development in production landscapes, and integrated pest and pesticides management. FAO's six priority action areas for climate change adaptation in agriculture, forestry and fisheries are: data and knowledge for impact assessment and adaptation; governance for climate change adaptation; livelihood resilience to climate change; conservation and sustainable management of biodiversity; innovative technologies; improved disaster risk management.

### Fact Sheet

- (e) Inter-American Development Bank (IADB)'s comparative advantage for LDCs includes investment projects at the country and regional level in Latin America and the Caribbean. IDB finances operations related to the following GEF focal areas: Biodiversity (protected areas, marine resources, forestry, biotechnology), Climate Change (including biofuels), International Waters (watershed management), Land Degradation (erosion control), and POPs (pest management).
- (f) International Fund for Agricultural Development (IFAD)'s comparative advantage for LDCs lies in its work related to land degradation, rural sustainable development, integrated land management, and its role in the implementation of the UN Convention to Combat Desertification. IFAD has been working intensively in marginal lands, degraded ecosystems and in post-conflict situations.
- (g) United Nations Development Programme (UNDP)'s comparative advantage for LDCs lies in its global network of country offices, its experience in integrated policy development, human resources development, institutional strengthening, and nongovernmental and community participation. UNDP assists countries in promoting, designing and implementing activities consistent with both the GEF mandate and national sustainable development plans. UNDP also has extensive inter-country programming experience. Regarding adaptation activities the UNDP website says: "UNDP assists countries to develop overarching national adaptation programmes where climate change risks are routinely considered as part of national planning and fiscal policies formulation. Such activities ensure that information about climate-related risks, vulnerability, and options for adaptation are incorporated into planning and decisionmaking in climate-sensitive sectors (e.g. agriculture, water, health, disaster risk management and coastal development), as well as into existing development plans and poverty reduction efforts (e.g. Poverty Reduction Strategies Papers PRSPs)".
- (h) **United Nations Environment Programme (UNEP)**'s comparative advantage for LDCs is related to its being the only United Nations organization with a mandate derived from the General Assembly to coordinate the work of the United Nations in the area of environment and whose core business is the environment. UNEP's comparative strength is in providing the GEF with a range of relevant experience, proof of concept, testing of ideas, and the best available science and knowledge upon which it can base its investments. It also serves as the Secretariat to three of the MEAs (multilateral environment agreements), for which GEF is the/a financial mechanism. UNEP's comparative advantage also includes its ability to serve as a broker in multi-stakeholder consultations.

Regarding adaptation activities, the UNEP website says: "UNEP is helping developing countries to reduce vulnerabilities and build resilience to the impacts of climate change.

### Fact Sheet

UNEP will build and strengthen national institutional capacities for vulnerability assessment and adaptation planning, and support national efforts to integrate climate change adaptation measures into development planning and ecosystem management practices. The work will be guided by and contribute to the Nairobi Work Programme on Impacts, Vulnerability and Adaptation. UNEP will also work to promote sustainable land use management and reduced emissions from deforestation and degradation, bridging adaptation and mitigation".

- (i) United Nations Industrial Development Organization (UNIDO)'s comparative advantage for LDCs is that it can involve the industrial sector in GEF projects in the following areas: industrial energy efficiency, renewable energy services, water management, chemicals management (including POP and ODS), and biotechnology. UNIDO also has extensive knowledge of small and medium enterprises (SMEs) in developing and transition economy countries.
- (j) **The World Bank's** comparative advantage for LDCs is as a leading international financial institution at the global scale in a number of sectors, similar to the comparative advantage of the regional development banks. The World Bank has strong experience in investment lending focusing on institution building, infrastructure development and policy reform across all the focal areas of the GEF.

### **UPDATING AND REVISING THE NAPA**

UNFCCC LDC Expert Group (LEG)

Training materials on implementation of NAPAs





UNITED NATIONS FRAMEWORK CONVENTION ON CLIMATE CHANGE

## Possible reasons to revise NAPAs

- · Changes in climate and climate risks, and hence vulnerabilities
- Emergence of new information, scientific data or knowledge that changes the order of priorities
- Climate related disasters that highlight a different urgent adaptation need
  - Projects can only be funded through the LDCF if they appear as a ranked priority in the NAPA
- NAPA project profiles can also be revised to accommodate revised cost estimates
  - Important to ensure that the NAPA reflects the *real* costs of interventions, rather than what is believed to be available in terms of funding at the moment





## How to revise a NAPA

As detailed in the Step-by-Step Guide, a NAPA can be revised as follows:

# 1: Establish rationale

Identify the need for revision and the type of revision needed

# 2: Undertake revisions

steering group and revise risks and vulnerability assessments, rank adaptation options and priorities, update project profiles

# 3: Endorse and submit

Ensure the revised NAPA is endorsed and formally submitted to the UNFCCC





UNITED NATIONS FRAMEWORK CONVENTION ON CLIMATE CHANGE

### Guidelines

#### a) Review the NAPA

- Identify reason for revision/update
- Identify a starting point

### b) Reconvene a multi-stakeholder NAPA steering group to:

- Compile updated information on the risks and status of the implementation of existing NAPA priorities
- · Reconsider priorities
- Create a new list of priority activities and updated project profiles
- Prepare a revised implementation strategy





### Guidelines

#### c) Endorsement and submission

- Have document revised by the relevant national authorities
- Prepare a cover letter indicating nature of revision/update
- Submit documents to the secretariat via the national focal point

### d) Post-processing and analysis

- The secretariat will update UNFCCC website, inform GEF of submission and update online database of NAPA projects
- LEG will analyze submitted information and report to the Subsidiary Body for Implementation





UNITED NATIONS FRAMEWORK CONVENTION ON CLIMATE CHANGE

### Other considerations

- Revisions limited to project costs can be undertaken during project development
- More comprehensive revisions to the NAPA can help accommodate for programmatic approaches to implementation
- · NAPA revision costs depend on:
  - national requirements for endorsement and consultation
  - the extent of the revisions needed
- Countries are free to consider the resources required according to the anticipated outcome (updated/revised document)
- Costs for revising the NAPA could be integrated in a current project development phase (vulnerability studies) or project implementation (institutional reforms)
- · The issue of revising NAPAs is open and a national decision
- further guidance is available through the LEG, document SBI 2009/13





# **DESIGNING AN IMPLEMENTATION STRATEGY**

UNFCCC LDC Expert Group (LEG)

Training materials on implementation of NAPAs





UNITED NATIONS FRAMEWORK CONVENTION ON CLIMATE CHANGE

# The need for an implementation strategy

- Expresses the preferred approach to NAPA implementation
  - Project vs programme
  - Approaches to multiple sources of funding
- · Setting priorities
  - Selecting among NAPA priorities
  - Costs, expected outcomes
- · Developing partnerships and coordination
  - Defining and clarifying roles and responsibilities
  - Coordinating with other baseline activities
- · Facilitate the process
  - Develop clear internal and external processes
  - Facilitate coordination and continuity





# **Options for implementing NAPAs**

### O Single project

- Advantages: quicker shift to implementation, early demonstration of progress, pilot approaches
- Disadvantages: long-term uncertainty, repetitive process, higher transaction costs
- O Programmatic approaches
  - · Advantages: NAPA continuum, comprehensive results
  - Disadvantages: partial funding, more complex processes
- O Single Agency
  - Single set of procedures, clear lines of accountability; easier for single projects?
- O Partnerships
  - · Stronger support, higher co-financing?





UNITED NATIONS FRAMEWORK CONVENTION ON CLIMATE CHANGE

## Programme vs. Project Approach

- A programme is ...
  - High-Level: a coherent approach to planning and implementing adaptation at strategic, regulatory, budgetary, and operational levels
  - Strategic e.g. long and medium term objectives
  - Broad-Based: a partnership approach that involves multiple sectors, types of partners and funding mechanisms around a set of broadly agreed objectives
- **Projects** are generally smaller interventions with clear discrete boundaries, time horizons and funding modalities
- A Programme will in most cases be implemented through a set of interlinked projects (both full and medium sized projects)





# Programme vs. Project

### **Examples**

### Programme

**TerrAfrica** – because it addresses a large set of strategic policy issues related to land degradation, across countries, with a large number of partners and funders, and is implemented through a set of discrete national projects

National Agricultural Revitalization Programme – because it addresses multiple drivers of agricultural development, through multiple sectors, with multiple national and international partners, and aims at achieving long term goals

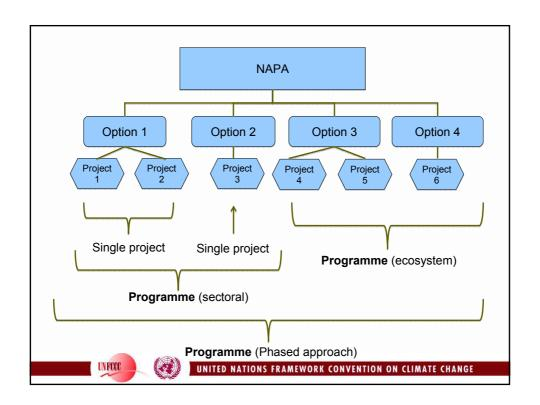
### Project

Promoting resilient rice cultivation practices in Madagascar – because it addresses a single dimension of vulnerability in a single sector, with a single funding partner and a set of well-defined, time-bound interventions

Strengthening water supply systems in the arid regions of North-west Country – because it aims to implement a set of simple, focussed activities, within a set time, in a single sector, to address a single issue.







### How to decide

A programmatic approach for NAPA implementation can be useful to:

- Address adaptation across all key economic sectors
- Implement all the NAPA priorities throughout the country
- Address all aspects of vulnerability in a given sector
- Generate broad-based national and international partnerships and funding packages
- Create simplified and high-level implementation mechanisms for the NAPA

The decision to opt for a programmatic approach should not be determined only by the level of available funding available now, but by the scope and level of objectives.





UNITED NATIONS FRAMEWORK CONVENTION ON CLIMATE CHANGE

## Issues in defining the strategy

- Scale
  - · Small-scale/Local/Community Level
  - · Activities in Coastal Areas
  - Urban Areas
  - Sub-national Level Projects & Activities
  - Integrated River Basin Management
  - National Level Projects & Programmes including Sector-wide approaches
  - Regional Multinational Project Activities & Programmes
  - · Global Level Activities & Projects
- Need for NAPA update?
  - An open option, that can be done according to set guidance (SBI/LEG)





# **Key decisions – Single Project approach**

- National Implementation Institution
- Understanding baseline activities and costing the project
- Selecting funding sources
- Selecting an Implementation Agency
- Formulating the funding proposal





UNITED NATIONS FRAMEWORK CONVENTION ON CLIMATE CHANGE

# **Key Decisions – Programme Approach**

- National Implementation Team or coordinating and supervisory mechanisms
- Prioritizing implementation phases/components
- Selecting implementing partners (national)
- · Understanding baseline activities and costing
- Selecting funding sources (and attributing to components)
- Selecting Implementing Agency(ies) (international)
- Formulating funding proposal (Programme Framework Document for GEF, that articulates the priorities, and identify the initial set of projects and/or project ideas to launch the Program)





# Key decisions - institutional mechanisms

### Continuity

- Single project approach: integrate NAPA sectoral experts in project development team?
- Programme approach: NAPA development team becomes NAPA implementation team?

### Capacity

- Single project approach: project development and management capacities vary across institutions
- Programme approach: harmonize capacities and tools for project development and management?





UNITED NATIONS FRAMEWORK CONVENTION ON CLIMATE CHANGE

# **Key decisions - institutional mechanisms**

#### Costs

- Single project approach: each project to have its own steering committee and management units?
- Programme approach: how to maintain a single oversight mechanism?

### Coordination

- Single project: how to coordinate multiple projects?
- Programme approach: how to link different segments of NAPA together?





# GUIDE TO THE FIRST PRACTICAL SESSION

UNFCCC LDC Expert Group (LEG)

Training materials on implementation of NAPAs





UNITED NATIONS FRAMEWORK CONVENTION ON CLIMATE CHANGE

# **Overview of practical sessions**

- Groups will be randomly assigned, to last for the entire duration of the workshop
- Each group will be given a NAPA case study
- · Case study material:
  - A summary of key vulnerabilities as contained in the NAPA
  - A list of NAPA priority projects with costs
  - A graph depicting the NAPA as a flowchart
  - Two graphs illustrating potential baseline development programming (PRSP or equivalent, UNDAF or equivalent)
- Each of the practical sessions is designed to take you a step further towards the design of a full project
- Decisions you make during the first session will have an impact on your choices for the next sessions





# **Overview of practical sessions**

Defining an Implementation Strategy

- Defining overall approach
- Defining an Implementation Selecting an Implementing Agency
  - Creating a NAPA team
  - Identifying Baseline activities

## Defining Concept Frameworks

- Defining project/programme objective
- Explaining Climate Change Rationale
- Describing components, outcomes and outputs

# Detailing Results Frameworks

- Defining Activities
- Designing Monitoring and Evaluation elements (indicators)





UNITED NATIONS FRAMEWORK CONVENTION ON CLIMATE CHANGE

# **Objectives of session 1**

- Overall objective: to make the key decisions involved in transitioning to implementation
  - To define an implementation strategy (programme, project)
  - To select an implementation agency (comparative advantage)
  - To define the NAPA implementation team
  - To identify baseline activities





### **Guidelines**

- Select priorities to implement among those included in the materials
- Refer to the Step-by-Step Guide and the day's presentations for more information on programme vs. project approaches
- Refer to the Fact Sheet on GEF Agencies for the selection of Implementing Agency
- Information on Baseline activities can be found in the maps of PRSPs and other programmes. Where possible indicate the cost.
- Select only baseline activities that are of direct relevance to your project or programme





## **Working Session 1 - Defining an implementation strategy**

## <u>Template</u>

Group #	Country Case Study	
1. Define the select rationale.	ed implementation strateg	y for the NAPA and explain your
a) Select an approacl	h (Project or Programme)	
⇒ Project Appro	oach	
Select priority projec	ct(s) from the NAPA	
<ul><li>— → Programme A</li></ul>	pproach	
Type of programme	(select one among the choice:	s below)?
Sectoral	Specify:	
Geographic	Specify:	
Ecosystem	Specify:	
Phased	Specify:	
b) Explain your ratio	<u>nale</u>	

<ol> <li>Describe your selected implementation arrangements/team.</li> <li>Select an Implementing Agency (or Implementing Agencies) and explain your rationale.</li> </ol>				
Rationale:				
4. Identify baseline activities a	and, where possible, their costs			
5. Please add any other comme	ents or questions			

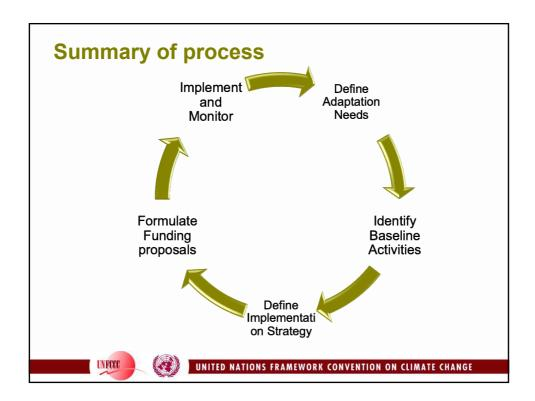
# FORMULATING FUNDING PROPOSALS

UNFCCC LDC Expert Group (LEG)

Training materials on implementation of NAPAs







## **Developing Funding Proposals – Basic** Requirements

- Justification
  - Project: climate change rationale for activities
  - Programme: sector-based or whole NAPA?
- · Baseline and context
  - Project: directly related activities, policies, projects
  - Programme: country context, sector context
- · Defining results
  - Project: outcomes and results per activity
  - Programme: "Adaptation Development Goals"
- Costing





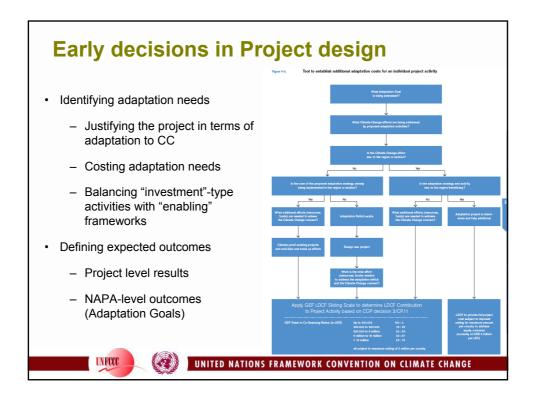
UNITED NATIONS FRAMEWORK CONVENTION ON CLIMATE CHANGE

## Early decisions in Project design -**Identifying Baseline Activities**

- Main national development plans, programmes and activities
- National policies on key sectors
- Poverty reduction policies
- Economic growth strategies and National investment budgets
- Governance policies (i.e. decentralization)
- Scientific and technical investments (data infrastructure)
- Disaster preparedness plans
- Development partner strategies, plans and projects







## Early decisions in Project design

- Baseline activities and costs a key element of understanding cofinacing.
- « Baseline » represents anything that is already going on related to the project intervention.
  - Projects already being implemented
  - Policies being pursued by national government
  - Investment programmes implemented at national level
- · These activities have a value, which is the « baseline costs »
- The cost of adaptation is the cost of implementing additional activities
  to these ongoing initiatives, or the cost of changing these ongoing
  initiatives to make them resilient to climate change.
- In the case of NAPA implementation, the value of « baseline » activities is ALSO the amount of co-financing you can mobilize.







### PROJECT IDENTIFICATION FORM (PIF)

PROJECT TYPE: (choose project type) THE LEAST DEVELOPED COUNTRIES FUND FOR CLIMATE CHANGE (LDCF)<sup>1</sup>

#### **Submission Date:**

**GEFSEC PROJECT ID<sup>2</sup>: GEF AGENCY PROJECT ID:** 

**COUNTRY(IES): PROJECT TITLE:** 

**GEF AGENCY(IES)**: (select), (select), (select)

OTHER EXECUTING PARTNER(S): **GEF FOCAL AREA:** Climate Change

INDICATIVE CALENDAR (mm/dd/yy)				
Milestones	<b>Expected Dates</b>			
Work Program (for FSP)				
CEO Endorsement/Approval				
Agency Approval Date				
Implementation Start				
Mid-term Review (if planned)				
Project Closing				

#### A. PROJECT FRAMEWORK

Project Objective:								
Project Components	Indicate whether Investment, TA, or STA <sup>b</sup>	Expected Outcomes	Expected Outputs		ve LDCF ncing <sup>a</sup>	Indicat Finan		<b>Total (\$)</b> c = a+b
	1A, or \$1A			(\$) a	%	(\$) b	%	
1.								
2.								
3.								
4.								
5.								
6.								
7. Project management	•		•					
Total project costs				A0		В0		0

List the \$ by project components. The percentage is the share of LDCF and Co-financing respectively to the total amount for the component.

#### B. INDICATIVE CO-FINANCING FOR PROJECT BY SOURCE AND BY NAME (in parenthesis) if available. (\$)

Sources of Co-financing	Type of Co-financing	Project
Project Government Contribution	(select)	
GEF Agency(ies)	(select)	
Bilateral Aid Agency(ies)	(select)	
Multilateral Agency(ies)	(select)	
Private Sector	(select)	
NGO	(select)	
Others	(select)	
Total co-financing		В0

LDCF.PIF-Template-Guidelines-December 2008

TA = Technical Assistance; STA = Scientific & Technical Analysis

This template is for the use of LDCF Adaptation projects only.

Project ID number will be assigned initially by GEFSEC. If PIF has been submitted earlier, use the same ID number as PIF.

C. INDICATIVE FINANCING PLAN SUMMARY FOR THE PROJECT (\$)

	Previous Project Preparation Amount (a) <sup>3</sup>	Project (b)	Total $c = a + b$	Agency Fee
LDCF		A		
Co-financing		В		
Total	0	0	0	0

D. FOR MULTI AGENCIES/COUNTRIES (IN \$)1

GEF		(in \$)			
Agency	Country Name	Project (a)	Agency Fee (b) <sup>2</sup>	Total (c) c=a+b	
(select)					
Total LDC	CF Resources	0	0	0	

1 No need to provide information for this table if it is a single country and/or single GEF Agency project.

#### **PART II: PROJECT JUSTIFICATION**

- A. STATE THE ISSUE, HOW THE PROJECT SEEKS TO ADDRESS IT, AND THE EXPECTED ADAPTATION BENEFITS TO BE DELIVERED:
- B. DESCRIBE THE CONSISTENCY OF THE PROJECT WITH NATIONAL/REGIONAL PRIORITIES/PLANS:
- C. DESCRIBE THE CONSISTENCY OF THE PROJECT WITH LDCF ELIGIBILITY CRITERIA AND PRIORITIES:
- D. OUTLINE THE COORDINATION WITH OTHER RELATED INITIATIVES:
- E. DESCRIBE ADDITIONAL COST REASONING:
- F. INDICATE THE RISK THAT MIGHT PREVENT THE PROJECT OBJECTIVE(S) FROM BEING ACHIEVED AND OUTLINE RISK MITIGATION MEASURES:
- G. DESCRIBE, IF POSSIBLE, THE EXPECTED COST-EFFECTIVENESS OF THE PROJECT:
- H. JUSTIFY THE COMPARATIVE ADVANTAGE OF GEF AGENCY:

<sup>2</sup> Relates to the project and any previous project preparation funding that have been provided and for which no Agency fee has been requested from Trustee.

<sup>&</sup>lt;sup>3</sup> Include project preparation fundings that were previously approved and exclude PPGs that are awaiting for approval.

### PART III: APPROVAL/ENDORSEMENT BY OPERATIONAL FOCAL POINT(S) AND GEF AGENCY(IES)

## **A.** RECORD OF ENDORSEMENT OF GEF OPERATIONAL FOCAL POINT(S) ON BEHALF OF THE GOVERNMENT: (Please attach the <u>country endorsement letter(s)</u> or <u>regional endorsement letter(s)</u> with this template).

NAME	POSITION	MINISTRY	DATE (Month, day, year)

### B. AGENCY(IES) CERTIFICATION

This request has been prepared in accordance with LDCF policies and procedures and meets the LDCF					
criteria for project identification and preparation.					
Agency Coordinator,		Date	Project		
Agency name	Signature	(Month, day, year)	Contact Person	Telephone	Email Address

#### **LDCF PIF Preparation Guidelines**

Unlock instruction: The template, by default, is locked to allow the pull-down menu to function. However, in order to access the various documents through the hyperlink, the template has to be in an unlocked form. To unlock the template follow this path: Go to View >Toolbars>Forms. You will then see a pop up menu like this. Click on the right-most icon (a lock) to unlock.

When inputting information in the fields in the template, please use the "locked" mode.

<u>Length of PIF Submission</u>: We recommend the PIF to be as short as possible (4-8 pages), excluding Part III of the template.

<u>Submission date</u>: This is important so that Secretariat can keep track of the business standard calculation. Please put in the date that you actually submit the document to GEFSEC.

#### PART I: PROJECT IDENTIFICATION

The first part is the project core information and standard selections are provided to the extent possible for ease of preparation.

Indicative Calendar: All the dates are expected dates and subject to change as new developments unfold. The purpose of these dates is to have an approximate timeline for the project. For example, the expected CEO endorsement date for FSPs will be included in the PIF clearance letter from CEO to the Agencies. When deciding the date on CEO endorsement, please follow the project cycle paper provisions of not exceeding 22 months from PIF/work program approval by Council. For MSP approval date, the maximum is 12 months from the time the PIF is approved by CEO. The GEF Management Information System will be sending alerts to the Agencies about a month prior to the dates indicated in the letter to alert Agencies of the impending deadlines. It is therefore advisable that should there be any delay in the milestone dates in the endorsement/approval letter, Agencies should inform GEFSEC immediately and seek GEF CEO's concurrence to the new dates/milestones. For all other dates on the template (i.e. Agency approval, Mid-term review, etc.), Agencies should inform GEFSEC of any deviation from those indicated in the PIF template so that the GEFSEC database could be updated to reflect the changes. Agencies should also indicate any change in the milestone dates in its annual implementation reports submitted to GEFSEC. In order to avoid confusion on the various terms under the Indicative Calendar section, please refer to the definitions below:

**GEF Agency Approval** - The date on which the GEF Agency Board or Management approves the Grant proposal. This is equivalent to the WB's Board approval date, UNDP's Project Document's signature date, or IFAD's approval date.

**Implementation Start** - The date on which project becomes effective and disbursement can be requested. This is the equivalent to the WB's grant/legal agreement effectiveness date and UNDP's Project Document Signature Date. This is also the trigger date for the Trustee to allow Agencies to apply for disbursement.

**Project Closing** - This is the date when all project activities are financially committed, but not necessarily all disbursements completed. Generally, Agencies provide a grace period of 6 months, or more, for final disbursement after project closing, but the sums paid may not be increased from the amounts originally committed. Agencies should submit a report to GEFSEC and the Trustee on the financial closure of the project.

A. <u>Project Framework</u>: The main objective of the section is to sketch out the overall design of the project and to provide information about what the LDCF grant will finance in relation to other sources of funding.

Since many agencies utilize their own terminology for project design, it is important to clarify what the Secretariat is asking for under each heading. The definitions are based on those developed by OECD/DAC, *Glossary of Key Terms in Evaluation and Results-Based Management* (2002).<sup>4</sup>

**Project Objective** (refers to OECD/DAC *development objective*): intended impact contributing to adaptation benefits via one or more development interventions.

<sup>&</sup>lt;sup>4</sup> The full glossary in English, French and Spanish is posted on the following website: http://www.oecd.org/dataoecd/29/21/2754804.pdf

**Outcomes:** The likely or achieved short-term and medium-term effects of an intervention's outputs (e.g. reduced risk of famine due to improved and climate-resilient farming practices; improved access to drinking water due to climate-resilient water harvesting techniques; and regulations approved to reduce impact of climate change)

**Outputs:** The products, capital goods and services which result from a development intervention, and are relevant to the achievement of outcomes. Outputs should be as concrete as possible at this stage; if it is not possible to give a discrete number for quantitative outputs providing a quantitative range would be helpful (e.g. 10 to 30 staff trained to operate and maintain an early warning system, data capture in 3-5 regions of costal lowlands).

The **Project Component** is simply the division of the project into its major parts; an aggregation of a set of concrete activities (e.g. . capacity building, including institutional capacity; policy reform; investments in climate-resilient technologies and/or interventions at the sectoral level).

The indicative financing of the project should be broken down by Project Component. For each component also indicate whether it is of investment in nature, technical assistance, or scientific and technical analysis.

The percentage under the indicative LDCF and co-financing is the percentage of LDCF or co-financing to the total amount for the component, i.e. the amount listed under LDCF and Co-financing for a particular component will add up to 100% of the component total.

- B. <u>Indicative Co-financing for the project by source and by name (in parenthesis) if available, (\$)</u>: Indicate the estimated sources of co-financing by the co-financing source categories listed in the first column. Sources indicated are general categorization of co-financiers at this stage. However, if more specific information on the names of co-financiers is available, please include the names after the category (in parenthesis). In the column on types of co-financing, please pull down menu to select whether the co-financing is a grant, soft loan (or concessional loan according to OECD classification), hard loan, guarantee, in-kind contribution or unknown at this stage. Total co-financing in this table should match the co-financing total shown in the last column of Table C.
- C. <u>Indicative Financing Plan Summary for the Project (\$)</u>. Provide the total indicative SCCF grant and co-financing amounts. Please note that the co-financing amounts do not receive an Agency fee. Total in the Project column (last row, 3<sup>rd</sup> column) should match the total project costs amount in Table A (the last column by last row). In the project preparation column, please include only preparation funding received previously either through PDF-A or PDF-B in the second column. No new PPG amount should be included. In providing Agency fee amount, especially in Table B where there is split between/among Agencies, the rule is that total amount should not exceed 10% following the Fee Policy provisions. If for whatever reason the amount is less than 10%, please provide explanation since we will follow whatever amount Agency requested as long as it is within the 10% limit. The explanation should be included in the cover letter that accompanies the submission of PIF to GEFSEC.
- D. <u>For Multi Agencies/countries</u>: This table provides the share of the project amount by Agency and country. For single country and single Agency implemented projects, this table could be skipped. Total LDCF Resources amount indicated in this table must match the LDCF total shown in the last column of Table B. No PPG amount should be included in this table as this will be completed in a separate PPG request template.

#### **PART II: PROJECT JUSTIFICATION**

- A. Self-explanatory.
- B. Answer the question by stating if the proposed project is consistent with country priorities and how it builds on ongoing programs, policies and political commitments. Responding to this question will also show country ownership of this project.
- C. Describe the project's consistency with the LDCF eligibility criteria and priorities.
- D. Describe the coordination with other GEF agencies, organizations, and stakeholders involved in related initiatives; if similar projects exist in the same country/region, including GEF projects, report on synergies/complementarity with this proposal and demonstrate that there is no duplication.
- E. Describe additional cost reasoning for the project. LDCF support to adaptation projects follows the "additional cost" principle which distinguishes those projects from the usual GEF projects which are funded on the basis of incremental costs. The costs associated with meeting additional adaptation needs imposed on the country by the effects of climate change can be supported by the GEF through the LDCF. The cost associated with baseline development activities (that would occur anyway, also in the absence of climate change) are supported by co-financiers. The objective is to

5

describe what would happen without LDCF support and how the adaptation benefits would be generated? Justification for the requested LDCF grant as it relates to the achievement of decreased vulnerability and/or increased adaptive capacity to the adverse effects of climate change.

- F. Self-explanatory.
- G. The objective is to ensure that the selected adaptation measure is the least-cost option. If the cost-effectiveness analysis is not available at the time of PIF submission, outline the steps that project preparation would undertake to present cost-effectiveness at CEO endorsement.
- H. Use the matrix of comparative advantage as a guide (a link to the paper is provided). If the GEF Agency is within the comparative advantage matrix, there is no need to respond to this section. However, if the Agency has good reason to implement the project even though it is outside the comparative advantage matrix for the particular type of project that it is proposing, the Agency should provide justification in this section.

#### PART III: APPROVAL/ENDORSEMENT BY GEF OPERATIONAL FOCAL POINT(S) AND GEF AGENY(CIES).

- A. Record of endorsement of GEF Operational Focal Point (s) on behalf of the government. Agencies could add fields to this section if more than two countries are involved in the project. There are two types of endorsement letters linked to this section: one for regular projects while the other for regional projects, basically to provide a section where detailed information regarding the allocation of the project amount by focal area, by Agency and by country is provided.
- B. GEF Agency(ies) Certification: This section provides Agency's certification to the submission as well as contact information for project.

#### **Submission Date:**

Work Program

under the Program

Program completion

Milestones

Submission of last project

INDICATIVE CALENDAR

**Expected Dates** 

#### **PART I: PROGRAM INFORMATION**

GEFSEC PROGRAM ID<sup>1</sup>: GEF AGENCY PROGRAM ID:

**COUNTRY(IES):** 

**REGION:** 

PROGRAM TITLE: GEF LEAD AGENCY:

OTHER GEF AGENCIES: (select), (select), (select)

**GEF FOCAL AREA (s): (select)** 

**GEF-4 STRATEGIC PROGRAM(s)**: (see preparation guidelines section on exactly what to write)

EXPECTED NUMBER OF PROJECTS UNDER THE PROGRAM DURING CURRENT GEF TRUST FUND

REPLENISHMENT PERIOD:

A. INDICATIVE FINANCING PLAN SUMMARY FOR THE PROGRAM (\$)

	Total Program*	Total Project Amount + PPG included in the work program**	Agency Fee***
GEF			
Co-financing			
Total	0	0	0

<sup>\*</sup> Indicative maximum program amount for current replenishment period. Annex A provides the list of all potential projects.

#### B. INDICATIVE CO-FINANCING FOR THE PROGRAM (\$) (if details are available)

Sources of Co-financing	Name	Type of Co-financing	Amount
Project Government Contribution		(select)	
GEF Agency(ies)		(select)	
Bilateral Aid Agency(ies)		(select)	
Multilateral Agency(ies)		(select)	
Private Sector		(select)	
NGO		(select)	
Others		(select)	
Total co-financing			

#### C. GEF RESOURCES ANTICIPATED BY FOCAL AREA(S) FOR PROGRAM

Focal Area	Total Amount (\$) <sup>2</sup>
(select)	
TOTAL	0

Program ID number will be assigned by GEFSEC.

L:\GEFTF PFD template-December-08.doc 08/31/2010 5:13:49 PM

<sup>\*\*</sup> Total project amount included in the work program. This includes project amount and project and preparation funding.

<sup>\*\*\*</sup> Agency fee is based on the sum of the projects in the work program: project amount + PPG (amounts to the left).

Estimated maximum Program amount by focal area.

#### D. PROGRAM APPROVAL PROCEDURE

This program framework is to be submitted to Council for its consideration at one of its sixmonthly physical meetings (Month/Year). The program document identifies # of projects to be financed under the Program and presents # of PIFs for the concepts in this work program. Since some of the PIFs are not ready for presentation as part of the program framework, (i) the amount requested for the Program in this work program is \$##; and (ii) all other PIFs, once ready and cleared by the CEO, will be presented at subsequent work programs.

#### PART II: PROGRAMMATIC JUSTIFICATION

- A. OBJECTIVE OF THE PROGRAM:
- **B.** RATIONALE OF THE PROGRAM AND DESCRIPTION OF STRATEGIC APPROACH (including description of current barriers to achieve the stated objective):
- C. DISCUSS THE VALUE-ADDED OF THE PROGRAM VIS-À-VIS A PROJECT APPROACH (including cost-effectiveness):
- D. DESCRIBE THE POTENTIAL GLOBAL ENVIRONMENTAL BENEFITS DELIVERED BY THE PROGRAM:
- E. DESCRIBE THE CONSISTENCY OF THE PROGRAM WITH NATIONAL/REGIONAL PRIORITIES/PLANS (country ownership and driven-ness, project selection criteria if applicable):
- F. DESCRIBE THE CONSISTENCY OF THE PROGRAM WITH GEF STRATEGIES AND STRATEGIC PROGRAMS:
- G. JUSTIFY THE TYPE OF FINANCING SUPPORT PROVIDED WITH THE GEF RESOURCES:
- H. OUTLINE THE INSTITUTIONAL STRUCTURE OF THE PROGRAM INCL. COORDINATION AND MONITORING & EVALUATION:
- I. INDICATE RISKS, INCLUDING CLIMATE CHANGE RISKS, THAT MIGHT PREVENT THE PROGRAM OBJECTIVE(S) FROM BEING ACHIEVED, AND IF POSSIBLE INCLUDING MITIGATION MEASURES THAT WILL BE TAKEN:

## PART III: APPROVAL/ENDORSEMENT BY GEF OPERATIONAL FOCAL POINTS AND GEF AGENCY(IES)

## A. RECORD OF ENDORSEMENT OF GEF OPERATIONAL FOCAL POINT(S) ON BEHALF OF THE GOVERNMENT(S):

(Please attach the GEF OFP Endorsement Template-Program with this template).

NAME	POSITION	MINISTRY	DATE (Month, day, year)

#### **B. LEAD GEF AGENCY CERTIFICATION**

This request has been prepared in accordance with GEF policies and procedures, meets the GEF criteria for project identification and preparation, and has been validated by participating GEF Agencies.

Agency Coordinator, Agency name	Signature	Date (Month, day, year)	Project Contact Person	Telephone	Email Address

### LIST OF PROJECTS UNDER THE PROGRAM FRAMEWORK

Projects Submitted for Council approval in this work program*:									
	GEF Amount (\$)					<b>Expected</b>			
<u>Project Title</u>	Focal A	Area 1	Focal .	Area 2	TOT	<u>ral</u>	Agency Fee (\$)	<u>Total (\$)</u>	<b>Submission Date</b>
	Project	PPG	Project	PPG	Project	PPG	-		
1.									Same as program
2.									framework
3.									document
4.									
<u>Total</u>									
MSPs Submitted for CEO approval									
1.									
2.									
3.									
<u>Total</u>									
FSP Projects to be submitted in	<u>1 future w</u>	ork prog	grams:						
1.									
2.									
3.									
4.									
Total FSPs									
MSP Projects to be submitted for CEO Approval									
1.									
2.									
3.									
4.									
Total						·			

Note: Fill in the focal area split, if any. If more than two focal areas involved, add columns as necessary.

\* For multi-country programmatic approach, please add a column for country after the column of project title.

### ANNEX B

DESCRIPTION OF PROGRAM OBJECTIVES, OUTCOMES AND OUTPUTS

### ANNEX C

### PROGRAM RESULTS FRAMEWORK

#### **GEF Trust Fund Program Framework Document (PFD) Preparation Guidelines**

**Unlock instruction:** The template, by default, is locked to allow the pull-down menu to function. However, in order to access the various documents through the hyperlink, the template has to be in an unlocked format. To unlock the template follow this path: Go to **View >Toolbars>Forms**. You will then see a pop up menu like this.

Click on the right-most icon (a lock) to unlock.

When inputting information in the fields in the template, please use the "locked" mode.

<u>Submission date</u>: This is important so that Secretariat can keep track of the business standard calculation. Please put in the date that you actually submit the PFD to GEFSEC. Subsequent submission dates will be the date the document is resubmitted to GEFSEC after reflecting comments either from GEF Agencies, GEFSEC, Convention Secretariat or STAP.

#### PART I: PROGRAM INFORMATION

The first part is the Program core information and standard selections are provided to the extent possible for ease of preparation. The Strategic Programs for each focal area have to be filled in manually, due to limitations by Microsoft Word which prevented the provision of the full range selections for all focal areas. For convenience, the strategic programs (SP) in each focal area are listed below. Please write exactly as indicated below. For example, fill in **BD-SP1-PA**, not just SP1 or any other combination.

Biodiversity	Climate Change	International Waters	Land	POPs*	ODS*	SFM*
			Degradation			
BD-SP1-PA	CC-SP1-	IW-SP1-Coastal	LD-SP1-Agriculture	POPs-SP1-	ODS-SP1	SFM-SP1-
Financing	Building EE	Marine Fisheries		CapacityB		Financing
BD-SP2-	CC-SP2-	IW-SP2-Nutrient	LD-SP2- Forest	POPs-SP2-		SFM-SP2-PA
Marine PA	Industrial EE	Reduction		Investment		Networks
BD-SP3-PA	CC-SP3-RE	IW-SP3-	LD-SP3-Innovation	POPs-SP3-		SFM-SP3-
Networks		Freshwater Basins		Demonstration		LULUCF
BD-SP4-Policy	CC-SP4-	IW-SP4-				SFM-SP4-Policy
	Biomass	Toxics/Ice				·
BD-SP5-	CC-SP5-					SFM-SP5-Markets
Markets	Transport					
BD-SP6-	CC-SP6-					SFM-SP6-
Biosafety	LULUCF					Biomass
BD-SP7-						SFM-SP7-Forest
Invasive Spp.						
BD-SP8-						
CapacityB						

<sup>\*</sup> POPs = Persistent Organic Pollutants; ODS = Ozone Depleting Substance; SFM = Sustainable Forest Management

Indicative Calendar: All the dates are expected dates and subject to change as new developments unfold. The purpose of these dates is to have an approximate timeline for the Program. Expected date for work program is self-explanatory. All programmatic approach projects should have a time limit as to when the program will be completed. Hence, the Agencies should provide an expected date for the submission of the last project under the Program and the expected Program completion date.

- A. <u>Indicative Financing Plan Summary for the Program (\$)</u>. Provide the total indicative GEF grant and co-financing amounts for the Program (column 2) and project amounts plus PPG amounts submitted together with the PFD (column 3). Please note that the co-financing amounts do not receive an Agency fee. Total in the Program column (last row, 2<sup>nd</sup> column) should match the total amount in Table C. This is the estimated maximum amount for the Program which could include project preparation grant for the projects under the Program as well as Agency fees associated with each project (PIF).
- B. <u>Indicative Co-financing for the Program (\$)</u>: Indicate the estimated sources of co-financing by the co-financing source categories listed in the first column. Sources indicated are general categorization of co-financiers at this stage. However, if more specific information on the names of co-financiers is available, please include the names after the category (in parenthesis). In the column on types of co-financing, please pull down menu to select whether the co-

7

- financing is a grant, soft loan (or concessional loan according to OECD classification), hard loan, guarantee, in-kind contribution or unknown at this stage.
- C. <u>GEF Resources Anticipated by focal area(s) for Program</u>: This table provides the share of the Program amount by focal area.
- **D.** <u>Program Approval Procedure</u>: In accordance with revision of the Project Cycle paper concerning approval of programmatic framework document, please fill in the appropriate program amount and number of PIFs submitted with the program as well as those to be submitted in the future.

#### **PART II: PROGRAM JUSTIFICATION**

- A. Self-explanatory.
- B. Describe the rationale for proposing the program, including barriers to achieving the objective stated under A.
- C. Discuss the justification/value-added of the program approach as opposed to a project approach (incl. cost-effectiveness of a programmatic approach compared to a project approach).
- D. Self-explanatory.
- E. State if the proposed Program is consistent with country and/or regional priorities and how it builds on ongoing programs, policies and political commitments. Responding to this question will also show country ownership of this Program.
- F. Describe the Program's consistency with the GEF focal area strategies and fit with strategic programs. All Programs/projects have to be consistent with the focal area strategies to be eligible for GEF financing.
- G. Justify the type of financing support with resources provided by the GEF. For instance, explain the rationale to provide a loan rather than a grant, or setting up of revolving funds, etc
- H. Describe the role of the GEF Lead Agency for the Program and coordination with other GEF Agencies, organizations, and stakeholders involved in related initiatives; if similar projects exist in the same country/region, including GEF projects, report on synergies/complementarity with this proposal and demonstrate that there is no duplication. Also, describe the M&E system for the program, incl. institutional arrangements and the related budget.
- I. The objective is to ensure that in designing the Program, all risks, including climate change risk have been taken into consideration and that proper measures are in place and that the Program is resilient to climate change. Please outline the risk management measures, including improving resilience to climate change that the Program proposes to undertake.

### PART III: APPROVAL/ENDORSEMENT BY GEF OPERATIONAL FOCAL POINT(S) AND GEF AGENCY(IES).

- **A. RECORD OF ENDORSEMENT OF GEF OPERATIONAL FOCAL POINT(S) ON BEHALF OF THE GOVERNMENT(S):** (endorsement letter(s) should be attached with the PFD)
- **B.** LEAD GEF AGENCY CERTIFICATION: This section provides Agency's certification to the submission as well as contact information for the Program. Please note that all participating GEF Agencies need to validate the PFD prior to the certification by the GEF Lead Agency for the program.
- Annex A. List of Projects Under the Program Framework: This table has four parts and lists all the projects (FSPs and MSPs) under the Program. The first part includes all the projects (PIFs) that are ready and submitted together with the PFD for Council approval in this work program. The second part includes MSPs under the Program that have been submitted for CEO approval and are waiting for their PFD to be endorsed by Council before they can be approved. The third section lists all FSPs that are to be submitted under the Program in future work programs (FSPs), and the final section lists all MSPs to be submitted for CEO approval in the future.

Annex B: Description of Program Objectives, Outcomes and Outputs: self-explanatory

Annex C: Program Results Framework: self-explanatory

wb155260

## GUIDE TO SECOND PRACTICAL SESSION

UNFCCC LDC Expert Group (LEG)

Training materials on implementation of NAPAs





UNITED NATIONS FRAMEWORK CONVENTION ON CLIMATE CHANGE

## **Overview of practical sessions**

Defining an Implementation Strategy

- Defining overall approach
- Selecting an Implementing Agency
- Creating a NAPA team
- Identifying Baseline activities

Defining Concept Frameworks

- Defining project/programme objective
- Explaining Climate Change Rationale
- Describing components, outcomes and outputs

Detailing Results Frameworks

- Defining Activities
- Designing Monitoring and Evaluation elements (indicators)





## **Objectives of session 2**

- Overall objective: to begin the initial steps in designing a project proposal based on the NAPA
  - Define project/programme objective
  - Explain Climate Change Rationale
  - Describe components, outcomes and outputs





UNITED NATIONS FRAMEWORK CONVENTION ON CLIMATE CHANGE

## **Guidelines**

- Based on the decisions made in Session 1 on the implementation strategy, define the overall project concept.
- Identify the key climate change problem you are seeking to address (useful to differentiate with non-climate related problems)
- · State how you will address this problem: solutions, interventions
- Highlight the expected benefits from the interventions above.
- From this narrative, formulate an objective (refer to problem and solution)
- Divide your interventions into components (group activities according to similarities)
- Define the expected outputs (direct results of action) and outcomes (intermediate impacts) for the components.





## **Example**

- Climate change threats: changes in precipitation regime = impacts on agriculture.
- Proposed solutions: Revise water policy, promote irrigation technology, test water recycling technologies, implement rainwater harvesting, promote better water management at local level, undertake groundwater assessment studies, complete hydrological models for year 2100...
- **Expected benefits**: more resilient agricultural productivity, long-term food security, better knowledge...
- Objective: to address the impacts on agriculture from increased precipitation variability due to climate change in province X.





Component	Expected Outcome	Expected Outputs
Demonstration of water efficiency technology	- Increased water efficiency	-Drip-irrigation implemented in cassava culture -Waste-water treatment and recycling facility in place for livestock water supply -Rainwater harvesting systems in place at community level -Community-based water management committees are in place
2. Enhancing the science base for better water policy	- Increased knowledge on water and climate change - Improved decision-making at national level	Hydrological models for 2100 are produced for 3 water-basins     Hydro-geological assessments and models are produced for major aquifers     Water mobilization and management policy is revised

## **Working Session Template**

## **Working Session 2 – Defining project concept frameworks**

Group #	Country Case Study
Project or Programme Title:	
1. Briefly state the climate chan	ge issue, how the project seeks to address it and adaptation benefits
a. Issue:	
b. How the project seeks to address	sit
c. Expected adaptation benefits	
2. State the objective of your pr	oject/programme

## **Working Session Template**

## 2. Describe the various components and expected outcomes and outputs

Component	Expected Outcome	Expected outputs
1.	1.1	1.1.1
		1.1.2
	1.2	1.2.1
		1.2.2
2.	2.1	2.1.1
		2.2.2
	2.2	2.2.1
		2.2.2

## THE PROJECT PREPARATION PHASE

UNFCCC LDC Expert Group (LEG)

Training materials on implementation of NAPAs





UNITED NATIONS FRAMEWORK CONVENTION ON CLIMATE CHANGE

## **Purpose and Scope**

- · To provide time and resources for full project development
  - Detailed project reasoning
  - Confirmed budgets and co-financing
  - Address remaining technical issues
  - Detailed implementation plans
- · Typical PPP duration 12 months
- Average cost of a PPG is USD 100,000 (with additional cofinancing)





## **Describing Project preparation activities**

- · Common activities
  - Project site selection
  - Technical feasibility studies
  - Institutional analyses capacity assessments
  - Local consultations
  - Physical baseline assessments
  - Project documentation
  - Co-financing confirmations
  - Final implementation arrangements and workplans (Monitoring and Evaluation, stakeholder engagement, indicators)
- · Usually grouped by project component, with description of expected outputs





UNITED NATIONS FRAMEWORK CONVENTION ON CLIMATE CHANGE

## **Costing Project preparation activities**

- · Personnel costs, consultancies, stakeholder consultations, etc.
- · Costs have to be distributed
  - by project Component
  - by item of expenditure
- If working with more than one agency, the contribution of each agency should be spelled out (along with fees)



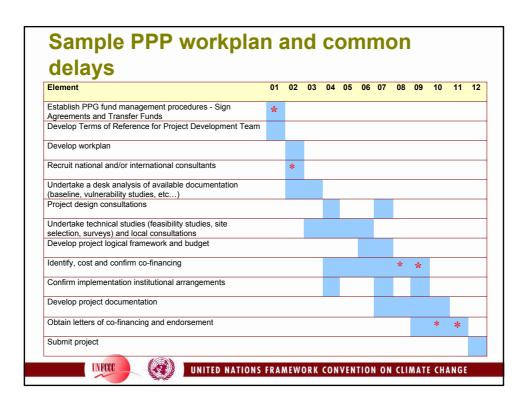


# **Key issues during Preparatory Phase**- PPG Management

- · Hiring and management of consultants
  - Building a team
  - Estimating personnel costs
  - Developing terms of reference
- · Work planning
- · Common hurdles in PPG management
  - Lack of human resources
  - Language
  - Administrative delays









### REQUEST FOR PROJECT PREPARATION GRANT (PPG)

PROJECT TYPE: (choose project type) THE LEAST DEVELOPED COUNTRIES FUND FOR CLIMATE CHANGE (LDCF)<sup>1</sup>

**Submission date:** 

GEFSEC PROJECT ID <sup>2</sup> :
GEF AGENCY PROJECT ID:
COUNTRY(IES):
PROJECT TITLE:
GEF AGENCY(IES): (select), (select), (select)
OTHER EXECUTING PARTNER(S):
GEF FOCAL AREA: Climate Change

### A. PROJECT PREPARATION TIMEFRAME

Start date of PPG	
Completion date of PPG	

#### B. PAST PROJECT PREPARATION ACTIVITIES (\$)

List of Past Project Preparation Activities	Output of the Activities	Project Preparation Amount (a)	Co-financing (b)	$   \begin{array}{c}     \text{Total} \\     c = a + b   \end{array} $
Total Project Preparation Financing		0	0	0

### C. PROPOSED PROJECT PREPARATION ACTIVITIES (\$)

Describe the PPG activities and justifications:							
List of Proposed Project Preparation Activities	Output of the PPG Activities	Project Preparation Amount (a)	Co-financing (b)				
<b>Total Project Preparation</b>	Financing	0	0	0			

#### D. FINANCING PLAN SUMMARY FOR PROJECT PREPARATION GRANT: (\$)

	Project Preparation	Agency Fee
GEF financing		
Co-financing		_
Total	0	0

3b-LDCF.PPG Template.doc

65

This template is for the use of LDCF Adaptation projects only.
 Project ID number will be assigned initially by GEFSEC. If PIF has been submitted earlier, use the same ID number as PIF.

### E. FOR MULTI AGENCIES/COUNTRIES

GEF Agency	Country Name/ Global	(in \$)							
		PPG (a)	Agency Fee (b)						
(select)									
(select)									
(select)									
(select)									
(select)									
(select)									
Total PPG I	Requested	0 0							

#### F. PPG BUDGET REQUESTING LDCF FINANCING

Cost Items	Total Estimated Person weeks (pw)**	LDCF	Co-financing (\$)	Total (\$)
Local consultants *				
International consultants*				
Travel				
Total PPG Budget		0	0	0

<sup>\*</sup> A separate Annex A for Consultant cost details should be included in this PPG Request.

### G. GEF AGENCY(IES) CERTIFICATION

This request has been prepared in accordance with LDCF policies and procedures and meets the LDCF criteria for project preparation.

Agency Coordinator, Agency name	Signature	Date (Month, day, year)	Project Contact Person	Telephone	Email Address

<sup>\*\*</sup> Person weeks here refers to the weeks that are to be charged to the LDCF grant. One can also provide person months, if this is more applicable to the project. For co-financing, provide only the dollar amount.

### Annex A

### **Consultants Financed by the Project Preparation Grant (PPG)**

<b>Position Titles</b>	\$/ person week*	Estimated PWs**	Tasks to be performed
Local			
International			

<sup>\*</sup> Or person month, if applicable. Please indicate clearly.

\*\* Provide weeks or months as appropriate that corresponds to the rate provided in the previous column.

#### **LDCF - PPG Preparation Guidelines**

When inputting information in the fields in the template, please use the "locked" mode.

<u>Submission date</u>: This is very important so that Secretariat can keep track of the business standard calculation. Please put in the date that you actually submit the document to GEFSEC.

The first part is the project core information and standard selections are provided to the extent possible for ease of preparation.

- A. Project Preparation Timeframe: Provide the estimated start date and completion date of the PPG.
- B. <u>Past Project Preparation Activities</u>: Provide the past project preparation activities using PDF-A, -B or -C and corresponding amounts in GEF financing and co-financing.
- C. <u>Proposed Project Preparation Activities and justifications</u>: Describe the activities of the PPG, i.e. the activities that will be financed by GEF grant and co-financing for the preparation of the project, and provide justification as needed.
- D. <u>Financing Plan Summary</u>: Provide the financing of PPG from GEF sources and co-financing sources and corresponding Agency fee for the GEF financing source.
- E. <u>PPG requested by Agency (ies) and country (ies)</u>: This table provides the share of the PPG amount by Agency and country. For single country and single Agency implemented projects, this table could be skipped. In providing Agency fee amount, the rule is that total amount should not exceed 10% following the Fee Policy provisions. If for whatever reason the amount is less than 10%, please provide explanation since we will follow whatever amount Agency requested as long as it is within the 10% limit. The explanation should be included in the cover letter that accompanies the submission of PPG request to GEFSEC.
- F. <u>PPG Budget Requesting LDCF Financing</u>: LDCF PPG finances mainly consultant services for the preparation of the project, including their travel. A separate Annex A is included with this PPG request providing details of the consultant person week, unit cost of the consultants and tasks to be performed by the consultants.
- C. <u>GEF Agency(ies) Certification</u>: To be signed off by the Agency's designated authority.

Annex A: Detailed breakdown of consultants by position / title, unit cost of the consultants, and person weeks intended for the tasks to be performed in the last column.

3b-LDCF.PPG Template.doc

## **Fact Sheet**

## Sample Project Preparation WorkPlan

Element	Responsible Party	01	02	03	04	05	06	07	08	09	10	11	12
Establish PPG fund management procedures	Agency with NAPA focal												
- Sign Agreements and Transfer Funds	point												
Develop Terms of Reference for Project	NAPA focal point - with												
Development Team	Agency												
Develop workplan	NAPA focal point												
Recruit national and/or international	NAPA focal point - with												
consultants	Agency												
Undertake a desk analysis of available	Consultants												
documentation (baseline, vulnerability													
studies, etc)													
Project design consultations	NAPA focal point with												
	consultants and Agency												
Undertake technical studies (feasibility	Consultants												
studies, site selection, surveys) and local													
consultations													
Develop project logical framework and	Consultants with NAPA												
budget	focal point												
Identify, cost and confirm co-financing	NAPA focal point												
Confirm implementation institutional	NAPA focal point												
arrangements													
Develop project documentation	Consultants with NAPA												
	focal point												
Obtain letters of co-financing and	NAPA focal point												
endorsement													
Submit project	NAPA focal point												

69

## **Fact Sheet**

Example: PPG Implementation Plan from Djibouti

Activities	Outputs	Results	Due Date
COMPONENT 1. Scientific and Technical assessments of vulnerability and of adaptation options (27,000 GEF, 2,000 co- fianancing)  COMPONENT 2. Participatory needs assessments 10,000 GEF, 3,000 co- financing)  COMPONENT 3. Project elaboration and institutional arrangements 35,000 GEF, 4,000 co- fianancing)  COMPONENT 4: Develop a financial plan and co-funding scheme	<ol> <li>Project Document. The document will cover the following in detail:         <ul> <li>Clear description of baseline activities and related sources of financing;</li> <li>Explicit specification of all adaptation activities to be financed under the LDCF and their adaptation rationale (why and how are they supposed to reduce vulnerability and/or increase adaptive capacity beyond what is already being done including justification in terms of economic benefits, cost effectiveness);</li> <li>Clear description of the geographic focus of the project activities (especially catchment management demonstrations) in Djibouti;</li> <li>Clear description of the expected roles and responsibilities among different stakeholders (national and sub-national authorities, different ministries and institutions, and UNEP, considering the comparative advantages.</li> <li>Clear description of the project management structure</li> <li>Definition of goal, objective, outcomes, outputs and related indicators;</li> <li>Logframe and description of a Monitoring and Evaluation (M&amp;E) system including impact</li> </ul> </li> </ol>	High quality project design	First Draft February 30, 2008  Second Draft March 30, 2009 with a view to submitting a CEO endorsement request April 30, 2009

## **Fact Sheet**

(a) Negotiate with	indicators. These indicators, which will tend to	
Government	focus on capacity, institutional strengthening	
Counterpart	and policy formulation and specifically address	
(b) Explore and	adaptation relevant impacts, will be based on	
confirm Multilateral	the guidance of UNEP's M&E framework for	
and Bilateral funding	adaptation projects. The joint UNEP/UNDP	
opportunities	Poverty and Environment Facility is also	
(c) Obtain official	examining the development of environmental	
endorsement letters	indicators for adaptation which may be applied	
and guarantees (3,000	through this project;	
GEF, 1000 co-	<ul> <li>Stakeholder Involvement Plan during the</li> </ul>	
financing)	design, preparation, implementation, and M&E	
	Components.	
Organization of		
technical meetings,	2. A report on the use and completion of activities as	
stakeholder	agreed under this contract, including responses to	
consultations,	comments provided by the GEF Secretariat's review of	
validation meetings (integrated above plus	the PIF/PPG request.	
co-financing by		
government)		
government		
		April 30 2009
		•

71

## **Fact Sheet**

Example: PPG workplan for Benin

Composante du	Activités	Résultats attendus	Deadline	Responsabl	Coût	Observations
PPG				es	(FEM/UNDP)	
Evaluation des besoins et faisabilité techniques des options et mesures d'adaptation	Evaluation approfondie des risques climatiques et des impacts sur le secteur agricole	-méthodologie -Carte de régionalisation des risques climatiques et de leurs impacts -Carte sur les moyens d'existence dans les 4 zones agroécologiques prioritaires -Carte de synthèse par zone agroécologique	I <sup>er</sup> draft mi-Juillet	DCN	5.000\$ FEM	cette Etude permettra de formuler les TdR pour la carte de vulnérabilité  1er daft mi-Juillet pour le Prodoc au niveau ENP et CI  Les cartes produites couplées aux observations de terrain permettront d'appuyer l'argumentaire du scénario FEM. Par ailleurs ces produits pourront permettre de définir les TDR de l'output 2 de la composante 2 du projet.
	Scénario de base – Analyse du problème	Point des projets mis en œuvre et en cours (budget, durée, bénéficiaire, planifié, réalisé)  Rencontrer acteurs clés Identifier 5-10 institutions (PANA, PIF, planification de travail pour le PPG)	A voir	ENP		Consulter le Prodoc du Burkina Se baser sur les résultats du groupe 3 de la journée de l'atelier de lancement
	Revue des meilleures pratiques (national et régional)	-options endogènes d'adaptation dans les quatre zone agro-écolo  -documenter les outils et méthodes d'adaptation au niveau local par zone agro écologiques  Analyse des Faiblesses- Forces-Opportunité- Contraintes  Recommandations sur les mesures	Avant mi- mai	ENP+consult ation	8000 \$ PNUD Recrutement de deux personnes  Documenter l'alerte précoce  5000 \$ PNUD (visite 5 jours au Mali pour 2 personnes	Critère de choix des sites d'investigation pour le PPG (projet de développement en cours, organisation communautaire)  (Etude dans les 4 zones agroécologiques des meilleures pratiques agricoles qui font face au changement climatique (Barrières, inclure la

# MOVING TOWARDS THE FINAL PROJECT DOCUMENT

UNFCCC LDC Expert Group (LEG)

Training materials on implementation of NAPAs





UNITED NATIONS FRAMEWORK CONVENTION ON CLIMATE CHANGE

# **Complete Package at submission**

- · GEF CEO Endorsement template
- · Agency Project Document and Annexes
- · Letters of co-financing
- · Letters of endorsement





#### **GEF CEO Endorsement document**

- · Similar to PIF but with higher degree of detail
  - Project framework
  - Sources of funding
  - Project justification, links, and additional cost reasoning
  - Monitoring and evaluation
  - Implementation plans
- If project design has evolved during the preparation phase, indicate changes (useful to have a PPG report annexed)





UNITED NATIONS FRAMEWORK CONVENTION ON CLIMATE CHANGE

# **Common Elements of Agency Project Documents**

- · Situation analysis
  - Describes the climate change vulnerabilities
  - Provides information on overall context
  - Describes the overall adaptation solution and possible barriers
- · Descriptions of baseline activities
  - Link the project to ongoing initiatives, projects, plans and policies
  - Ensure the project fits within the broader development framework and cooperation policies
- Description of project strategy, approach, activities and key results
- · Results Frameworks
- · Descriptions of project management arrangements
- · Monitoring and evaluation plans
- · Risks analyses



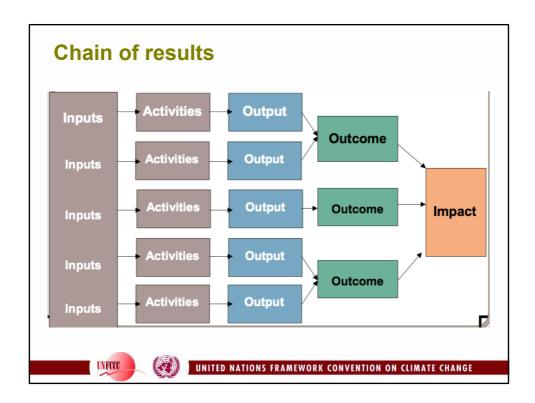


#### **Results Frameworks**

- Highlight the logical chain from activities to outcomes
- Include indicators, baseline, targets, means of verification
- Indicators and targets can be required at activity, output or outcome level (or all).
- · Often require defining "inputs" or budget expenditure items
- Require assigning responsibilities for execution







# **Example**

Component / Outcome	Activities / Outputs	Indicator	Target	Baseline	Verification
OUTCOME 1: CLIMATE RESILIENCE OF CROP SYSTEMS USED BY RURAL POPULATIONS IMPROVED	Selection of enhanced and resilient agricultural genetic material	Availability of resilient germplasm for maize, cassava and rice	After 6 months	Basic seed material exists	Visual observation; laboratory inventories
	Strengthened capacity for agricultural extension services	Degree of operational monitoring of agriculture	Targeted populations benefit from adequate support by the end of the project	Relevant organizations have low capacity for on-the- ground extension	Capacity assessments ; project reports

Adapted from Democratic Republic of Congo, NAPA implementation project





UNITED NATIONS FRAMEWORK CONVENTION ON CLIMATE CHANGE

# Issues in developing the results frameworks

- · Defining outputs, outcomes and indicators
- Aligning budget inputs to each activity and expenditure items
- Formulating realistic targets
- Including Monitoring and Evaluation:
  - Agency and GEF requirements
  - Regular monitoring: quarterly, semi-annual or annual reports (including financial)
  - Punctual evaluation: Mid-term and final evaluations





# **Project Budgets**

- · Define basic financial assumptions
  - Consultants (national, international)
  - Staff costs (average)
  - Travel costs (internal and international)
  - Labor costs (for physical works)
  - Equipment costs (acquisitions and rentals)
- · Factor in management costs
  - Usually not more than 10% of the total project budget
- · Value baseline activities
  - Personnel costs
  - Management
  - Ongoing programmes and projects





UNITED NATIONS FRAMEWORK CONVENTION ON CLIMATE CHANGE

## **Project Budgets**

- · Distribute project costs between LDCF and co-financing
  - Different funding sources will have varied requirements
- · Agency fees
  - 10% of total project budget (including PPG budget)
  - If working with multiple agencies, an agreement on fee distribution is usually necessary





#### **CO-FINANCING IN NAPA LDCF PROJECTS**

UNFCCC LDC Expert Group (LEG)

Training materials on implementation of NAPAs



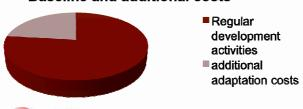


UNITED NATIONS FRAMEWORK CONVENTION ON CLIMATE CHANGE

### **Basic concepts**

- Addressing the adverse impacts of climate change imposes additional costs (costs to meet immediate adaptation needs)
- LDCF funds are designed to help countries meet these additional costs.
- Activities that would be implemented regardless of climate change are considered part of the baseline.

#### **Baseline and additional costs**







### Co-financing under the LDCF

- Co-financing is used to demonstrate how the project builds on current conditions
- Co-financing can be mobilized *in cash* (grants, loans, usually understood as a fresh flow of funds) or *in kind* (infrastructure, ongoing programming, staff time, equipment).



 Under the LDCF, co-financing requirements can be met through in-kind contributions from the baseline.





UNITED NATIONS FRAMEWORK CONVENTION ON CLIMATE CHANGE

# **Co-financing under the LDCF**

Expectations for co-financing amounts are usually calculated using a sliding scale:

Average cost of most NAPA projects

Total project cost	LDCF funding
Less than 300,000 \$	Up to 100%
Between 300,000 \$ and 500,000 \$	Up to 75%
Between 500,000 \$ and 6 million \$	Up to 50%
Between 6 million \$ and 18 million \$	Up to 33%
Higher than 18 million \$	Up to 25%

Calculations are based on assumptions regarding the characteristics of a project of a certain amount. It helps avoid complicated, case-by-case calculations and scenario development (baseline vs. adaptation)





# **Co-financing for implementation of NAPAs**

- For NAPA implementation, co-financing can therefore be:
  - In kind
  - The value of ongoing relevant national programmes, projects or plans
  - The value of ongoing relevant development cooperation programmes and projects
- · Co-financing is NOT:
  - Intended as a conditionality, but rather as a basis on which to build adaptation projects
  - A formal requirement to deliver additional funds towards the project (although it may help)





UNITED NATIONS FRAMEWORK CONVENTION ON CLIMATE CHANGE

# **Examples of co-financing**

- · Main national development plans, programmes and activities
- National policies on key sectors
- · Poverty reduction policies
- · Economic growth strategies and National investment budgets
- · Governance policies (i.e. decentralization)
- Scientific and technical investments (data infrastructure)
- · Disaster preparedness plans
- · Development partner strategies, plans and projects





# **Example - Water sector Adaptation** project in Comoros

Project outcomes, activities	Baseline co-financing
Institutional capacity strengthened to integrate climate change information into water resources management	UNDP-BCPR proposal for \$918,550, for climate risk mapping, strengthening of climate risk monitoring and integrating climate risk management into disaster risk reduction policy.
Improved water supply and water quality for selected pilot communities to combat impacts of climate change	AfDB have recently approved a grant for E12 million (c.\$16 million) for water supply





# **AN EXAMPLE PPG**

## Insert country name

UNFCCC LDC Expert Group (LEG)

Training materials on implementation of NAPAs





UNITED NATIONS FRAMEWORK CONVENTION ON CLIMATE CHANGE

# **Project overview**

- · Provide a summary of the PIF
  - Key climate change issues and solutions
  - Project components, activities
  - Identify implementing agency(ies)





# **Project Preparation Process**

- · Provide information on PPG
  - Amount of PPG including co-finance (and source)
  - Summarize PPG activities
  - Timing and workplan
  - Project development Team composition
- Identify key challenges and opportunities during PPG phase
  - Any delays and reasons thereof
  - Any achievements and new knowledge generated
  - Any lessons learned





#### **GUIDE TO THIRD PRACTICAL SESSION**

UNFCCC LDC Expert Group (LEG)

Training materials on implementation of NAPAs





UNITED NATIONS FRAMEWORK CONVENTION ON CLIMATE CHANGE

## **Overview of practical sessions**

Defining an Implementation Strategy

- Defining overall approach
- Selecting an Implementing Agency
- Creating a NAPA team
- Identifying Baseline activities

Defining Concept Frameworks

- Defining project/programme objective
- Explaining Climate Change Rationale
- Describing components, outcomes and outputs

Detailing Results Frameworks

- Defining Activities
- Designing Monitoring and Evaluation elements (indicators)





# **Objectives of session 3**

- Overall objective: To complete the key elements of final project design
  - Defining Activities
  - Designing Monitoring and Evaluation elements





UNITED NATIONS FRAMEWORK CONVENTION ON CLIMATE CHANGE

#### **Guidelines**

- Based on the decisions made in Session 2 on the project framework, define the key activities, indicators and means of verification.
- Activities should directly contribute to creating the outputs.
   Activities can also be seen as "inputs".
- Indicators are measures of performance in achieving the result, or evidence of change as a result of your action. They are formulated as variables.
- Indicators can be aligned to any project framework element: objective, activities, outputs or outcomes.
- Identify means of verification: how you will detect a change in your indicator; source of information.





# **Example**

Outcome	Outputs	Activities
Outcome 1 – Capacity to plan for and respond to climate changes in the agro- sylvo-pastoral sector improved.	1.1 Sectoral legislation, policy and planning/programmin g frameworks revised to account for adaptation to climate change.	1.1.1 Develop a tool for analysing existing legislation, policies and programmes; 1.1.2 Analyse all legislation/policies/programmes in the water, agriculture, livestock and forestry sectors; 1.1.3 Based on lessons learnt from pilot villages, make recommendations for additions/modifications (for example incorporating CC risk management into programmes); 1.1.4 Inform and raise awareness of concerned national and regional actors, both governmental from civil society, in the
		sectors.
UNFCCC	UNITED NATIO	NS FRAMEWORK CONVENTION ON CLIMATE CHANGE

# Example

Outcome Outcome 1 – Capacity to plan for and respond to climate changes in the agro-sylvo-pastoral	3. Number of agencies having taken institutional measures to respond to climate	Review of organigrammes or legal texts for concerned agencies.
sector improved.	<ul><li>change.</li><li>4. Awareness level of rural population of climate change and its impacts.</li></ul>	Dedicated surveys co- financed by project and implemented by experts in social surveys.

# Example

Activity	Indicator	Means of Verification
1.1.1 Develop a tool for analysing existing legislation, policies and programmes;	Number of tools and methodologies; number of analyses produced	Reports
1.1.4 Inform and raise awareness of concerned national and regional actors, both governmental from civil society, in the sectors.	Number of seminars; number of participants; number of information products	Questionnaires, reports and documents





# UNFCCC LDC Expert Group (LEG) Training materials on implementation of NAPAs

## **Working Session Template**

#### **Working Session 3 - Results Frameworks**

#### 1. Define activities necessary to achieve the outputs and outcomes

Outcome	Outputs	Activities
1.1	1.1.1	
	1.1.2	
1.2	1.2.1	
	1.2.2	
2.1	2.1.1	
	2.2.2	
2.2	2.2.1	
	2.2.2	

# ${\bf 2. \ Define\ the\ indicators\ and\ means\ of\ verification\ for\ selected\ outcomes\ and\ outputs}$

Outcome	Indicators	Means of Verification
1.1.		
1.2.		

Outputs	Indicators	Means of Verification
1.1.1		
1.1.2		

# SCALING UP ADAPTATION EFFORTS

UNFCCC LDC Expert Group (LEG)

Training materials on implementation of NAPAs





UNITED NATIONS FRAMEWORK CONVENTION ON CLIMATE CHANGE

# **Key lessons**

- Successful NAPA implementation involves managing processes as much as projects
- Thorough implementation strategies can help take advantage of opportunities as increased funding becomes available and minimize transaction costs
- As opportunities for funding adaptation arise, it will become important to build on existing capacity and to promote continuity





### Scaling up from the NAPA

- NAPAs have focused on "urgent and immediate" adaptation needs
- Where feasible, implementation strategies should also focus on longer-term adaptation challenges
  - How to integrate climate change and climate risk management into sectoral policies
  - How to make sure progress on MDGs isn't undermined by climate change
- There is scope for developing analytical tools to integrate climate change issues into economic and development planning





UNITED NATIONS FRAMEWORK CONVENTION ON CLIMATE CHANGE

### **Mainstreaming adaptation**

- *Mainstreaming* adaptation means effecting policy change based on consideration of climate change impacts
- Mainstreaming is key to:
  - Achieving large-scale transformations in response to, or in anticipation for, expected climate change
  - Mobilizing increased national and international resources for implementing adaptation options
  - Ensuring that development takes a resilient route and is not jeopardized by climate change



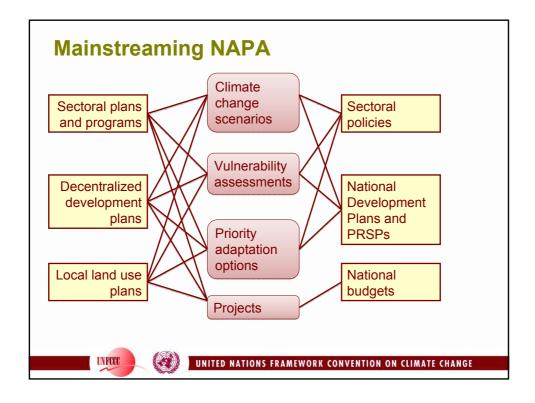


### **Mainstreaming adaptation**

- Mainstreaming can happen at many levels and in many ways;
  - Integrate NAPA projects into national budgets
  - Integrate vulnerability assessments into poverty assessments
  - Integrate principles of NAPA (resilience, climateproofing) in sectoral planning
  - Adjust national or sectoral growth scenarios according to climate change
  - Implicit or explicit integration







### **Mainstreaming adaptation**

- Mainstreaming can benefit from targeted processes that
  - Bring together planners in key ministries (at national or decentralized levels)
  - Provide targeted analytical tools (designed for economists, finance ministries, social ministries)
- Mainstreaming is an iterative process that needs to be maintained (and repeated)
- Mostly about changing perceptions, understanding, and behavior





UNITED NATIONS FRAMEWORK CONVENTION ON CLIMATE CHANGE

# Suggested basic road map for mainstreaming

# Set-up institutional mechanism

- Involve planners in key Ministries
- Involve planners in central agencies (finance, plan, budget)

#### Identify entry points

 Identify elements of NAPA and key targets for mainstreaming (e.g NAPA projects into provincial budget)

# Implement a communication strategy

- Develop targeted analytical products (for each entry point)
- Engage ministry focal points in analysis and policy revisions





# OTHER ELEMENTS OF THE LDC WORK PROGRAMME

UNFCCC LDC Expert Group (LEG)

Training materials on implementation of NAPAs





UNITED NATIONS FRAMEWORK CONVENTION ON CLIMATE CHANGE

## **Elements of the LDC Work Programme**

- NAPAs are part of the LDC work programme that also includes
  - Strengthening existing and, where needed, establishing national climate change secretariats and focal points
  - Providing training, on an ongoing basis, in negotiating skills and language
  - Promotion of public awareness programmes
  - Development and transfer of technology
  - Strengthening the capacity of meteorological and hydrological services





### **Progress to date**

- · Elements that have been or are being addressed:
  - Preparation of NAPAs
  - Negotiations training
  - Strengthening of focal points and climate change secretariats
- Elements that remain to be addressed:
  - Strengthening of meteorological and hydrological services
  - development and transfer of technology

\_





UNITED NATIONS FRAMEWORK CONVENTION ON CLIMATE CHANGE

# Links between NAPAs and the LDC work programme

#### **ELEMENTS OF WORK POTENTIAL LINKS TO NAPA PROGRAMME** Strengthening existing and, - Stronger capacity for interdepartmental coordination where needed, establishing national climate change - Teams established for NAPA usually secretariats and focal function as climate change secretariats points - Some NAPA implementation projects include measures to strengthen these institutions: training, infrastructure, institutional reforms Promotion of public - NAPA development contributes to awareness programmes creating awareness - Most NAPAs also contain awareness programmes as parts of projects





# Links between NAPAs and the LDC work programme

ELEMENTS OF WORK PROGRAMME	POTENTIAL LINKS TO NAPA
Development and transfer of technology	<ul> <li>NAPA development helped define technology needs</li> <li>NAPA implementation projects can help access new technology in various sectors</li> </ul>
Strengthening the capacity of meteorological and hydrological services	-NAPA usually recognizes the need for better data, stronger climate predictions and hydrological knowledge - Some NAPA implementation projects contain provisions to enhance that capacity, but it is likely to remain insufficient given the high costs





UNITED NATIONS FRAMEWORK CONVENTION ON CLIMATE CHANGE

# **Examples from NAPA implementation** projects\*

#### Awareness

 Benin: production of guideline documents, website, publications in local languages

#### Technology

 Dem. Rep. Congo: agricultural research and extension, new approaches to water mobilization and management.

#### Meteorology and Hydrology

 Djibouti : installation of monitoring equipment and data treatment for climate and hydrological data





\* To be revised based on approval of projects

# UNFCCC LDC Expert Group (LEG) Training materials on implementation of NAPAs

#### **Fact Sheet**

### **Seeking Synergies during NAPA Implementation**

The important linkages between climate change, land degradation and biodiversity, as well as the interconnectedness between development and vulnerability, provide a strong rationale for seeking synergies when implementing NAPAs. Synergies are a means of addressing complementary goals while also potentially generating increased resources for implementation.

A number of the issues that figure most prominently in NAPAs are also found under other Conventions and multilateral agreements. In all cases, adaptation goals are closely tied to development goals. Promoting synergies involves building on the capacity that exists within a country, regardless of sectoral "boundaries" or Convention "lines".

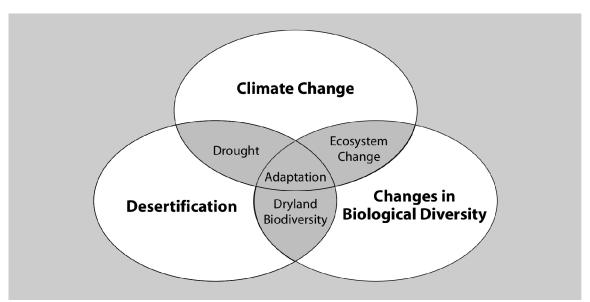


Figure 1: interconnections between climate change, desertification and changes in biological diversity (from LEG guidelines for NAPA preparation)

NAPA implementation provides a new set of opportunities to seek concrete synergies, through the development of common projects and programmes, or by pooling resources and building on existing structures and institutions.

Synergies can be identified at various stages during the NAPA implementation phase:

 During the development of an implementation strategy: The NAPA implementation strategy could take on board other environmental or development objectives in order to generate additional benefits and to take advantage of broader funding opportunities.

96

# UNFCCC LDC Expert Group (LEG) Training materials on implementation of NAPAs

#### **Fact Sheet**

- During the baseline analysis: by identifying ongoing project and programmes that may present a relevance to adaptation.
- During the project development phase: by identifying specific activities or sites that present opportunities for joint action or for achieving multiple objectives.

Most importantly, taking advantage of synergies requires the development of broader networks and institutional coordinating mechanisms that cut across sectors.

Table 1: Possible adaptation strategies and the benefits they bring to each MEA

	UNCCD	CBD	UNFCCC
Disaster planning frame- work: early warning sys- tems; emergency measures to respond to floods, droughts, etc.	Help ensure protection of vulnerable communities (e.g., creating food and water reserves, cattle pro- tection schemes).	Identification of fragile ecosystems and species prior to a crisis, to maximize pro- tection during and following a disaster.	Determine priority measures to minimize loss of life and damage to livelihoods as a result of extreme weather events.
Integrated watershed management: agroforestry (firewood, fodder, annual crops), run-off harvesting for trees and range.	No over-exploitation of local water hence low salinization risk; run-off harvesting, terraces and trees conserve soil.	Conserves much of the watershed's biological diversity, utilizes parts of it thus contributing to overall sustainability.	Increases water retention and hence its availability in times of drought. Slows water movement, reducing the risk of flash floods. Maintains vegetation as car- bon sink and reservoir.
Intensive greenhouse agri- culture and aquaculture (cash crops, fish, industrial materials from algae).	High income per unit soil and water used, thus economizing on land and water resources.	Reduced pressure on land leaves habitats for in-situ bio- diversity conservation, thus promoting its utilization.	Reduced pressure on land (a) allows conservation of biodiversity resistant to cli- mate change; (b) maintains carbon sink and reservoir.
In-situ conservation of biological resources, wildlife conservation.	Potential for economic exploitation as an alternative livelihood; promotion of ecotourism.	Global benefits from dryland biodiversity assets.	Conservation of genetic diversity instrumental in restoring climate change damaged ecosystems.

Adapted from: "Review of Activities for the Promotion and Strengthening of Relationships with other Relevant Conventions and Relevant International Organizations, Institutions and Agencies." ICCD/COP3/9. 1999.

Figure 2: Synergies between adaptation measures and other MEAs (from LEG guidelines on NAPA development)

97

# COUNTRY TEAM WORK ON IMPLEMENTATION STRATEGY AND NEXT STEPS

UNFCCC LDC Expert Group (LEG)

Training materials on implementation of NAPAs





UNITED NATIONS FRAMEWORK CONVENTION ON CLIMATE CHANGE

# **Objectives**

On the basis of the issues raised in your pre-workshop questionnaire and taking into account the outcomes of the workshop:

- To determine what the next steps should be for the implementation of your NAPA
- To take the opportunity to discuss country-specific issues with Agencies and other resource persons





# **Key questions**

You may use the following questions to guide your discussions:

- What has been our NAPA implementation strategy? (implicit or explicit)
- Is this strategy still relevant and efficient today?
- Is there a need for revising or updating the NAPA?

If your first NAPA project has been submitted for funding, what should be the next step?

If your NAPA project is being developed, what, if any, adjustments could be made?

Resource persons are available to answer any questions





# CONCLUSION AND THE WAY FORWARD

UNFCCC LDC Expert Group (LEG)

Training materials on implementation of NAPAs





UNITED NATIONS FRAMEWORK CONVENTION ON CLIMATE CHANGE

# **Key issues explored during the workshop**

- Implementation strategies and options for NAPA operationalization
- Transitioning from the NAPA project to a full project funding request
- Developing project concepts, frameworks and results
- · Managing the GEF-related processes
- Roles, responsibilities and relationships with Agencies
- · Financing and co-financing
- · Mainstreaming adaptation





### **Key lessons**

- Successful NAPA implementation involves managing processes as much as projects
- Thorough implementation strategies can help take advantage of opportunities as increased funding becomes available
- As opportunities for adaptation arise, it will become important to build on existing capacity and to promote continuity





UNITED NATIONS FRAMEWORK CONVENTION ON CLIMATE CHANGE

## **Key lessons**

- Important to have clear roles and responsibilities, expectations and division of labor between national team and agency well understood
- Good to understand trade-offs and to grasp opportunities
- There is much flexibility in moving from the NAPA towards implementation: types of approaches, timelines, finance, nature of projects
- Project development is also a negotiating process





# The way forward

- We hope that you are now better equipped to take your NAPA implementation process a step further
- The LDC Expert Group will continue to work towards facilitating this process and overall capacity building for LDCs
- We will continue to monitor opportunities for funding adaptation and NAPA implementation, but it will be important for LDCs to be ready to seize these opportunities

# Thank you





# THEMATIC DISCUSSION 1: KEY ADAPTATION OPTIONS IN AGRICULTURE AND FOOD SECURITY

UNFCCC LDC Expert Group (LEG)

Training materials on implementation of NAPAs





UNITED NATIONS FRAMEWORK CONVENTION ON CLIMATE CHANGE

### Goals of session

- Introduce issues to consider in designing activities to be included in NAPA implementation projects
- Highlight need to link with state of practice and state of knowledge in relevant sector including existing institutions
- Introduce case study of elaboration of Adaptation Goals and Strategies given in the Step-by-Step Guide





### Introducing adaptation

- Considerations in defining adaptation
  - What is system being addressed?
  - What is goal of the system, important characteristics (e.g. services towards socio-economic development, human welfare, etc)
  - How will climate change affect the system or the delivery of systems and how to cope or adjust to this?





UNITED NATIONS FRAMEWORK CONVENTION ON CLIMATE CHANGE

# Introducing adaptation: projects, adaptation deficit

- · What is an adaptation project?
  - A project to the LDCF or other adaptation funds or is there more?
- · Concept of development baseline/benchmark and "Adaptation Deficit"
  - In many LDCs, many services under what one could call the sustainable development line/benchmark, e.g. climate information and early warning systems not fully in place
  - Systems not fully able to cope with current climate variability this defines an adaptation deficit
  - So adaptation activities have to overcome this deficit in addition to addressing new threats and risks





### **Defining Adaptation**

We apply the following definition of adaptation:

Adaptation to climate change is defined as human-driven adjustments in ecological, social or economic systems in response to actual or expected climate stimuli and their effects or impacts.

Each of these systems has multiple levels and components that cascade multiple temporal and spatial scales, often interacting with each other in complex ways. The adjustments and interventions can thus be at any appropriate entry point in these interacting multi-disciplinary and multi-scaled systems.

Further, adaptive capacity then refers to the potential or ability of a system (social, ecological, economic, or an integrated system such as a region or community) to minimise the effects or impacts of climate change, or to maximise the benefit from positive effects of climate change.

Adaptation can take the form of activities designed to enhance the adaptive capacity of the respective system, or actions that modify socio-economic and environmental systems to avoid or minimize the damage caused by to climate change. Methods for achieving these include implementing new activities that are exclusively in response to climate change, or the modification of existing activities to make them more resilient to future climate change risks (climate-proofing).

From the Step-by-Step Guide, page 3





UNITED NATIONS FRAMEWORK CONVENTION ON CLIMATE CHANGE

### **Adaptation Goals**


Box AI-3.


Adaptation goals

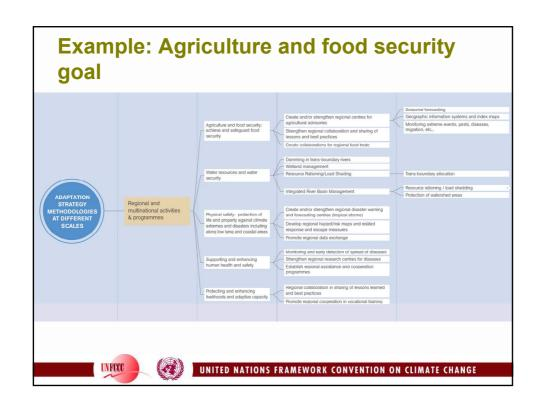
- Agriculture and Food Security: Achieve and Safeguard Food Security
- Water Resources: achieve and safeguard water security and sanitation
- Physical Safety: Protecting Life and Property against climatic extremes and disasters including along low-lying and coastal areas
- Protecting livelihoods and enhancing adaptive capacity
- Climate Proofing major components of national economies and Sustainable Development [Climate proofing the socio-economic growth engine]
- Supporting and Enhancing Human Health and Safety
- Protecting and Enhancing Ecosystem structure and function for Sustainable Provision of Ecosystem Goods and Services including Land Use
- Climate Proofing Renewable Energy Sources and Supplies
- Protecting and Preserving Cultural Values and Cultural Systems
- Protecting and Improving the Design of Critical Infrastructure and Land Use Planning

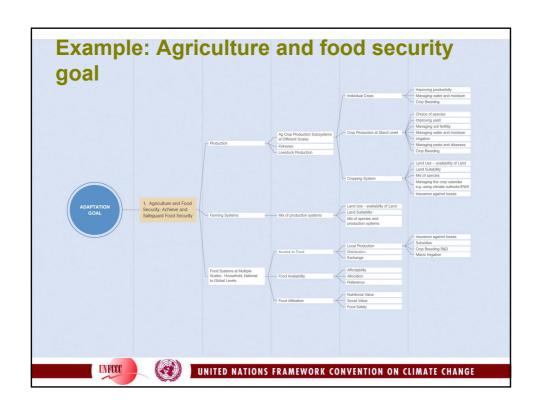


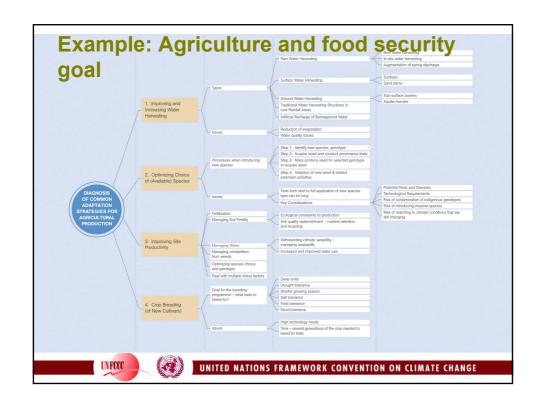


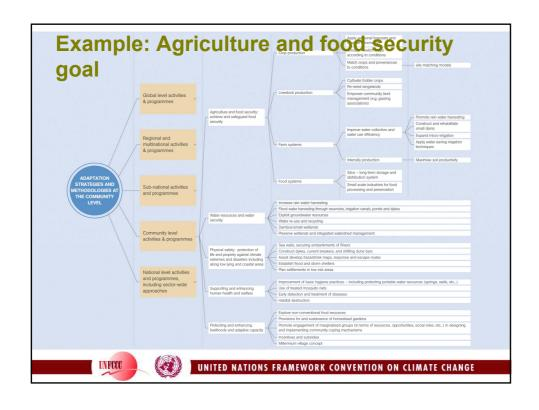















## **Defining the adaptation component**

- Given understanding of current system, need to define how climate change is likely to have an impact
  - Based on current climate variability and recent observed changes (in broad terms!)
  - And general projections for climate change for region
- Need to identify entry point for the system so can quantify outcomes of project intervention!
- Propose to focus on socio-economic/adaptation goal, rather than specific activities (e.g. focus on "Sufficient/improved local food production to ensure food security at community" as opposed to "implementing micro-irrigation at community level"





## **Available resources for Agriculture and Food Security**

- FAO Agroecological zone analysis: data, models, projects for all countries
- · UN Millennium Project: the food security component
- Many other agriculture agencies have studied the issue for many decades – lots of resources
- CGIAR system Best Bets for achieving food security (see presentation and handout)





UNITED NATIONS FRAMEWORK CONVENTION ON CLIMATE CHANGE

### **Additional LEG resources**

- LEG has the examples in the Step-by-Step Guide more resources will be made available on LDC Portal at www.unfccc.int/ldc
- More resources being assembled to support the design of projects in all the 10 Adaptation Goals, with a strong link to existing resources including from the implementing agencies
- · Ideas welcome on how to improve these resources





### **Fact Sheet**

## Key adaptation options in the agriculture and food security

#### Overview

Given the high vulnerability of rural communities in most countries, appropriate adaptation strategies in the agriculture and related rural development sectors are of utmost importance.

Food security in developing countries relies to a large extent on rain-fed and subsistence agriculture. Food production and farming systems will have to cope with changing climate patterns, such as increased droughts, floods, and serious changes in precipitation cycles, affecting planting calendars and crop choices. In addition to water scarcity and increased climate variability, natural resources such as soil and plants will need to be more carefully managed, taking climate risks into account.

A wide range of options are available to adapt the rural development sector including agriculture to climate change and the resulting challenges:

### Water conservation and harvesting

"Water conservation" is an essential component to ensure long-term water resources in a given region or ecosystem. Water conservation has to apply to all sectors but will be essential in agriculture. Conservation applies to the types of irrigation systems used, the recycling of water for agricultural use, and, often, the varieties of crops, plants and trees planted that are, for example, drought tolerant or requiring shorter growing seasons and are thereby more resilient.

"Water harvesting" describes a wide range of techniques and methods. Water harvesting can be applied at the farm and field level as part of (often traditional) planting and soil preparation methods ('bund', 'zai', etc.) or at the community level where rain water catchment systems can be applied.

- Water conservation techniques include: drip irrigation systems, use of 'grey' water (recycled or treated wastewater); switching to drought tolerant varieties and/or crops; introduction of agroforestry systems.
- Water harvesting techniques include: small scale water/dew capture through terracing; use of stone bund systems; run-off capture; large scale harvesting through rain water capture in basins and different kinds of catchments.

### **Fact Sheet**

#### Adapted and enhanced crops and adapted agricultural tools

About sixty percent of food crops grown today come from rain-fed agricultural systems and rain-fed agriculture covers 80% of the world's cultivated land. With decreasing water resources in many agricultural regions and less predictability of weather patterns, there is a need for adapting food production systems to these new and changing conditions.

Adapting and enhancing crops has been a fundamental feature in traditional farming systems where crop varieties were matched as much as possible to the conditions of the given ecosystem. In field (in-situ) crop enhancement through seed selection allowed for gradual adaptation to drought conditions and/or changing growing seasons. However, while many farmers in developing countries have been relying on these techniques, they are no longer sufficient to achieve a better ratio for crop yield to hectare that is needed to satisfy the increasing demand for food. New, higher-yielding crop varieties for the major food crops such as rice, wheat, maize are constantly being developed and tested in gene banks and research stations (ex-situ). Many of these newer, high-yielding varieties, however, require more and predictable water resources and often will not produce adequately in conditions of extreme weather conditions and/or high weather variability.

For regions with serious water stress, either permanent or seasonal, efforts are focusing on drought tolerant crop varieties or those with shorter growing cycles that at the same time produce good yields.

Agricultural tools and techniques also require adapting to the new conditions. In addition to the introduction of adapted and enhanced crops, improved soil preparation and water management will be of great importance. Tools and techniques focusing on soil preparation and enhancement include:

- Methods to improve the nutrient content of the soil (e.g. mulching, composting)
- Diversifying and intercropping appropriate crops,
- Introduction of agro-forestry where suitable to enhance soil quality and moisture retention,
- Use of low or no-tillage for improved moisture retention, terracing to limit erosion.

Other important agricultural tools involve the development of better guidance and extension systems to support rural communities, including:

112

• drought and flood early warning systems

-

<sup>&</sup>lt;sup>1</sup> WWDR3, ch.7,p.105pp.

### **Fact Sheet**

- dynamic agricultural calendars
- local agricultural research (improved varieties)

### Integrated farming systems, rangeland management, income diversification

Traditional farming systems, focusing on subsistence for families and communities, were based in diversity depending on the respective ecosystem. Agricultural production would rely in different crops and their varieties, often forest products, fish ponds, animal husbandry, etc. These integrated farming system have protected farming communities in times of weather variabilities and emergencies, such as droughts and floods. In many regions farming communities and pastoralists and rangeland managers shared water resources and the two systems were mutually beneficial. With demographic shifts and technological modernization farming systems have also changed in many countries with trends towards commercial farming systems, where cash crop production has outstripped local food production, or specialization and mono-cropping of preferred crops to the detriment of variety and stability in the face of weather variabilities. Integrated farming systems and negotiated land use agreements between farmers and pastoralists have gained in importance as communities and countries need to adapt to climate change.

- Diversification of agricultural production
- Establishing natural resource and water sharing between pastoralists and farmers in dryland regions
- Researching or identifying income diversification such as food processing, farmers' markets and trade arrangements, cereal and seed banks, etc.
- Increased use of tree planting as part of integrated farming systems

### Index-based insurances

Small-scale farmers and poor rural communities are most at risk in the face of climate change impacts. To reduce the risks for small farmers requires tools that can adjust to climate variability and underpin other adaptation strategies. Approaches are being explored for insurance schemes for farmers that can provide them with some security for their livelihood in extreme weather conditions. One such insurance scheme is establish a rainfall index and to link any payout to a shortfall below the agreed level. Crop levels are also agreed and incentives are built into the system. When rainfall is below the level needed and will cause crops to fail, insurers will pay out to farmers within days or weeks. Thus farmers do not need to sell assets to survive, which can make them dependent on aid long after the drought has ended. By using index insurance to protect against massive losses during major droughts, farmers are able to put resources into being productive in good years instead of being limited by the low productivity of rare bad years.

# THEMATIC DISCUSSION 2: KEY ADAPTATION OPTIONS FOR COASTAL AREAS

UNFCCC LDC Expert Group (LEG)

Training materials on implementation of NAPAs





UNITED NATIONS FRAMEWORK CONVENTION ON CLIMATE CHANGE

## Goal of the discussion

- To discuss aspects of vulnerability and adaptation options in coastal zones
- To provide an opportunity for countries to share their experience on implementing adaptation options in coastal areas





## **IPCC 4th Assessment Report: Africa conclusions**

- By 2020, between 75 and 250 million people exposed to an increase of water stress due to climate change;
- Yields from rain-fed agriculture reduced by up to 50% by 2020;
- 12-15% of the existing agricultural land in the Nile delta lost due to sea level rise;
- Decreasing fisheries resources in the large lakes due to temperature increases;
- By 2100, agricultural losses of between 2 and 7% of GDP in parts of the Sahara.





UNITED NATIONS FRAMEWORK CONVENTION ON CLIMATE CHANGE

3

## **Global Climate Change - Coasts**

This affects coastal areas in various ways, for example:

- •Storms and changing climate leading to floods and damage to infrastructure and people;
- •Rising sea levels. Higher temperatures cause ocean volume to expand, and melting glaciers and ice caps add more water;
- •Saltwater intrusion in depleted coastal aquifers
- •Changes in fish populations and distribution.





## **Global Climate Change - Coasts**

- Globally, the average sea level rose by 10 to 20 cm during the 20th century;
- An additional increase of 18 to 59 cm is expected by the year 2100.
- Coasts are <u>already</u> experiencing the adverse consequences of climate change and sea-level rise.
- Coasts will be exposed to <u>increasing</u> risks and erosion over coming decades.
- The impacts are made worse by increasing human-induced pressures.
- Impacts are likely to be most extreme for poor countries and poor communities.
- · West Africa considered especially vulnerable.





UNITED NATIONS FRAMEWORK CONVENTION ON CLIMATE CHANGE

## **Adaptation Measures**

- Beach and dune nourishment: generally repeatedly brining in sands from another place
- Offshore reefs (low breakwaters)
- Set back: undeveloped areas (basically, create a buffer zone and allow it to be eroded slowly)
- Controlled abandonment. Where losses are not too quick. Means basically relocation of communities
- Breakwaters
- Seawall
- · Building Standards
- Structural Shoreline Stabilisation (Management practice involving strategic placement of plants, stones, sand fill and other materials to achieve the dual goal of long-term protection/restoration/enhancement of shoreline habitats and the maintenance of natural processes)





UNITED NATIONS FRAMEWORK CONVENTION ON CLIMATE CHANGE

## **Adaptation Measures (cont'd)**

#### Others:

- · Awareness raising
- Wetland protection
- ICZM
- Payments For Ecological Services (Financial instruments) under which beneficiaries of ecosystem services compensate the suppliers as a means to fund sustainable environmental management policies and actions)

#### And for fisheries:

- · Better studies of situation
- · Fewer permits
- · Protection of spawning areas





UNITED NATIONS FRAMEWORK CONVENTION ON CLIMATE CHANGE

## **Cross-cutting challenges in coastal** adaptation

- · Lack of data and of the technical means to acquire it (equipment, treatment facilities)
- Lack of comprehensive and enforced land use plans
- · High cost of protective structures
- · High social cost of relocation

Many of these challenges can be addressed through NAPA implementation

- Data, scientific capacity and infrastructure to a certain extent
- Capacity building for development of land use plans and ICZM frameworks
- Awareness raising
- For larger works, the LDCF projects can be combined to larger sources of funding





### **Fact Sheet**

### **Key Adaptation Options in Coastal Zones and River Basins**

#### **Overview**

In many countries coastal zones are the most heavily populated area. They also represent many ecologically sensitive areas, and contains much of the economic development infrastructure, such as ports, fisheries and tourism. Coastal and marine ecosystems are vulnerable to rapid deterioration due to a combination of anthropogenic and natural factors.

Coastal zones are also recognized for their rich biodiversity and for the reproduction and raising of maritime and terrestrial fauna, as well as sea birds (fish-spawning, feeding, growth, rest and refuge, etc.). Mangroves, for example, have traditionally protected coastal regions in many countries both in terms of their physical function (anti-erosion, protection against storms, etc.) and their ecological function.

Flooding in low altitude zones, coastal land erosion, and siltation of major water bodies are on the increase in many areas. These hazards are also increased due to potential sea level rise, which increases salt-water intrusion in aquifers and low-lying water bodies, impacting freshwater availability. This in turn can result in displacement of populations, contamination of potable water sources and threatening the means of subsistence of the coastal populations, limiting the development options of the countries where the coastal zones contribute considerably to the economy.

Increasing awareness of climate change impacts on coastal zones is leading to demands for mainstreaming climate change considerations into any new policies and management structures concerned with coastal zone development.

### Integrated coastal zone management

Integrated coastal management can take different forms depending on the local conditions and infrastructures. All relevant economic sectors have to be included both in the planning and the monitoring and evaluation stages. Involvement of local affected population has been shown to be of prime importance, both in terms of awareness building and of strategy development and implementation.

- Assessment of current coastal zone conditions: environmental, economic, demographic
- Assessment of impending climate change vulnerabilities due to sea-level rise and higher ocean temperature
- Establishing multisectoral planning and coordination group to guide the development of plans and programs

### **Fact Sheet**

- Awareness raising initiatives for local populations, policy makers and industry sector representatives
- Integration of climate change information and knowledge into other development planning processes (mainstreaming)

Integrated coastal zone management provides a useful framework for integrating various sectors and creating a legal and regulatory framework that promotes coastal integrity and resilience. Because the costs of adaptation in coastal zones can be high, particularly after the damages are felt, integrated coastal zone management also promotes a preventative approach. Other interventions to adapt to climate change in coastal zones include:

- Limiting beach dredging and sand extraction in coastal areas
- Preventing development in low-lying areas
- Undertaking coastal rehabilitation works (beach nourishment, reforestation, etc...)
- Building retention infrastructures (sea walls)

#### Protecting fragile coastal ecosystems

The impact of sea level rise on coastal region is known to be serious and short term, as well as long term measures have to be taken to adapt countries' coastal zones to these conditions.

Protecting coral reefs and mangroves is a primary and urgent strategy. They acts as buffer barriers protecting coastal communities and low lying areas from storms, tides, cyclones and storm surges and have important social and cultural importance. Replanting of mangroves and protecting and revitalizing coral reefs will be a short term measure with long term beneficial impacts. Among other short term measures are, for example, replanting of appropriate and adapted plant and tree species; protecting the existing coastline through barriers and other measures; reducing overfishing, in particular of vulnerable species.

- Assessment of conditions of mangroves and coastal reefs in preparation of revitalization strategies
- Building appropriate barriers to protect coast line in the short term
- Reviewing and revising fisheries policies to reduce overfishing and to protect fish and other sea species vulnerable to climate change
- Reduce pollution of coastal zone water resources
- Public awareness campaign to educate local populations, policy makers and others at to the need for urgent action in the protection of coastal zones in light of impending sea level rises.

## THEMATIC DISCUSSION 3: KEY ADAPTATION OPTIONS IN CLIMATE RISK MANAGEMENT AND EARLY WARNING SYSTEMS

UNFCCC LDC Expert Group (LEG)

Training materials on implementation of NAPAs





UNITED NATIONS FRAMEWORK CONVENTION ON CLIMATE CHANGE

## **Background**

- Vulnerability to climate change is determined by acomplex interplay of natural and human processes.
- The extent to which climate impacts will be felt in a given place is not only a factor of exposure. It is often determined by demographic, economic and social factors.
- Climate monitoring is of pivotal importance in order to devise proper responses to these challenges.
- Adequate and timely meteorological data could provide the basis for the development of resilient sectoral policies and strategies.
- Functioning early warning systems and disaster preparedness protocols serve greatly in reducing losses from extreme climate events





## **Climate Risk Management**

- CRM is an approach to climate-sensitive decision making that involves proactive 'no regrets' strategies.
- CRM is not a new approach: rural communities have been managing climate-related risks as part of their daily lives for centuries
- Need to integrate aspects of climate risk management into regular development planning processes to avoid adverse impacts from climate shocks and climate change





UNITED NATIONS FRAMEWORK CONVENTION ON CLIMATE CHANGE

## **Early Warning Systems**

- The objective of early warning systems is to get the right information to the right people at the right time, so that appropriate decisions can be made and damages can be averted
- Key elements of functioning early warning systems include:
  - Adequate climate data collection infrastructure
  - Agreed methodologies and indicators
  - Functioning communications infrastructure
  - Agreed emergency declaration procedures
  - Pre-established response mechanisms
  - Multi-sectoral coordination at all levels





## **Challenges and Opportunities**

#### Challenges

- Large gaps in scientific knowledge and in global, regional and national observations
- Inefficient communication channels (between regional and national, or national and local levels)
- In face of variable scenarios, it is difficult to determine "noregrets" policies

#### Opportunities

- Regional collaboration helps create economies of scale (e.g. CILSS) for forecasting and warning
- NAPA implementation can help kick-start the implementation of early warning systems and integrate climate risk management in planning





### **Fact Sheet**

## **Key Adaptation Options in climate risk management and early warning systems**

#### Overview

Climate change is already having a negative impact, a reality that requires governments to invest more in developing adaptation measures to respond to the natural and economic risks associated with climate change, according to the World Meteorological Organization (WMO).

Vulnerability to climate change is determined by the complex interplay of natural and human processes. The extent to which climate impacts will be felt in a given place are often determined by land use patterns, demographic pressures and movements, governance systems, access to markets and the availability of alternative coping mechanisms, and poverty levels, to name just a few. Reducing vulnerability often means addressing these root causes as a matter of priority so as to support local resilience.

Climate monitoring is of pivotal importance in order to devise proper responses to these challenges. Weak meteorological systems in most developing countries hamper the development of realistic home-grown adaptation strategies. Yet adequate and timely meteorological data could provide the basis for the development of resilient sectoral policies and strategies, in sectors such as agriculture and water, health and tourism. Similarly, it has been found that functioning early warning systems and disaster preparedness protocols served greatly in reducing losses from extreme climate events.

#### Early Warning Systems

Better precipitation forecasts, hazard maps and early warning systems are crucial to reduce impacts and assist decision-makers in their respective sectors like food security, water management, health care and tourism. The objective of early warning systems is to get the right information to the right people at the right time, so that appropriate decisions can be made and damages can be averted.

In order to be truly effective in reducing risk and vulnerability, early warning systems must be multifaceted in the way they analyze data as well as in the responses they include.

Key elements of functioning early warning systems include:

- Adequate climate data collection infrastructure
- Agreed methodologies and indicators
- Functioning communications infrastructure

#### **Fact Sheet**

- Agreed emergency declaration procedures
- Pre-established response mechanisms
- Multi-sectoral coordination at all levels

Early warning systems may be calibrated to watch and respond to a single climate hazard, or could be combined into a more comprehensive disaster risk reduction framework. In addition, other indicators can be added into the mix so as to provide more elaborate warning, as is the case for food security-based early warning systems, which combine climate and socio-economic indicators in order to prevent famine.

#### Climate Risk Management

Climate risk management is an approach to climate-sensitive decision making that involves proactive 'no regrets' strategies aimed at maximizing positive and minimizing negative outcomes for communities and societies in climate-sensitive areas. The 'no regrets' aspect of CRM means taking climate-related decisions or action that make sense in development terms anyway, whether or not a specific climate threat actually materializes in the future. <sup>1</sup>

Climate Risk Management is by no means a new approach: rural communities have been managing climate-related risks as part of their daily lives for centuries. However, in the face of climate change, these coping strategies are likely to become insufficient, mostly because the risk and severity of climate shocks will rise, or because there will be less predictability. There is a need to integrate aspects of climate risk management and climate change into regular development planning processes, so as to ensure that climate shocks and longer-term climate changes do not adversely impact on development gains.

124

\_

<sup>&</sup>lt;sup>1</sup> International Research Institute for Climate and Society, 2007, p. 10.

## **FIELD VISIT**

UNFCCC LDC Expert Group (LEG)

Training materials on implementation of NAPAs





UNITED NATIONS FRAMEWORK CONVENTION ON CLIMATE CHANGE

## **Objectives**

- Provide a practical, on-the-ground illustration of adaptation needs and options
- Provide an opportunity to discuss adaptation with local-level stakeholders
- Illustrate challenges and opportunities in translating local aspirations into adaptation projects





### Plan

- · The field visit will take us to XXXX.
- · This site illustrates XXXX vulnerabilities.
- · We will have an opportunity to see and meet XXXX.





UNITED NATIONS FRAMEWORK CONVENTION ON CLIMATE CHANGE

## **Food for thought**

- Try to imagine how you would reflect the needs of the communities in a typical adaptation project
- Try to make the difference between needs that could be covered by "baseline" and those that would represent the additional adaptation dimension.
- · Can you think of specific aspects of vulnerability at the site?
- Are there any different solutions you would propose?





## **Training Package - Annotated Outline**

Element	Summary				
Day 1 - Setting the S	Day 1 - Setting the Stage				
Introduction	Objectives and structure of the training session.				
Setting the Scene	The LDC work programme, progress updates and the synthesis of NAPA key vulnerabilities and needs (common points, themes, projects).				
Adaptation funding and the GEF	Presentation highlighting the options for Adaptation Funding and in particular the LDCF (funding, modalities of access, project cycle)  Q&A				
	BREAK				
Round Table	This section would dedicate some time, either in plenary or in smaller groups for round table discussions related to specific issues raised by participants.				
	Participants will be asked to bring their project documents, ideas, along with any issues they would like addressed.				
	LUNCH				
Strategies for NAPA Implementation	<ul> <li>Updating and revising NAPAs</li> <li>The need for an adaptation strategy (long-term vision for NAPA)</li> <li>Key decisions: NAPA teams, implementation agencies and partnerships,</li> <li>Options for implementing NAPAs (projects vs. programmes, single Agency vs. partnerships, and implications for longer-term)</li> <li>Framing adaptation goals and objectives.</li> </ul>				
	<u>Discussion</u> on experiences in formulating (explicit or implicit) implementation strategies				
5. Practical session	Group work				
	The group will be divided in 3 or 4 groups, depending on the number of participants. Each group will be given a country case study and will be tasked with:  a) deciding on key aspects of an implementation strategy b) selecting Implementing Agency(ies) and partners				
Day 2 - Preparing fo	c) Identifying baseline activities  r Implementation				
	Review of previous day's practical session				
	ALETTETT OF PREVIOUS MAY S PRACTICAL SESSION				
Formulating	Key issues in moving from NAPAs to the implementation strategy, to the				

concrete funding	formulation of concrete funding packages
proposals	- Understanding basic requirements
	- Early decisions in project design
	- Guiding principles in identifying baseline activities and additional
	adaptation needs
Designing a PIF	Key issues involved in designing a PIF
	a) Main elements in the PIF
	b) PIF approval process and common hurdles and opportunities
	c) Collaboration with Agencies during PIF design
	d) Differences in PIF design according to selected implementation strategy
	d) Differences in the design according to selected implementation strategy
	BREAK
Round Table	Presentation by one country on their experience in designing the PIF. This
Roulla Table	presentation could cover elements explored during Days 1 and 2 related to the
	design of implementation strategies, project choices, agency selection, as well as
	the technical aspects related to the development of the PIF.
	To be followed by onen eychange on eyneriences in DIE design
	To be followed by <u>open exchange</u> on experiences in PIF design.
m)	<u>LUNCH</u>
Thematic discussion	Theme: key adaptation options in the agriculture and rural development sectors
1	DDDAY
	BREAK
Practical session	Group work
	The group will once again be divided into smaller groups with the task of moving
	from the implementation strategy to the packaging of adaptation development
	goals into the main elements of a PIF (concept framework and activities).
	• .
Day 3 - Designing Pr	ojects
	Review of the previous days' working session and questions.
	Review of the previous days working session and questions.
Thematic discussion	Theme: Key adaptation options in coastal areas
2	Theme. Rey adaptation options in coastar areas
The Preparatory	The project preparation phase: key issues encountered during the preparatory
Phase	phase, including:
1 11430	- Defining needs for preparatory phase (differences according to selected
	implementation strategy)
	- PPG management, including coordination, project development team
	management
	management
	BREAK
Round Table	Presentation by a country highlighting their experience during the PPG phase,
Nouna Labic	followed by exchange and discussion
	Tonowed by exchange and discussion
Marrianatarradatha	W. to a Could to deal to the CPP and a large of miles and
Moving towards the final project	Key issues faced during development of the GEF project document. This would include

document	<ul> <li>key features of various agencies requirements for project documents</li> <li>differences in project design according to the implementation strategy.</li> <li>Common expectations in project design</li> <li>Opportunities and potential hurdles</li> <li>Co-financing for NAPA LDCF projects</li> </ul> LUNCH	
Practical session	This working session would be continued from Day 2, but would add the development of the Results and Resources Framework.	
Day 4 – Broadening t	the Scope	
Thematic discussion 3	Theme: Key adaptation options – Climate risk management and early warning systems	
Broadening the Scope	Discussion on ongoing efforts to scale up adaptation efforts, as well as the means and mechanisms for linking NAPAs to national planning processes. This would include an overview of potential synergies between adaptation activities and other MEAs, regional synergies and potential for collaboration, as well as other elements of the LDC work progamme.	
	BREAK	
Country Team Work – Round Tables	During this working session, country teams will have an opportunity to work together to develop their implementation strategy for the NAPA, and determine their next steps.	
	LUNCH	
Closing and Way Forward	This session would consist in an overall summary of the topics covered during the 5 days, summarize lessons learned, and discuss a path forward.  A short questionnaire for evaluation of the training session will be distributed.	
Field trip to be decid		

## **Praticipants Background Form**

Name:	Country:
A.	National Adaptation Programme of Action (NAPA):
1.	Preparation:
2.	Implementation:
B.	Other climate change activities:
	National communications:
2.	National capacity self assessment:
3.	Technology needs assesment:
C.	Key national programmes:
1.	PRSP / EPRS:
2.	Others:

## **Pre-Workshop Questionnaire**

Kindly answer the following questions so that we may adapt the workshop to your concerns

Name:	
1. Plea	se provide a summary of your country's NAPA, as follows:
a.	Expected climate change impacts
b.	Vulnerable sectors
c.	Priority Adaptation options (3)
d.	Number of priority projects and total required resources for implementation
	w is the NAPA anchored in your country's development planning? Please e links to key development frameworks.

sumn	Is your NAPA currently under implementation? If yes, please provide a short nary of the project(s) being implemented:
imple	Did you, or are you experiencing challenges in moving your NAPA towards ementation? If so, please explain:

## LDC Workshop on National Adaptation Programmes of Actions

## **Evaluation Questionnaire**

Kindly fill in this questionnaire at any time during or after the close of the workshop.

initially in the questionnane actury time as	aring or areer the c	iose or the wo	morrop.	
1. How satisfied were you with:				
	Very	Somewhat	Somewhat	Very
	satisfied	satisfied	dissatisfied	Dissatisfied
- The materials and documentation				
- The contents of the workshop				
- The format of the workshop				
- The facilitation	Ē			
			YES	NO
Do you feel you are now better equipped to	implement your N	APA?		
Comments:				
2. What did you find most useful about the v	workshop?			
,	•			
3. What did you find least useful?				
2. The dia journal least ascial.				

## LDC Workshop on National Adaptation Programmes of Actions

## **Evaluation Questionnaire**

4. Did the workshop provide an opportunity for you to share your concerns and experiences about NAPA implementation?
5. What, if any, new understandings, skills or insights will you leave with?
6. What, if any, follow up actions would you suggest, by the LEG or others?

Thank you

### **Additional Materials**

### **Sample Terms of Reference for Consultants**

#### Terms of Reference

#### 1. Provide project background and need for consultancy, for example:

The project will build institutional capacity for monitoring, predicting and planning for adaptation to climate change throughout the country. This will be done by increasing the capacity for early warnings, response systems and national planning.

A number of intermediary steps are needed before completing the full project documentation. Resources are needed to complete the collection and compilation of appropriate project baseline data from existing documentation, as well as the development of logframes, timelines and targets, and a monitoring and evaluation plan for adaptation activities. In addition, during the development of the project concept, a limited number of knowledge gaps were identified. Studies of a technical nature are needed in order to determine the best technical options or best available technologies applicable to achieve the desired outcomes. A short Project Preparation Phase (PPP) is therefore needed to fill these information gaps and to compile information into a consolidated project document. The proposed preparation activities will cover four components: scientific and technical assessments, participatory needs assessments, financial planning and the development of the project document and set up. The end-product of this Project Preparation Phase (PPG) will be a (name Agency, e.g UNEP) Project Document.

The end-product of this preparatory phase will be a UNEP Project Document using prescribed templates. The document will be reviewed against the UNEP and GEF review criteria to be considered satisfactory prior to completion of the PPG. The PPG will be guided by the *Goal*, *Objective*, and *Outcomes* of the approved PIF.

The services of an **International Consultant** (IC) are needed to assist in the coordination of preparatory activities and compilation of information towards completion of the full project document for submission to the GEF. The IC will work closely with the national consultants, whose role is to lead the in-country work of developing national ownership of the project. He/she will work on direct supervision of the project focal point and UNEP Task Manager.

#### 2. Indicate specific tasks and expected outputs or services, for example:

Tasks that the IC will be responsible for include:

- 1. Provision of advice and technical inputs to the project team on key outputs of the project preparatory phase, which would feed into the preparation of the comprehensive project proposal.
- 2. Provision of quality control of the outputs of the project preparatory phase to the standard required by UNEP.
- 3. Contribution to the preparation of national workshops, including the inception workshop, and other activities in the project preparatory phase, in line with the project document requirements of the Global Environment Facility (GEF).
- 4. Preparation of a comprehensive project proposal which should comprise:

- a. Clear description of baseline activities and related sources of financing;
- b. Explicit specification of all adaptation activities to be financed under the LDCF and their adaptation rationale (why and how are they supposed to reduce vulnerability and/or increase adaptive capacity beyond what is already being done including justification in terms of economic benefits, cost effectiveness);
- c. Clear description of the geographic focus of the project activities;
- d. Clear description of the expected roles and responsibilities among different stakeholders (national sub-national and regional authorities, different ministries and institutions, and UNEP, considering the comparative advantages).
- e. Clear description of the project management and implementation structure
- f. Definition of goal, objective, outcomes, outputs and related indicators;
- g. Logframe and description of a Monitoring and Evaluation (M&E) system including impact indicators and a costed M&E Plan. These indicators, which will tend to focus on capacity, institutional strengthening and policy formulation and specifically address adaptation relevant impacts;
- h. Total budget and work plan:
- i. Stakeholder Involvement Plan during the design, validation, implementation, and M&E Components.
- j. Endorsement letters from the government and letters confirming co-financing commitments
- 5. Completion of an inception report and the report of the project preparatory phase.
- 6. Work with local climate consultants and user groups to develop the proposal for improved climate information services for development planners.
- 7. Any remedial work required by UNEP based on internal and GEF reviews of the project document.
- 8. Synthesis of the lessons learned following completion of the preparatory phase.

The Consultant will work in close collaboration with the National Consultant (NC) who will lead the in-country work for the PPG phase as well as other consultants to be hired. He/She will work under the direct supervision of (name supervision) focal point for the project and UNEP.

#### 3. State required qualifications, for example:

#### Qualifications

Candidates must demonstrate the following qualifications and experiences

- *Education, e.g.*: Masters degree in environment, economics, development, or a closely related field
- Knowledge, e.g.: Technical knowledge of the implications of climate change on development, finance, environment and other relevant fields is critical.
- Experience, e.g.: A minimum of X years relevant work experience.
- Demonstrated solid knowledge of climate change adaptation or development.
- Demonstrated experience in project development, implementation or management. Experience in GEF project formulation as well as in UNEP project implementation requirement is highly desirable.
- Experience in the policy development process associated with environment and sustainable development an asset.
- Language, e.g: Experience in working and collaborating with governments an asset.
- Excellent knowledge of English including writing and communication skills.

### **Additional Materials**

The following was developed by the United Nations Development Programme (UNDP) and can be used to create a Monitoring and Evaluation Framework

#### **Project Level Monitoring Examples for Climate Change Adaptation projects**

In Tables 4-9, hypothetical project outcomes are associated with standard indicators representing coverage, impact, sustainability and replicability. Indicators that should be applied across all outcomes to address perceived improvements in adaptive capacity and/or reduced vulnerability and lessons learned are listed in the final row for 'all outcomes', along with supplemental outcome indicators that should be employed as appropriate.

#### **Example Project Level Outcomes and Indicators for TA1**

#### TA 1. Agriculture/Food Security

Project Objective: Vulnerability of farmers and pastoralists to increased drought and rainfall variability reduced

Outcomes	comes Indicators	
Information from mid-term climate projections integrated	1.1 Number of agriculture-related policies, programmes and plans incorporating climate projections into their design (I.i from standard indicators table)	Coverage
into agriculture-related policies and climate forecasts integrated into agriculture-related planning on appropriate	1.2 Percent change in policymakers' use of climate information in agriculture and fisheries policies and plans, assessed via survey (II.i)	Impact
time scales	1.3 Narrative stakeholder description of the role of integrating climate projections into agriculture policies and plans in reducing vulnerability to drought and rainfall variability, assessed via qualitative survey (II.v)	Impact
2. Local level capacity enhanced through strengthened	Number of farmers and pastoralists engaged in capacity development activities for drought and rainfall variability management (I.ii)	Coverage
agriculture extension services for managing drought and rainfall variability <sup>1</sup> , including the introduction or expansion	2.2 Percent change in stakeholders' capacities to make agriculture/pastoralism decisions based on climate information, assessed via survey (II.ii)	Impact
of agricultural and pastoralism practices suited to anticipated climatic conditions	2.3 Percent change in farmer and pastoralist use of climate-resilient processes, practices or methods for managing climate change risks, assessed via survey (II.i)	Impact

<sup>&</sup>lt;sup>1</sup> Agriculture extension is suggested, but other forms of outreach and technical assistance to farmers/pastoralists may be more appropriate depending on the local context.

### TA 1. Agriculture/Food Security

Project Objective: Vulnerability of farmers and pastoralists to increased drought and rainfall variability reduced

Outcomes	Indicators	Indicator Type
	3.1 Number of agriculture-related investment design and decisionmaking processes incorporating climate change risks (l.iv)	Coverage
3. Climate risks integrated into design and decisionmaking for agriculture-related investments <sup>2</sup>	<ul> <li>3.2 Percent change in stakeholders' use of climate risk assessment methods for design and/or decisionmaking on agriculture-related investments, assessed via survey (II.ii)</li> <li>3.3 Availability of skills and tools necessary to continue climate change risk assessments after conclusion of project, assessed via survey (III.ii)</li> </ul>	Sustainability
	4.1 Percent change in vulnerability of food security to rainfall variability and/or drought, via perception-based stakeholder survey such as VRA <sup>3</sup> (II.iv)	Impact
	4.2 Availability of skills and resources necessary for farmers and/or pastoralists to sustain climate risk management practices beyond the end of the project's lifetime (III.ii)	Sustainability
	4.3 Number of 'lessons learned' captured about reducing vulnerability of food security to drought and rainfall variability (IV.i)	Replicability
All outcomes: 1 - 3	4.4 Number of 'lessons learned' disseminated through the Adaptation Learning Mechanism (ALM) platform and regional knowledge sharing efforts (IV.ii)	Replicability
	4.5 Food security deficits during periods characterised by climate extremes (e.g. drought or false start to wet season/extreme rainfall conditions), compared with deficits in previous years characterised by similar extremes (II.vi) OR	Impact (development
	4.6 Food production or food security among project stakeholders (depending on data availability: predictability, ability to purchase food, or yields) <sup>5</sup> (II.vi)	outcome)

\_

<sup>&</sup>lt;sup>2</sup> This should be specified based on the project context, e.g., water supply, storage, distribution and irrigation investments or seed or grain storage facilities, farm technologies, etc.

<sup>&</sup>lt;sup>3</sup> Vulnerability Reduction Assessment (VRA) is a type of qualitative survey in which vulnerability factors are determined through stakeholder consultations, and stakeholders rate their vulnerability on a scale of 1-10 at the beginning, periodically throughout the project or programme, and at the end. Food security in relation to drought may vary from household to household, but the VRA approach allows the comparison of perceived changes despite this variability in terms or unit or % change in vulnerability scores.

<sup>&</sup>lt;sup>4</sup> Indicator can be tailored to the project emphasis, for example on technical know-how, new institutional arrangements, availability of supporting resources, etc.

<sup>&</sup>lt;sup>5</sup> Two options are listed, depending on whether or not climate variability during the monitoring timeframe



allows indicator 4.5 to be measured. If climate extremes are not encountered, annual data should be tracked and compared to historic averages.

### **Example Project Level Outcomes and Indicators for TA2**

#### TA 2. Water Resources and Quality

**Project Objective:** Enhanced capacity to plan for and respond to future reductions in renewable water supplies in a region where water stress is increasing (an area-based adaptation project/programme)

Outcomes	Indicators	Туре
	1.1 Number of policies, plans, and programmes introduced or adjusted to improve water supply and demand management based on the incorporation of projected climate change risks and climate information (I.i)	Coverage
Water demand and supply management improved through climate-resilient policies and plans	1.2 Percent change in policymakers' and planners' use of processes or methods to develop supply and demand management policies and plans that integrate climate change projections of water resources impacts (II.i)	Impact
	<ol> <li>Stakeholder perceptions of sustainability of climate-resilient policy and planning processes, assessed via survey (III.iii)</li> </ol>	Sustainability
	1.4 Percent change in use of information management systems for monitoring climatic variables for climate-resilient water resources planning (II.iii)	Impact
2. Institutional capacity strengthened to integrate climate change information into water resources management, including strengthened channels for cross-	2.1 Number of stakeholders (e.g. national bodies, state and local institutions, and community organizations) engaged in capacity development activities for adaptation and water resources management (I.i)	Coverage
sectoral/ministerial communication and management, e.g. with public health and disaster management bodies	2.2 Percent change in stakeholders' capacities to capture, communicate, analyse, interpret, disseminate and apply climate change information in water sector management (II.ii)	Impact
4. Local level capacity enhanced to cope with climate change	3.1 Number of stakeholders (e.g. communities, households, community-based organizations) engaged in capacity development activities for climate change risk management in water resources	Coverage
mpacts on water resources (e.g. adopting better-adapted water management practices)	3.2 Percent change in stakeholders' use of adaptation practices for managing local water resources, assessed by survey	Coverage
	3.3 Number of project beneficiaries involved in capacity development for implementation of specific adaptation measures or decision-support tools	Impact
All outcomes: 1 – 3	4.1 Percent change in capacity to adapt to climate-related water stress, via perception-based stakeholder survey such as VRA (II.iv)	Impact
	4.2 Narrative stakeholder description of the role of integrating climate change risk assessment and adaptation into water resources management in reducing vulnerability to water stress, assessed via qualitative survey (II.v)	Impact
	4.3 Availability of skills and resources necessary for institutions and local stakeholders to sustain climate-resilient water resources management beyond the project or programme's lifetime (III.ii)	Sustainability

#### TA 2. Water Resources and Quality

**Project Objective:** Enhanced capacity to plan for and respond to future reductions in renewable water supplies in a region where water stress is increasing (an area-based adaptation project/programme)

Outcomes	Indicators	Туре
	4.4 Number of 'lessons learned' codified about managing water resources to cope with increasing climate-related stress and scarcity (IV.i)	Replicability
	4.5 Number of 'lessons learned' disseminated through the Adaptation Learning Mechanism (ALM) platform and regional knowledge sharing efforts (IV.ii)	Replicability
	4.6 Change in renewable water resources per capita (II.vi)	Impact (development outcome)

-

 $<sup>^{6}</sup>$  Other quantitative development outcome indicators should be considered.

### **Example Project Level Outcomes and Indicators for TA3**

#### TA 3. Public Health

**Project Objective:** Enhanced capacity of health sector to anticipate and respond to changes in distribution of endemic and epidemic climate-sensitive diseases in areas at risk from expansion of climate-related diseases.

Outcomes	Indicators	Туре
Disease eradication and prevention measures implemented in emerging and epidemic risk areas at appropriate scales (institutional or household, national or local)	Number of stakeholder groups involved in implementing disease eradication and prevention measures (I.ii)     1.1 Population covered by disease eradication and prevention measures (I.v)	Coverage
	1.2 Percent change among public health institutions and/or community groups' behaviours utilizing processes, practices, or methods for managing climate change risks through the design and implementation of public health measures, assessed via survey or other evidence (II.i)	Impact
	1.3 Number of stakeholders involved in capacity development activities in the application of specific adaptation decision-support tools/methods for disease prevention/eradication measures (III.i)	Sustainability
2. Climate information integrated into public health monitoring systems in areas prone to geographical expansion of disease ranges or changes in disease incidence (including the integration of information across sectors)	<ul> <li>2.1 Number of stakeholders (health agencies, related bodies) engaged in the design and implementation of integrated climate and public health monitoring systems (l.ii)</li> <li>2.1 Number of stakeholders served (or area covered) by expanded, integrated public health information management systems (l.iii)</li> </ul>	Coverage
	2.2 Percent change in stakeholders' capacities to communicate climate change risks and disseminate public health information to public health bodies based on climate information, assessed by vulnerability qualitative survey (II.ii)	Impact
3. Capacity enhanced to address climate-related health risks	3.1 Number of development policies, programmes or investment decisions that incorporate climate change risks and public health vulnerability to climate-sensitive diseases (I.i)	Coverage
in development policies and programmes (e.g. sanitation, land-use, etc.) through integrated scenario planning and	3.2 Percent change in stakeholders' capacities to analyse policy decisions using climate change scenarios, assessed via qualitative survey (II.ii)	Impact
policy assessment	3.3 Percent change in use of climate change scenarios for planning and policy assessment, assessed via qualitative survey or other evidence (II.ii)	Impact
All Outcomes: 1 - 3	4.1 Narrative description of the role of project interventions in improving capacity to adapt to a recurrence of primary climate change-related threats to public health, assessed via qualitative survey (II.v)	Impact
	4.2 Percent change in stakeholder perceptions of capacity to adapt to a recurrence of health-related climate change risks (II.iv)	Sustainability

#### TA 3. Public Health

**Project Objective:** Enhanced capacity of health sector to anticipate and respond to changes in distribution of endemic and epidemic climate-sensitive diseases in areas at risk from expansion of climate-related diseases.

Outcomes	Indicators	Туре
	4.3 Number of lessons learned relevant to adaptation and public health codified (IV.i)	Replicability
	4.4 Number of 'lessons learned' disseminated through the Adaptation Learning Mechanism (ALM) platform or with other regional stakeholder groups beyond the project (IV.ii)	Replicability
	Infection rates as related to climate-sensitive diseases, as percentage of population infected per year (III.vi)	Impact (development outcome)
	4.6 Extent of diseases in epidemic areas during periods when climatic conditions favour epidemics, compared with previous such episodes (III.vi)	Impact (development outcome)

### **Example Project Level Outcomes and Indicators for TA4**

#### TA 4. Disaster Risk Management

**Project Objective:** Enhanced resilience of settlements and landscapes to increases in the frequency of climatic extremes (focusing on increasingly frequent extreme rainfall events and their impacts through climate-resilient planning and land management).

Outcomes	Indicators	Туре
Disaster prevention and response improved through	1.1 Number of DRM plans, policies, and programmes incorporating climate change risks and vulnerability (I.	Coverage
updated and expanded DRM policies and plans that incorporate climate change risks and incentivize lower-risk	1.2 Percent change in stakeholders' capacities to interpret climate change information for DRM planning purposes, assessed by QBS	Impact
development	Percent change in the use of climate change scenarios and/or relevant projections (e.g. streamflow, extreme precipitation events, etc.) in DRM processes	Impact
2. Information management including early warning systems	2.1 Number of stakeholders served by new or expanded climate information management systems (e.g. early warning systems)	Coverage
for floods and landslides strengthened to incorporate climate information and communicate risks effectively for disaster prevention	2.3 Percent change in stakeholders' capacities to communicate climate change risks, disseminate information, or make DRM decisions based on timely information, as assessed by QBS	Coverage
	2.2 Percent change in use of/performance of information management systems	Impact
	3.1 Number of stakeholders involved in implementing climate-related disaster risk reduction measures.	Coverage
3. Capacity developed at the local level to implement climate- related disaster prevention measures, such as improved settlement construction, livelihoods protection, and/or land and water management practices	3.2 Number or risk-reducing practices/measures implemented to support adaptation of settlements, livelihoods and/or resource management	Coverage
	3.3 Percent change in stakeholders' use of adjusted practices or methods for managing climate change risks (such as construction, livelihoods protection, or land/water management practices), assessed via QBS or other evidence	Impact
	3.3 Perceived change in disaster response capacity, assessed by disaster planners (QBS)	Impact
4. All Outcomes: 1 - 3	4.1 Percent change in stakeholder perceptions of capacity to adapt to a recurrence of disaster-related climate change risks	Impact
	4.2 Narrative description of the role of project interventions in improving capacity to adapt to a recurrence of primate climate change-related disasters.	Impact

### TA 4. Disaster Risk Management

**Project Objective:** Enhanced resilience of settlements and landscapes to increases in the frequency of climatic extremes (focusing on increasingly frequent extreme rainfall events and their impacts through climate-resilient planning and land management).

Outcomes	Indicators	Туре
	4.3 Perceived ability to sustain interventions implemented by the project beyond the end of the project's lifetime, based on knowledge acquired and availability of skills and resources. (III.iii)	Sustainability
	4.4 Number of 'lessons learned' codified about reducing climate change risks through DRM	Replicability
	4.5 Number of 'lessons learned' disseminated through the Adaptation Learning Mechanism (ALM) platform and regional networks.	Replicability
	4.6 Incidence of complex disasters (e.g. flooding, landslides) associated with climatic extremes (e.g. heavy rainfall) compared with recent historical experience of baseline projections.	Impact (development outcome)
	4.7 Losses resulting from disasters (e.g. mortality, injury, property or infrastructure lost or damaged) compared with recent historical experience or projected baseline.	Impact (development outcome)

**Example Project Level Outcomes and Indicators for TA5** 

TA 5. Coastal Zone Development				

**Project Objective:** Reduced vulnerability of coastal systems through policy integration, capacity development of communities, and integrating climate change risk management practices into investment decisions.

Outcomes	Indicators	Туре
	1.1 Number of policies and plans relating to coastal development adjusted to incorporate climate change issues (I.i)	Coverage
1. Climate-related risks (e.g. SLR, coastal erosion, storm surge) systematically integrated into coastal development zoning policies and procedures	1.2 Narrative description of the role of integrating climate change information into zoning policies in reducing vulnerability to storm surge, assessed via survey (ii.v)	Impact
	1.3 Number of professionals involved in capacity development for the use of climate change information in policy processes (III.i)	Sustainability
	2.1 Number of communities served by the EWS (I.iii)	Coverage
2. Capacity enhanced among coastal communities to reduce losses from storm surge through the deployment of an EWS	2.2 Number of stakeholders engaged in capacity development activities to reduce vulnerability to coastal risks (I.v)	Sustainability
	2.3 Percent change in stakeholders' capacities to respond to EWS (II.iii)	Impact
	3.1 Number of insurance and investment decisions incorporating climate change risks (I.iv)	Coverage
3. Climate-related risks incorporated into decisionmaking for insurance and investments	3.2 Percent change in behavior of insurance and investment bodies to utilize climate risk criteria in due diligence procedures (II.i)	Impact
	3.3 Percent change in stakeholder perceptions of vulnerability of investment or insurance portfolios to climate change, assessed via survey (II.iv)	Impact
All Outcomes: 1 – 3	4.1 Perceived ability to sustain interventions implemented by the project beyond the end of the project's lifetime, based on knowledge acquired and availability of essential resources (III.iii)	Sustainability
	4.2 Number of 'lessons learned' codified about managing climate change risks through coastal management as a result of the project (IV.i)	Replicability
	4.3 Number of 'lessons learned' disseminated through the Adaptation Learning Mechanism (ALM) platform and other regional networks (IV.ii)	Replicability

TA 5. Coastal Zone Development		
<b>Project Objective:</b> Reduced vulnerability of coastal systems through policy integration, capacity development of communities, and integrating change risk management practices into investment decisions.		
Outcomes	Indicators	Туре
	4.4 Losses resulting from coastal disasters (human welfare (mortality, injury), economic (losses or infrastructure damage), or environmental (shoreline erosion)) compared with recent historical experience or projected baseline (II.vi)	Impact (development outcome)

**Example Project Level Outcomes and Indicators for TA6** 

#### **TA 6. Natural Resources Management**

**Project Objective:** Natural resource management and livelihood development programmes incorporate climate change information to increase the capacity of resource-dependent communities to adapt to climate change.

Outcomes	Indicators	Туре
Environmental management programme revised on the basis of scenario planning to reduce pressure on natural resources at risk from climate change, and to promote resilience of productive ecosystems to climate change	1.1 Number of planners and policymakers involved in capacity development activities related to interpreting climate change information in natural resource management (I.ii)	Coverage
	1.2 Policy options developed to reduce anthropogenic pressures on natural resources and ecosystems (I.i)	Coverage
go	1.3 Percent change in stakeholders' capacities to make resource management decisions based on climate information (II.ii)	Impact
	2.1 Number of households engaged in alternative income generating activities (l.ii)	Coverage
2. Improved access to alternative income generating activities among resource dependent communities	2.2 Stakeholder perceptions of the sustainability of alternative climate-resilient income generating activities (III.iii)	Sustainability
	2.4 Percent change in natural resource dependent population with access to alternative or supplementary livelihood options, assessed via survey (II.ii)	Impact
	3.1 Percent of population in relevant areas engaged in sustainable community management activities (I.v)	Coverage
3. Capacity enhanced to implement sustainable natural resources management	3.2 Number of measures deployed as part of sustainable resource management activities (I.v)	Coverage
	3.4 Percent change in stakeholders behaviours to manage local resources sustainably (II.i)	Impact
All Outcomes: 1 – 3	4.1 Perceived ability to sustain interventions implemented by the project beyond the end of the project's lifetime, based on knowledge acquired and availability of essential resources (III.ii)	Sustainability
	4.2 Number of 'lessons learned' about natural resource management in the context of climate change as a result of the project (IV.i)	Replicability
	4.3 Number of 'lessons learned' disseminated through the Adaptation Learning Mechanism (ALM) project (IV.ii)	Replicability
	4.4 Decline in natural resources (area, density, quality) relative to projected baseline (II.vi)	Supplemental (impact)

## **Additional Materials**

### **Sample Results Framework\***

Narrative summary	Performance indicators	Means of verification	Assumptions and risks
Goal: Contribute to poverty reduction, increased incomes, enhanced food security and improved living conditions of the target populations	- Index of households' goods - Nutritional situation of children under 5 yeas	- Baseline studies and surveys - PRSP studies and surveys - Project completion report - Final evaluation report	<ul> <li>Stable socio-political and economic context</li> <li>Complementarity with other national and sectoral programmes and projects</li> <li>Coherent policies for financing rural populations</li> </ul>
Components and output	is	-	
Improve the enabling rural microfinance environment	ANEMCAM has designed a handbook on good behaviour and deontology for MFIs     -ANEMCAM participates in the approval and exclusion of MFIs     Number of legislative, accounting, fiscal and regulatory texts issued on rural microfinance and published on the MINFI website     Number of meetings and activities to disseminate the above-mentioned texts to MFIs     The National Microfinance Committee has issued an action plan for the development of rural microfinance	ANEMCAM activity report and minutes of meetings     Monitoring reports of MINADER and MINFI     Activity reports of MINFI     ANEMCAM activity report, as well as midterm review and completion reports     Activity report of National Microfinance Committee, as well as midterm review and completion reports	The capacity of ANEMCAM is strengthened Members of ANEMCAM pay their dues The National Microfinance Committee holds regularly its meetings financed by Government and it plays its role MINFI receives needed resources to finance its activities
2. Improve access of the target groups to financial services adapted their needs in a sustainable and cost-effective manner	Number of MFIs operating in rural areas has increased     Number of MFIs strengthened with equipment and training     The volumes of savings and credits have increased (disaggregated by gender)     Number of types of credit and saving proposed to target groups.     Number of members and borrowers of existing and new MFIs has increased (disaggregated by gender)     Increase in the repayment rate of loans     Increase in the volume of refinancing from commercial banks	Activity report of ANEMCAM and project M&E     Project supervision, midterm review and M&E reports     Activity reports of MFIs strengthened and database of MFIs     Activity reports of MFIs strengthened and project M&E report     Activity reports of MFIs strengthened and project M&E     Activity reports of MFIs strengthened and project M&E     Activity reports of MFIs strengthened and project M&E     Activity reports of MFIs, commercial banks and project M&E	Membership conditions and financial products are adapted to the needs of the target groups     MFIs adapt to the needs of the target groups     Service providers exist and their service is of good quality     Good cooperation between MINADER and MINFI     Staff of PMU is selected on the basis of established criteria

<sup>\*</sup> from IFAD project document