

### **UNEP 'emissions gap' report**



"To implement individually or jointly the quantified economy-wide emissions targets for 2020"

"To hold the increase in global average temperature below 2°C above pre-industrial levels"



COP15

COPENHAGEN










COP19/CMP9 UNITED NATIONS CLIMATE CHANGE CONFERENCE WARSAW 2013





LIMA COP 20 CMP 10 UN CLIMATE CHANGE CONFERENCE 2014

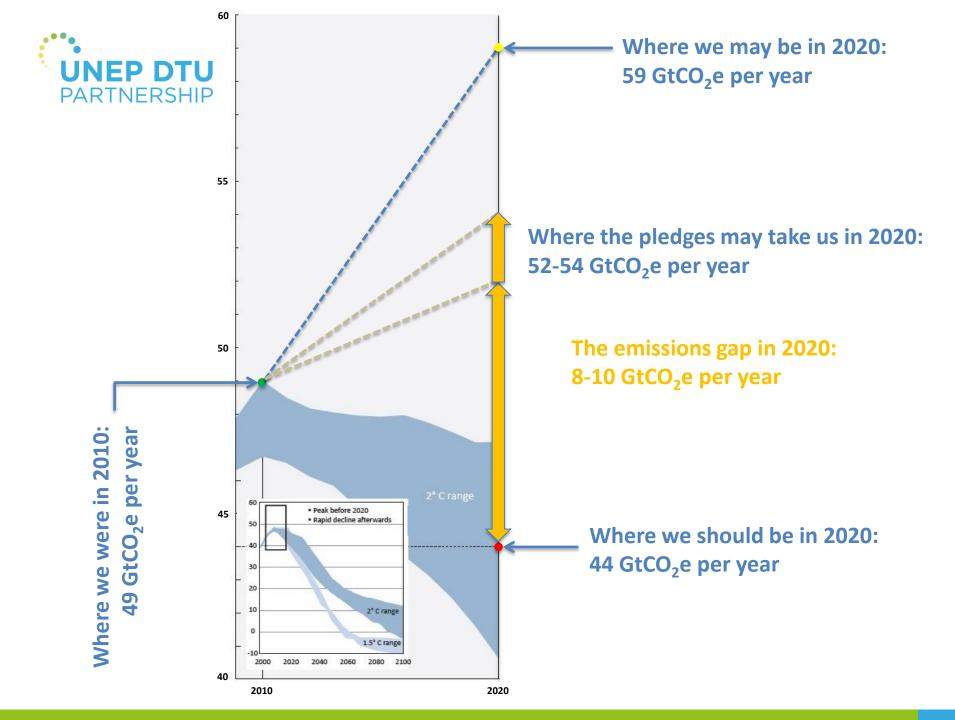












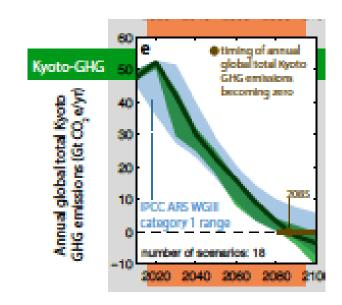
## New scenarios

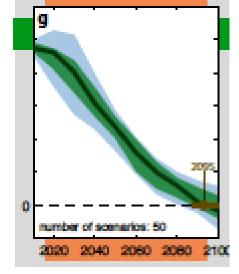
#### **Concerted action from 2010**

• Can be done without negative emissions

#### **Concerted action from 2020**

- Higher cost
- Negative emissions needed
- Higher risks

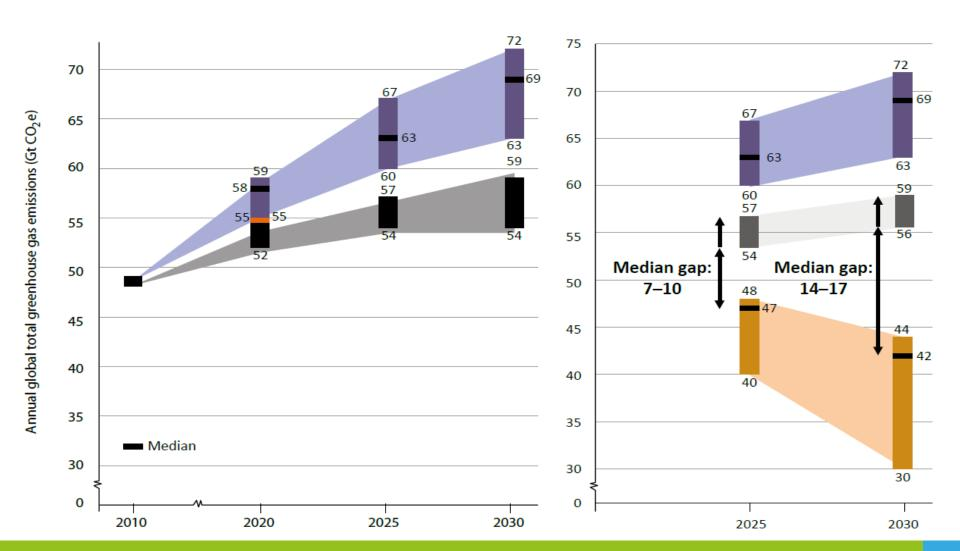






# The emission gaps in 2025 and 2030

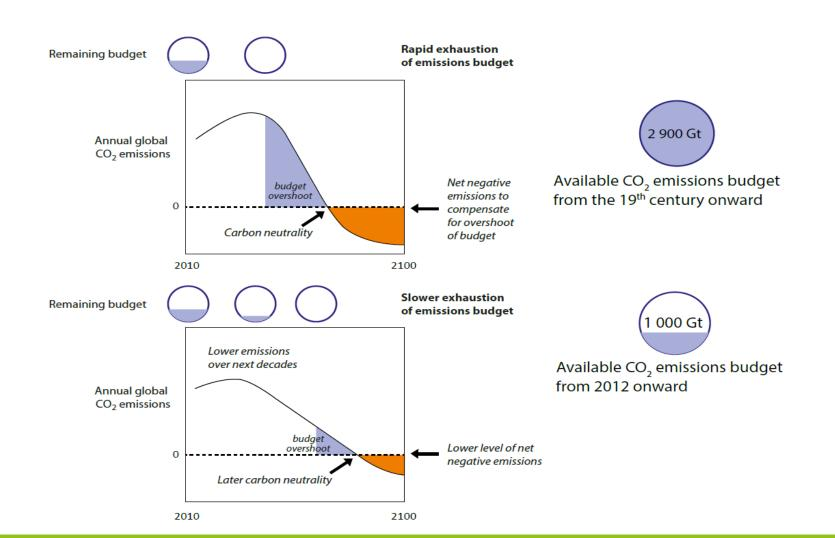






# The remaining carbon budget

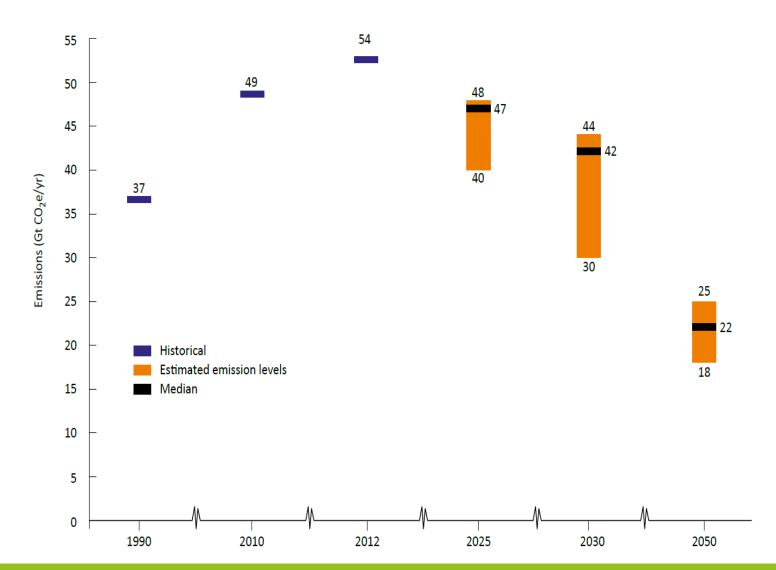




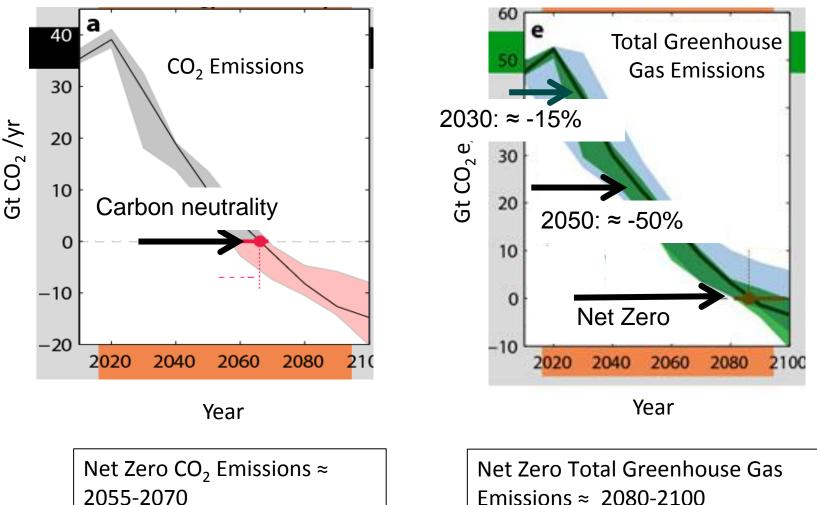


## Pathways for staying within 2°C





### How to spend the emissions budget for 2°C? **Global emission milestones**



Emissions  $\approx 2080-2100$ 

#### Table 4.1: Overview of emissions reduction potential, co-benefits, barriers, and coverage by national actions and international cooperative initiatives

Selected thematic areas	Approximate emission		Level of co- benefits *	Level of barriers *	Level of coverage by:	
	reductio potentia (Gt CO <sub>2</sub> e	ins il	Denents		National pledges and policies <sup>b</sup> (per cent)	International cooperative Initiatives <sup>c</sup> (high/medium/ low)
Energy supply – renewable energy, including increased energy access	5	•	High	Medium	50	High
Energy supply – fuel switch, combined heat-and-power, nuclear, carbon capture and storage	3	•	Low	High	10	Low
Energy supply: energy industry	2	**	Medium	Low	10	Low
Manufacturing industry – energy efficiency	3	+	High	High	30	Medium
Manufacturing industry – renewable energy			Medium	Medium	30	Medium
Manufacturing industry – process emissions	1.5	**	Medium	Low	10	Low
Buildings – energy efficient heating and cooling	2	-	High	High	50	High
Buildings – renewable energy heating			High	Medium	30	Medium
Buildings – appliances and lighting			High	Medium	50	High
Transport – energy efficiency, incl. electrification	3	•	High	Medium	20	High
Transport – renewable energy			Medium	Medium	50	Medium
Transport – demand reduction and modal shift			High	Medium	10	Medium
Sustainable waste management	2	•	Low	Low	30	Medium
Sustainable and efficient agriculture	3	•	Medium	Medium	10	High
Sustainable forestry	4		Medium	Medium	30	High

"Manufacturing industry" includes also carbon capture and storage and fuel and feedstock switching (IEA, 2014a).

\*\* Non-energy emissions are not covered by the Energy Technology Perspectives 2014 (IEA, 2014a). Therefore we used the IPCC RCP scenarios to derive the order of magnitude of the potential. We used the difference between a reference scenario (RCP 8.5) and a 2 °C compatible scenario (RCP 2.6) as a measure of potential. The analysis in the IPCC AR5 on the full IPCC scenario dataset does not include the sectoral split that was chosen in this report.

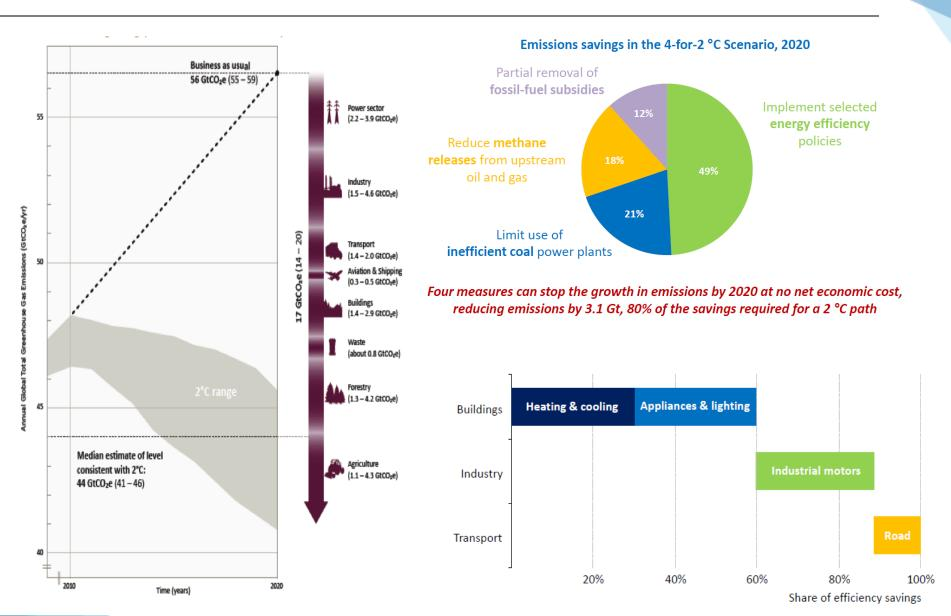
\*\*\* Estimates of mitigation potential from forestry are very diverse. For a simple estimate of potential we assumed that total current net emissions from forests (as in RCP 2.6) can be reduced to zero by 2030. The resulting emissions reduction potential estimate is in line with the range from the full IPCC scenario analysis of about 1 to 8 Gt CO<sub>2</sub> (Figure 6.35).

Summary rating based on IPCC AR5, WGIII Table 6.7.

Coverage adapted from Braun et al., 2014. Includes the 38 largest emitters, rounded to 10 per cent (100 per cent represent coverage of all sub-areas in one thematic area – for example, fuel economy standards in passenger and freight transport).

Number of initiatives: counted from 197 initiatives included in: www.climateinitiativesdatabase.org.

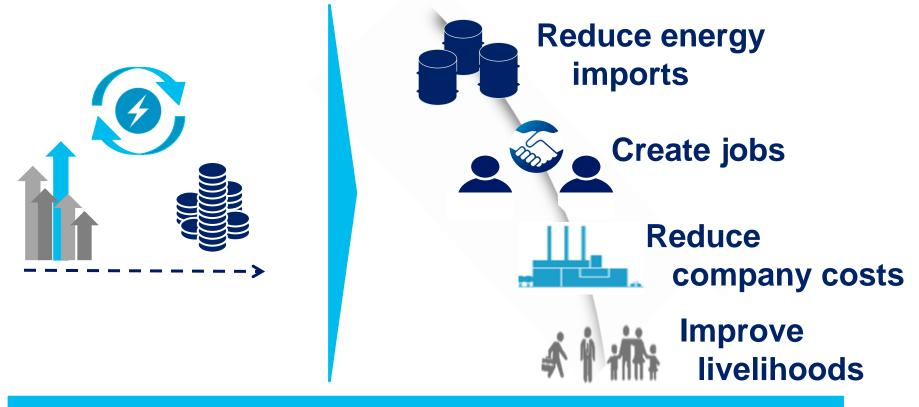
### **Energy Efficiency – the short term option**



Adoption of Energy Efficiency technologies drives development



**Investments in Energy Efficiency...** 



Investment in Energy Efficiency drives growth and development while enhancing energy security



### **Thank You!**

John M. Christensen UNEP UN City, Copenhagen, Denmark www.unepdtu.org www.energyefficiencycentre.org